elevation lettings | est. 1992

9 Whittle Court, Knowlhill, Milton Keynes, MK5 8FT Tel: 01908 231 551 mail@elevationestateagents.com



27 Tobago Drive, Newton Leys, Milton Keynes, Buckinghamshire, MK3 5FT


£1,595 pcm Not Applicable

- No Application Fee Save £350
- · Stunning detached family home
- Superb corner location
- Four Double Bedrooms
- High specification kitchen with granite surfaces
- · Sitting room and separate dual aspect dining room
- Refitted en suite to master bedroom
- Landscaped rear gardens
- Fully furnished
- Double width carport
- FPC Rating C










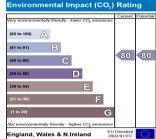




Disclaimer

Whilst we have endeavoured to prepare our sales particulars accurately none of the services, appliances or equipment have been tested. A buyer should satisfy themselves on such matters prior to purchase. Any measurements or distances mentioned in these particulars are for guide reference only. If such particulars are fundamental to a purchase, buyers should rely on their own enquiries. All enquiries should be directed to Elevation Estate Agents in the first instance.









Pin Core plan proclused for Elevation Estate Agents by MR Proporty Photography.

All foor plans are drawn using vactors skill and cere in accordance with the CMark Code (Measuring Practice.
Hoor plans are for inyour purposes only and are not innoted to be scale drawings.
All measurements are approximate and should not be refull upon for validation purposes.