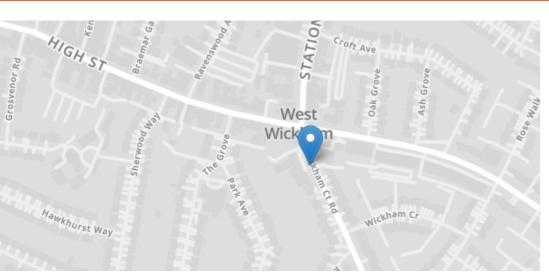
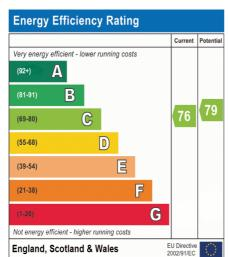
West Wickham Office

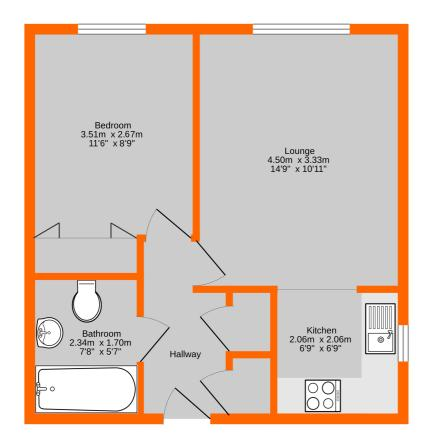
- 318 Pickhurst Lane, West Wickham, BR4 OHT
- 020 8460 7252
- westwickham@proctors.london







First Floor Flat 41.9 sq.m. (451 sq.ft.) approx.



TOTAL FLOOR AREA: 41.9 sq.m. (451 sq.ft.) approx.

Measurements are approximate. Not to scale. Illustrative purposes only

usgainmer: All measurements are approximate, no equipment, grouns or nitings have been tested, i nese particulars are made without responsibility on the part of the Agents or Vendor, their accuracy is not guaranteed nor do they form part of any contract and no warranty is given.

Referral Fees: The businesses trading as Proctors recommend London and Country Mortgages (L&C) for fee free mortgage advice and may also recommend firms of Solir

Referral Fees: The businesses trading as Proctors recommend London and Country Mortgages (L&C) for fee free mortgage advice and may also recommend firms of Solicitor and Chartered Surveyors. It is your decision whether you choose to deal with them and, in making that decision, you should know that we receive referral fees from these companies. For Lettings we employ a Referencing Company and can receive rebates against their charges if tenants or landlords take out various products.

For further details please visit our website - www.proctors.london



West Wickham Office

- 318 Pickhurst Lane, West Wickham, BR4 OHT
- **1** 020 8460 7252
- westwickham@proctors.london











Viewing by appointment with our West Wickham Office - 020 8460 7252

Flat 14 Chatsworth Lodge, Wickham Court Road, West Wickham, Kent BR4 0LY £130,000 Leasehold

- Age Restricted Retirement Flat.
- Beautifully Kept Communal Gardens.
- Offered Chain Free.
- Walking Distance To Amenities.

- One Bedroom With Wardrobes.
- Resident Warden and Residents Parking.
- Double Glazed & Electric Heating.
- Residents Lounge & Guest Room.

George Proctor & Partners trading as Proctors

www.proctors.london

318 Pickhurst Lane, West Wickham, BR4 0HT

2 020 8460 7252

westwickham@proctors.london





Flat 14 Chatsworth Lodge, Wickham Court Road, West Wickham, Kent BR4 OLY

CHAIN FREE AGE RESTRICTED RETIREMENT FLAT MOMENTS WALK FROM WEST WICKHAM HIGH STREET, one bedroom first floor situated within the popular Chatsworth Lodge, just a short walk away from West Wickham High Street and West Wickham Station, McAndrew recreation ground and West Wickham bowling club. Approached via a welcoming communal entrance, the property has a lift service to all floors with a residents lounge, laundry room and guest suite for visiting family. Internally the property has a hallway with ample storage and security pull cord alarm system, bright lounge with newly laid carpet, fitted kitchen with wooden painted units and space for appliances, double bedroom with built in double wardrobe and bathroom. Benefits include double glazing, electric heating, residents parking bays and beautifully maintained rear communal gardens. There is a onsite warden and emergency alarm pull cords throughout the property. A selection of bus routes pass by the communal doors and High Street.

Location

Situated within a stones throw of West Wickham High street with a wonderful selection of independent shops, restaurants, Post Office, library and leisure centre. West Wickham Station with connections into Lewisham for the DLR and Central London is a short walk away, around 0.4 of a mile. Local supermarkets including Sainsburys, Lidl and Marks & Spencer are situated on the high street. Bus routes pass along Wickham Court Road directly outside of the development and run along the High Street. Outdoor recreational facilities including the leisure centre are close by to the property.









Ground Floor

Communal Entrance

Carpeted communal entrance, wardens office, residents seating area, stairs and lift to first floor, private door to:

First Floor

Entrance Hall

Built in storage cupboard, separate airing cupboard, emergency pull cord alarm system, electric heater

Lounge

4.49m x 3.32m (14' 9" x 10' 11") Double glazed window to front, coved cornice, feature fireplace with wooden surround, wall lights, entryphone system handset, emergency alarm pull cord, newly fitted carpet, electric heater, door to:

Kitchen

2.06m x 2.06m (6' 9" x 6' 9") Double glazed window to side, range of wooden painted white wall and base units, drawers with work surfaces over, stainless steel sink with chrome taps, splashback tiling, wall heater, with cooker and fridge to remain.

Bedroom

3.51m x 2.67m (11' 6" x 8' 9") Double glazed window to front, coved cornice, built in wardrobes with hanging space and storage above, electric radiator, emergency alarm pull cord system

Bathroom

2.34m x 1.69m (7' 8" x 5' 7") Panelled bath with chrome taps, electric wall mounted shower, pedestal wash hand basin with chrome taps, low level w.c., tiled walls, chrome heated towel rail and wall heater

Resident's Facilities

Warden's office located in the communal entrance, residents lounge with various seating areas which opens out onto the communal gardens, residents laundry room, guest suite for visiting family members

Outside

Resident's Parking

Non-allocated parking to the front of the development

Communal Gardens

Well kept communal gardens located to the rear of the development with various seating areas





Additional Information

Lease

99 Years from 25th March 1988 - To Be Confirmed

Maintenance

£4,362.82 Per Year - To Be Confirmed

Ground Rent

£225 Per Annum increasing to £300 Per Annum from 25th March 2038, thereafter increasing to £375 per annum from 25th March 2063 - To Be Confirmed

Agent's Note

Details of lease, maintenance etc. should be checked with your legal representative prior to exchange of contracts

Council Tax

London Borough of Bromley - Band C