


ELMSTEAD MARKET





Welcome



A very warm welcome to Asterwood, the latest collection of new homes from Hills Residential, situated in the sought-after village of Elmstead Market just four miles outside the historic town of Colchester.

This is a distinctive addition to the local area, comprising a selection of premium family-inspired properties arranged beautifully around a twin-oval concept to create a neighbourhood with an elegant, spacious feel.







Where contemporary luxury meets the peace and open skies of north-east Essex.

Elmstead Market is a growing community that has retained all of its sense of character and idyllic rural charm. Tucked away off School Road just a minute or two's walk from the heart of the village, Asterwood is surrounded by a rich tapestry of trees, farmland, wooded valleys, historic churches and beautiful village greens, with the breathtaking waterside along the Colne estuary almost within sight.

This is a place where people will be able to relax and enjoy all the comforts of a 21st-century home and a refined, beautifully-crafted environment within the peace, tranquillity and fresh air of the countryside. The low-density nature of the collection allows properties to sit back from thoroughfares and creates an atmosphere of calm and gentle respect, as well as the opportunity to make each front garden unique.









Enjoy a more natural way of living, surrounded by rural beauty, tranquility, style and elegance.

Set amidst a patchwork of green fields, farmland, ancient bluebell woods, gardens and parks, Elmstead Market is the perfect opportunity to slow down whilst staying well-connected.

Take time to enjoy winding lanes, tranquil riversides, charming pubs, nature reserves and of course the miles of sandy beaches of the Tendring Peninsula, whether walking, cycling or bringing the whole family for a day out. With excellent travel connections and all homes fully equipped for 21st century living, these refined properties are perfectly suited to a truly balanced modern lifestyle.



Enjoy the best the area has to offer

Residents of Asterwood have a huge amount to look forward to. With a host of opportunities nearby for both relaxing amongst nature and enjoying the delights of town, this area hosts every ingredient for a fully balanced lifestyle.



A cornucopia of culture

Aside from two cinemas and national shows at the renowned Mercury Theatre and Charter Hall, you'll find a wealth of history, culture and entertainment within Colchester's ancient Roman boundaries – from the impressive Castle and surrounding park gardens to exhibitions at the modern Firstsite Gallery, gigs at the Arts Centre, the sights around the town's Roman walls, gateway and temple remains, as well as tranquil riverside walks.

Practice your swing 7-13 miles from Asterwood

Frinton Golf Club is much loved for its variety of greens and characterful 1920's clubhouse in this beautiful coastal location, or you can also sample the undulating, leafy fairways at Colchester Golf Club in Braiswick. Both provide the peace of the countryside with all the convenience of town close to hand.

Go to town in Colchester

4 miles from Asterwood

Britain's oldest recorded town shines with character.

Its historic streets, alleyways and squares are filled with a wide variety of exciting shopping outlets, from charming independent boutiques and familiar household names to Fenwick's glittering upmarket department store.

As day turns to night, the town's great number of vibrant bars, characterful pubs and artisan eateries catering to all styles and tastes offer plenty of opportunities to relax, plus With more stores, gyms, coffee shops and eateries at the out-of-town retail parks, everything you need is close-by.



Caring for the mind and body

5-9 miles from Asterwood

Colchester is home to numerous fitness centres where you can push yourself to be your best, including a premium David Lloyd facility offering a clubhouse, spa and poolside relaxation with refreshments after an invigorating workout in their modern gym, professional classes or courts. Or for a complete pampering experience, check yourself into the Lifehouse luxury spa and hotel in Thorpe-le-Soken.



Relax at the water's edge

2 miles from Asterwood

The Colne river and estuary offers miles of unspoilt waterwide pathways and magical summertime spots to relax and unwind. Paths, trails and cycleways are punctuated by tranquil nature reserves, picturesque jetties and quayside pubs at Wivenhoe and Rowhedge, where you can watch the sailboats and rowing crews in the warmer months. Meanwhile, Brightingsea's promenade, outdoor pool, beach huts and cafes make it the ideal spot for summer outings.



The Spice of Life

0.3 miles from Asterwood

Right on your doorstep in Elmstead Market is one of the most highly-rated Indian Restaurants in the region: The Spice. Housed in a converted 19th-century pub, the staff are well-known for their passion for food and their warm welcome. A range of fine dining is available in Colchester, but alternatively, Restaurant 43 in stunning Great Bentley is well recommended for its contemporary British cuisine served in stylish surroundings.





The Sunshine Coast 4 miles from Asterwood

The ten-mile stretch of sandy coastline from Clacton to Walton-on-the-Naze has long been a popular destination for exhilarating days out, and for good reason. The area's flat, golden beaches offer plenty of space for families, couples, friends and pets to unwind and have fun, with shops, cafes, amusements and amenities never far away on convenient high streets. Accompanied by a panoramic coastal backdrop (and the occasional Jurassic fossil) you'll be proud to have this part of north-east Essex on your doorstep.

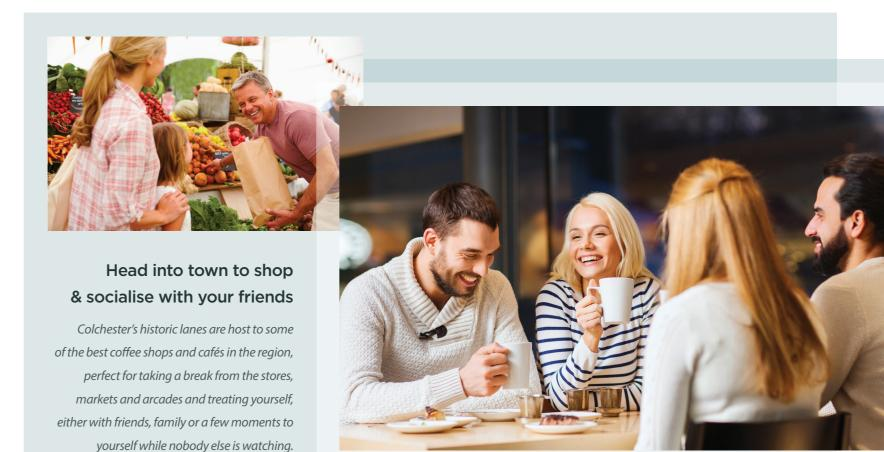


Enjoy Constable Country

5 miles from Asterwood

Spanning the picturesque countryside region bordering the River Stour from Manningtree to Bures, Dedham Vale Area of Outstanding Natural Beauty is home to a network of woodland paths, charming cottages, historic villages, welcoming tea rooms, quality restaurants and stunning waterside walks.





Caffè Sala

Eld Lane, Colchester.

Much-loved for its exceptional selection of generously-sized home-baked cakes as well as barista-styled freshly-ground coffees. With a fully plant-based menu, Caffè Sala's stripped wooden chairs, tables and little nooks lend it the perfect atmosphere for a friendly rendezvous. Its location on Eld Lane places it next to a range of charming boutiques, too.

Tymperleys

Trinity Street, Colchester.

If you haven't enjoyed a sumptuous afternoon tea, refined evening meal or even just a stylish coffee in the Tudor rooms of Tymperleys
Restaurant, then you can't say you've really visited Colchester. Steeped in history and oozing quality from every rafter, this sums up what the town is all about.

Café Saison

Trinity Street, Colchester.

Serving freshly-made imaginative meals as well as tea, coffee and cakes, this modern eatery has become synonymous in town with great food and friendly staff in sophisticated surroundings. Their king-sized pork, sage and apple sausage roll with salad must be seen to be believed.

Made & Found

Scheregate Steps, Colchester.

This small but sweet cafe at the bottom of Scheregate Steps serves delicious cakes and coffee in retro surroundings inspired by cinema and the arts. The creative staff are always friendly, and its upstairs room is ideal for a quiet tete-a-tete on a comfortable chaise longue.









Every property within Asterwood has been carefully conceived, crafted and constructed so that you can fully enjoy the appearance and feel of your new home, both inside and out.

Enjoy a new home from a housebuilder synonymous with the finest quality in design, construction and attention to detail.



The collection's genteel appearance – from plot layouts to architectural styles and details – show our commitment to delivering the very finest, whatever the size of the property. Designs draw on the finer traditional elements within the surrounding vernacular of north-east Essex while incorporating contemporary details, classical touches and modern practical features to create quality homes that satisfy every need.

The variations in external finishings brings a sense of character and individuality to each property, with different colours of brick, roof tiles and weatherboarding adding a sense of playfulness to the collection.

Internal areas have been arranged to make the best use of space and light throughout each home, with walls and woodwork finished in bright white to emphasise their clean lines, as well as acting as a perfect backdrop to your own decorative tastes and creative touches.

Kitchens feature impressive ironmongery, premium worktops and stunning designer units incorporating high quality Bosch integrated appliances and Ideal Logic combi boilers for reassuring efficiency.

Bathrooms are fitted with sleek, contemporary white sanitaryware and distinctive Italian tiling, with warm-light LED downlighters enhancing the subtle ambient glow of every room.



Escape and unwind.

From the very first glance, you'll know that we appreciate the finest details and our homes are built to stand the test of time, with all materials, features and fittings having been carefully selected for their style and durability.

Bright and spacious by day, and luxurious settings by night, our principal bedrooms are perfect for escaping after a busy day at work. Featuring soft-lighting, sumptuous carpets and beautifully appointed en-suite shower rooms, they are relaxing spaces that you'll love to retreat to, time and time again.



State of the art interiors where every detail has been carefully considered.

On top of thoughtful design and creative use of internal spaces, you'll be delighted with our inspiring selection of premium finishes, fixtures and fittings.

Everywhere you look throughout the beautifully appointed kitchens, you'll find quality work surfaces, superior flooring, cabinets and modern integrated appliances – While the stunning living spaces will be the perfect blank canvas for your own individual tastes and touches.











All images are from previous developments. The specifications listed on this page are correct and as intended at the time of going to print. Please speak with our sales agent for full and exact specifications of each plot. Please note the developer reserves the right to amend the elevations, specifications, design and layout as necessary without notice.

Individually designed kitchens.

- · Choice of wall and base units with handleless design*
- Choice of laminate worktop and up-stands*
 (Stone options are available as an extra)
- Choice of LVT plank flooring*
- Stainless steel sink
- Bosch oven and separate microwave oven to all three bedroom homes
- Bosch induction hob to all homes
- Glass splashback behind hob
- Chimney cooker hood
- Fully integrated fridge / freezer to all homes
- Fully integrated dishwasher to all homes

Utility rooms.

- Sink provided in the Elmstead, Lawford, Oakley,
 Bentley, Ramsey and Raven
- · Space for washing machine and tumble dryer
- Units and worktop with up-stand provided *
 (Stone options are available as an extra)
- Choice of LVT plank flooring *

Bathrooms, en-suites & cloaks.

- Choice of LVT plank flooring *
- Choice of Porcelanosa wall tiling to the en-suite and bathrooms in the required areas *
- White gloss basin with vanity unit to en-suite and bathroom
- ROCA floor mounted back to wall toilet with soft close seat and concealed cistern
- ROCA targa taps
- ROCA shower as shown on floorplans with silver / clear shower door
- ROCA bath as shown on the floorplans
- Separate ROCA shower over bath to the Alresford and Osyth
- Chrome finish towel rail to en-suite and bathrooms

Connectivity.

TV points to the living room, dining / family room and all bedrooms, and telephone points to the living room and principal bedroom

Heating, lighting & electrics.

- Compact style radiators with top and side grills
- Brushed aluminium sockets and switches provided on the ground floor and white sockets and switches to the first floor
- Double sockets throughout with selected

 USB sockets provided to kitchen and all bedrooms
- Downlights provided as standard to hall,
 cloakroom, kitchen, utility, bathroom and
 en-suite with pendants elsewhere
- Socket and light to loft

Finishing details.

- Dulux Supermatt emulsion white to all walls and ceilings. Dulux satinwood white to all woodwork
- Internal doors are solid core with oak finish
- Windows and French doors are white PVCU
- Half glazed front doors
- · Wardrobes to principal bedroom
- Turf and landscaped front gardens and seed to the rear garden
- External tap provided to all homes

Security and peace of mind.

- Smoke alarm to each floor and carbon monoxide alarm to all rooms with a concealed flue
- Spur provided for future alarm fitting in hallway

Choices and Extra Options -

Please note; Extras and options are only available if reservation is at a sufficiently early stage of construction.

A new neighbourhood

At Asterwood, you'll find a variety of properties in a delightful selection of designs. Suitable for everyone from professional couples, through to established families, busy households and those looking to downsize - they feature traditional characteristics, contemporary styling and exceptional craftsmanship - while being fully equipped to cater to today's connected, energy-efficient lifestyles. These are homes that you will love for many years to come.

Time to take a closer look and take your pick.



The Alresford



Image shows Plots 58-61 from right-to-left.

The details and surroundings may vary on other plots listed.

These delightfully designed two-bedroom modern terraced houses make the most of space and light throughout their interiors. Downstairs, the well-proportioned open plan kitchen, dining and living area provides plenty of space to incorporate every family activity, from relaxation to social gatherings and preparing meals in an exceptional kitchen, all lit by natural daylight flooding in from French windows opening onto the rear garden. There's also a downstairs cloakroom for added convenience. Upstairs, you'll find a generous double bedroom, a stylish main family bathroom and a principal bedroom featuring a large built-in wardrobe and plenty of room for extra furnishings.

Ground Floor			First Floor		
Kitchen / Living Area	7.72m x 5.15m	25'3" x 16'9"	Principal Bedroom	5.15m x 2.93m	16'9" x 9'7"
			Bedroom Two	4.04m x 2.86m	13'3" x 9'5"

26

Plots 51-54 and 58-61

First Floor





Ground Floor

Airing Cupboard C Cupboard Clks Cloakroom En/S En-Suite W Wardrobe Indicates where approximate measurements are from

The illustrations are computer generated images and are for guidance purposes only. External materials, finishes, landscaping, orientation of sanitaryware, wardrobes and kitchen layouts may vary. Whilst all plans and images have been prepared for the assistance of the prospective purchaser, information shown is preliminary and for marketing guidance purposes only. Please note elevations, room sizes and layouts have been taken from architects drawings and may vary as construction takes effect. All dimensions are approximated only, are accurate to +/- 150mm and should not be used for carpet sizes, appliance spaces or items of furniture. Please speak with our Sales Team for more detail.

The Osyth



Image shows Plots 35 & 36 from right-to-left.

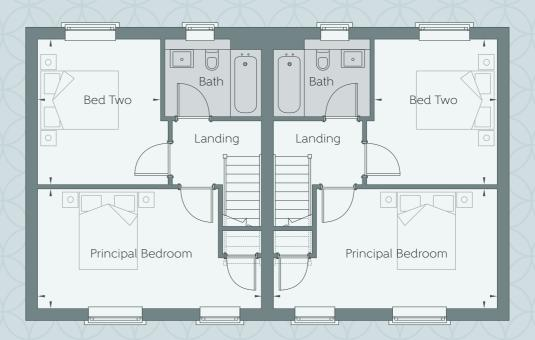
The details and surroundings may vary on other plots listed.

These traditionally-styled two-bedroom semi-detached homes offer an excellent use of space and light at every turn. Downstairs, the open plan living, dining and kitchen area provides a sophisticated area to eat, drink and relax, with a full range of quality branded appliances, premium surfaces and glazed double doors opening out onto the rear garden, ideal for the warmer months. The simple layout upstairs means both double bedrooms are spacious and light, with the principal bedroom enjoying enough space for furniture and plenty of natural illumination. The modern family bathroom is fitted with sleek contemporary sanitaryware, stylish tiling and complementary fittings.

Ground Floor		First Floor			
Kitchen / Living	6.71m x 5.54m	22'0" x 18'1"	Principal Bedroom	5.54m x 2.97m	18'1" x 9'7"
			Bedroom Two	3.64m x 3.03m	11'11" x 9'11"

28

Plots 15, 16, 35, 36, 42 & 43



First Floor



Ground Floor

C Airing Cupboard C Cupboard Clks Cloakroom En/S En-Suite W Wardrobe - Indicates where approximate measurements are from.

The illustrations are computer generated images and are for guidance purposes only, External materials, finishes, landscaping, orientation of sanitaryware, wardrobes and kitchen layouts may vary, Whilst all plans and images have been prepared for the assistance of the prospective purchaser, information shown is preliminary and for marketing guidance purposes only. Please note elevations, room sizes and layouts have been taken from architects drawings and may vary as construction takes effect. All dimensions are approximated only, are accurate to +/- 150mm and should not be used for carpet sizes, appliance spaces or items of furniture. Please speak with our Sales Team for more detail.

The Holland



Image shows **Plot 5**. Surroundings may vary on other plots listed.

Plot 57 is handed compared to plan and image shown, please ask for full details.

This outstanding detached home has been designed with flexible living in mind, with natural light able to shine through every aspect of the house. The broad hallway gives access to an expansive dual-aspect living room, with glazed double doors looking out onto the rear garden. Meanwhile, the bright open plan kitchen / dining area includes the latest integrated appliances and a handy utility space with convenient outdoor access. Upstairs, the impressive principal bedroom is complemented by a luxurious en-suite shower room. There's also a second double bedroom, a stylish family bathroom and a third room suitable as a single bedroom, child's room or home study.

Ground Floor		First Floor			
Kitchen / Dining	5.36m x 3.23m	17'7" x 10'7"	Principal Bedroom	3.27m x 3.08m	10'9" x 10'1"
Living Room	5.36m x 3.23m	17'7" x 10'7"	Bedroom Two	3.15m x 2.99m	10'4" x 9'10"
Utility Room	2.09m x 1.70m	6'11" x 5'7"	Bedroom Three	3.15m x 2.26m	10'4" x 7'5"

30

Plots 5, 10, 49, 55 & 57



First Floor



Ground Floor

AC Airing Cuphoard C Cuphoard Clks Cloakroom Fn/S Fn-Suite W Wardrohe Indicates where approximate measurements are from

The illustrations are computer generated images and are for guidance purposes only. External materials, finishes, landscaping, orientation of sanitaryware, wardrobes and kitchen layouts may vary. Whilst all plans and images have been prepared for the assistance of the prospective purchaser, information shown is preliminary and for marketing guidance purposes only. Please note elevations, room sizes and layouts have been taken from architects drawings and may vary as construction takes effect. All dimensions are approximate only, are accurate to +/- 150mm and should not be used for carbet sizes, appliance spaces or items of furniture. Please speak with our Sales Team for more detail.

The Elmstead



Image shows **Plot 2**. The details and surroundings may vary on other plots listed. **Plots 19, 20, 25, 34, 44 & 48 are handed** compared to plan and image shown, please ask for full details.

A classic three bedroom family home that offers a feeling of spaciousness in every room. The open-plan ground floor will be the perfect space for family and friends to gather, share conversations and relax in modern, light-filled surroundings, while food is prepared in the contemporary kitchen area. Upstairs, you'll find a generous principal bedroom with built-in wardrobes and a luxury en-suite shower room. Two further good-sized double bedrooms and a well appointed family bathroom complete this outstanding home.

Ground Floor

First Floor

Kitchen / Dining	6.93m x 3.35m	22'7" x 11'0"	Principal Bedroom	4.58m x 2.78m	15'0" x 9'1"
Utility Room	2.24m x 1.41m	7'4" x 4'8"	Bedroom Two	3.31m x 3.03m	10'10" x 9'11
Living Room	4.57m x 4.38m	15'0" x 14'4"	Bedroom Three	3.80m x 2.60m	12'6" x 8'6"

32

Plots 2, 14, 19-22, 25, 26, 34, 44, 48, 50 & 56



First Floor



Ground Floor

AC Airing Cuphoard C Cuphoard Clks Cloakroom Fn/S Fn-Suite W Wardrohe Indicates where approximate measurements are from

The illustrations are computer generated images and are for guidance purposes only, External materials, finishes, landscaping, orientation of sanitaryware, wardrobes and kitchen layouts may vary. Whilst all plans and images have been prepared for the assistance of the prospective purchaser, information shown is preliminary and for marketing guidance purposes only. Please note elevations, room sizes and layouts have been taken from architects drawings and may vary as construction takes effect. All dimensions are approximate only, are accurate to +/- 150mm and should not be used for carpet sizes, appliance spaces or items of furniture. Please speak with our Sales Team for more detail.

The Ramsey



Image shows **Plot 62.** The details and surroundings may vary on other plots listed. **Plots 7 & 46 are handed** compared to plan and image shown, please ask for full details.

This stylish four bedroom detached home has been designed with families in mind, with ample spaces for entertaining, coming together for meals and private relaxation. Off the spacious hallway, you'll find a generous dual-aspect living room flooded with daylight from two broad windows, and a convenient dining room with a feature bay window offering prime views across the development's curved avenues.

Upstairs, you'll find the impressive dual-aspect principal bedroom provides plenty of room for furnishings and is complemented by a luxury en-suite.

This floor is completed by three further double bedrooms and a sleek family bathroom featuring the latest contemporary sanitaryware.

Ground Floor			First Floor		
Kitchen / Breakfast	5.59m x 3.45m	18'4" x 11'3"	Principal Bedroom	5.58m x 3.58m	18'4" x 11'9"
Utility Room	2.17m x 1.86m	7'1" x 6'1"	Bedroom Two	3.28m x 3.25m	10'9" x 10'8"
Living Room	5.58m x 3.20m	18'3" x 10'4"	Bedroom Three	3.99m x 2.74m	13'1" x 9'0"
Dining Room	3.57m x 3.47m	11'9" x 11'4"	Bedroom Four	3.49m x 2.74m	11'5" x 9'0"

34

Plots 7, 13, 46 & 62



First Floor



Airing Cuphoard C Cuphoard Clks Cloakroom Fn/S En-Suite W Wardrohe Indicates where approximate measurements are from

The illustrations are computer generated images and are for guidance purposes only. External materials, finishes, landscaping, orientation of sanitaryware, wardrobes and kitchen layouts may vary. Whilst all plans and images have been prepared for the assistance of the prospective purchaser, information shown is preliminary and for marketing guidance purposes only. Please note elevations, room sizes and layouts have been taken from architects drawings and may vary as construction takes effect. All dimensions are approximate only, are accurate to 4/- 150mm and should not be used for carpet sizes, appliance spaces or items of furniture. Please speak with our Sales Team for more detail.

The Raven



Image shows **Plot 17.** The details and surroundings may vary on other plots listed. **Plot 24 is handed** compared to plan and image shown, please ask for full details.

This attractive four bedroom family home has been designed with modern lifestyles in mind, with space for entertaining, coming together for meals and private relaxation. Off the spacious hallway, you'll find a generous dual-aspect lounge flooded with daylight from two broad windows, and a convenient dining room with a feature bay window offering views across the development's curved avenues.

Upstairs, you'll find the generous dual-aspect principle bedroom provides plenty of room for furnishings and is complemented by a luxury en-suite.

This floor is completed by three further double bedrooms and a sleek family bathroom featuring the latest contemporary sanitaryware.

Ground Floor			First Floor		
Kitchen / Breakfast	5.59m x 3.45m	18'4" x 11'3"	Principal Bedroom	5.58m x 3.58m	18'4" x 11'9"
Utility Room	2.17m x 1.86m	7'1" x 6'1"	Bedroom Two	3.28m x 3.25m	10'9" x 10'8"
Living Room	5.58m x 3.20m	18'3" x 10'4"	Bedroom Three	3.99m x 2.74m	13'1" x 9'0"
Dining Room	3.57m x 3.47m	11'9" x 11'4"	Bedroom Four	3.49m x 2.74m	11'5" x 9'0"

36

Plots 17 & 24



First Floor



Ground Floor

AC Airing Cuphoard C Cuphoard Clks Cloakroom Fn/S Fn-Suite W Wardrohe Indicates where approximate measurements are from

The illustrations are computer generated images and are for guidance purposes only. External materials, finishes, landscaping, orientation of sanitaryware, wardrobes and kitchen layouts may vary. Whilst all plans and images have been prepared for the assistance of the prospective purchaser, information shown is preliminary and for marketing guidance purposes only. Please note elevations, room sizes and layouts have been taken from architects drawings and may vary as construction takes effect. All dimensions are approximate only, are accurate to +/- 150mm and should not be used for carbet sizes, appliance spaces or items of furniture. Please speak with our Sales Team for more detail.

The Lawford



Image shows **Plot 6**. The details and surroundings may vary on other plots listed. **Plot 12 is handed** compared to plan and image shown, please ask for full details.

This is a remarkable four bedroom family residence, where exceptional spaces thoughtfully interconnect throughout the house.

The spacious living room with feature fireplace and bay window leads you through double doors into the open-plan kitchen and family area, which is filled with light by the glazed doors opening out onto the rear garden. There is a separate dining room / study, a downstairs cloakroom and a handy utility room with access to the integrated double garage. Upstairs, you'll find the spacious principal bedroom with built-in wardrobes and a luxury en-suite, as well as three sizeable double bedrooms and a stylish family bathroom.

Ground Floor		First Floor			
Kitchen / Family	7.01m x 5.64m	22'9" x 18'4"	Principal Bedroom	3.94m x 3.45m	12'11" x 11'4"
Utility Room	2.09m x 1.77m	6'10" x 5'10"	Bedroom Two	4.01m x 2.97m	13'1" x 9'9"
Living Room	5.65m x 4.16m	18'6" x 13'6"	Bedroom Three	4.09m x 2.83m	13'2" x 9'3"
Dining / Study	4.01m x 3.22m	13'1" x 10'5"	Bedroom Four	2.89m x 2.64m	9'5" x 8'6"

38

Plots 6, 8, 12, 31, 32 & 45



AC Airing Cupboard C Cupboard Clks Cloakroom En/S En-Suite W Wardrobe 📂 Indicates where approximate measurements are from

The illustrations are computer generated images and are for guidance purposes only. External materials, finishes, landscaping, orientation of sanitaryware, wardrobes and kitchen layouts may vary. Whilst all plans and images have been prepared for the assistance of the prospective purchaser, information shown is preliminary and for marketing guidance purposes only. Please note elevations, room sizes and layouts have been taken from architects drawings and may vary as construction takes effect. All dimensions are approximate only, are accurate to +/- 150mm and should not be used for carbet sizes, appliance spaces or items of furniture. Please speak with our Sales Team for more detail.

The Mistley



Image shows **Plot 1.** The details and surroundings may vary on other plots listed. **Plot 18 is handed** compared to plan and image shown, please ask for full details.

This is a remarkable four bedroom family residence, where exceptional spaces thoughtfully interconnect throughout the house.

The spacious living room with feature fireplace and bay window leads you through double doors into the open-plan kitchen and family area, which is filled with light by the glazed doors opening out onto the rear garden. There is a separate dining room / study, a downstairs cloakroom and a handy utility room with outside access. Upstairs, you'll find the spacious principal bedroom with built-in wardrobes and a luxury en-suite shower room, as well as three sizeable double bedrooms and a stylish family bathroom.

Ground Floor			First Floor		
Kitchen / Family	7.01m x 5.64m	22'9" x 18'4"	Principal Bedroom	3.95m x 3.48m	13'0" x 11'4"
Utility Room	2.04m x 1.76m	6'6" x 5'7"	Bedroom Two	4.01m x 2.96m	13'1" x 9'7"
Living Room	5.65m x 4.16m	18'6" x 13'6"	Bedroom Three	4.09m x 2.82m	13'2" x 9'2"
Dining / Study	4.01m x 3.22m	13'1" x 10'5"	Bedroom Four	2.89m x 2.64m	9'5" x 8'6"

40

Plots 1, 18 & 23



Airing Cupboard C Cupboard Clks Cloakroom En/S En-Suite W Wardrobe Indicates where approximate measurements are from

The illustrations are computer generated images and are for guidance purposes only. External materials, finishes, landscaping, orientation of sanitaryware, wardrobes and kitchen layouts may vary. Whilst all plans and images have been prepared for the assistance of the prospective purchaser, information shown is preliminary and for marketing guidan purposes only. Please note elevations, room sizes and layouts have been taken from architects drawings and may vary as construction takes effect. All dimensions are approximated only, are accurate to +/- 150mm and should not be used for carpet sizes, appliance spaces or items of furniture. Please speak with our Sales Team for more detail.

The Oakley



Image shows **Plot 30**. The details and surroundings may vary on other plots listed.

Plots 3, 9, 11, 33 & 47 are handed compared to plan and image shown, please ask for full details.

This handsome, classically styled four bedroom residence offers ample spaces for refined, modern living. The expansive living room with feature fireplace and glazed double doors onto the garden will be perfect for gatherings and relaxation, while the beautiful open-plan kitchen and dining area will impress visitors with its high specification integrated appliances, premium units, sleek surfaces and light fittings.

Conveniently, a utility room with outdoor access keeps functional items out of sight. Upstairs, three sizeable double bedrooms and a luxury family bathroom accompany the outstanding principal bedroom with built-in wardrobes and a stylish en-suite shower room.

	round Floor			First Floor	
Kitchen / Dining	7.15m x 4.51m	23'4" x 14'8"	Principal Bedroom	3.96m x 3.32m	13'0" x 10'8"
Utility Room	1.91m x 1.80m	6'2" x 5'11"	Bedroom Two	3.94m x 3.34m	12'9" x 10'9"
Living Room	7.15m x 4.27m	23'4" x 14'0"	Bedroom Three	3.70m x 3.33m	12'2" x 10'4"
			Bedroom Four	3.44m x 2.74m	11'3" x 9'0"

42

Plots 3, 4, 9, 11, 27, 30, 33 & 47





C Airing Cupboard C Cupboard Clks Cloakroom En/S En-Suite W Wardrobe - Indicates where approximate measurements are from.

The illustrations are computer generated images and are for guidance purposes only. External materials, finishes, landscaping, orientation of sanitaryware, wardrobes and kitchen layouts may vary. Whilst all plans and images have been prepared for the assistance of the prospective purchaser, information shown is preliminary and for marketing guidance purposes only. Please note elevations, room sizes and layouts have been taken from architects drawings and may vary as construction takes effect. All dimensions are approximate only are accurate to +/- 150mm and should not be used for carriet sizes, appliance spaces or items of furniture. Please speak with our Sales Team for more detail.

At Asterwood you'll find all the vital ingredients for a comfortable contemporary lifestyle. An exceptional home environment - both inside and out - in a peaceful setting with convenient amenities and superb travel connections nearby.



Asterwood, School Road, Elmstead Market, Colchester, Essex CO7 7ET

With Elmstead Market positioned directly on the A133, residents will have fast, easy access to Colchester's vibrant shops, restaurants, leisure facilities and superstores in one direction, and the beautiful sandy beaches of Essex's 'Sunshine Coast' along the Tendring Peninsula in the other.

Meanwhile, the nearby A120 connects you with every waterside town and village towards Harwich in the east, or links up with the A12 to the west, with central Chelmsford around 28 miles away and the M25 just under 45 miles from home. Northbound, the A12 travels through 'Constable Country' to Ipswich and the A14, connecting you with Suffolk's coastline, magical market towns and Areas of Outstanding Natural Beauty, as well as being the fastest route to Bury St Edmunds, Newmarket and the Midlands.

Please note, illustrative maps are for guidance purposes only and are not to scale.

Fitness clubs, shops, renowned restaurants and attractions, along with London's financial district for work, are all within easy reach.

For those travelling for work or leisure by train, the nearest stations are Alresford (2.5 miles away), Wivenhoe (3.3 miles) and Colchester North (4.7 miles). Trains frequently run from Colchester, with a best journey time to London Liverpool Street of around 52-minutes, and when Crossrail is launched at Shenfield, journeys to central and across to west London will soon become even easier.



Village Highlights

Budgens Store (Elmstead)	0.25 Miles
Elmstead Primary School	0.75 Miles
University of Essex	2 Miles
Tesco Superstore (Colchester)	2.9 Miles
Waitrose Superstore (Colchester)	4 Miles
Leisure World (Leisure Club)	4.5 Miles
David Lloyd (Leisure Club)	7 Miles



Road Connections

A133 (Clacton Road)	0.25 Mile
A120	3 Mile
A12 [Junction 29]	6 Mile
lpswich	20 Miles
Chelmsford	25 Mile
Stansted Airport	35 Mile
London (City)	65 Miles



Local Surroundings

Alresford (Station) 😂	2 Miles
Wivenhoe (Station) 😝	3 Miles
Colchester (Station) 😂	5 Miles
Colchester (High Street)	6 Miles
Dedham Vale	7.5 Miles
Manningtree	8.5 Miles
Clacton-on-Sea	12 Miles



Rail (from Colchester)

Colchester [COL]	5 miles from hom
Chelmsford [CHM]	18-minute
Shenfield (Crossrail) [SNF]	35-minute
Stratford [SRA]	43-minute
Liverpool Street [LST]	52-minute
Oxford Circus [U/G]	69-minute
Canary Wharf [DLR]	70-minute

All times and distances quoted are approximate only. Train times listed are from Colchester North Station and are based on current approximate National Rail timings

Any travel times represent peak journey times and are courtesy http://maps.google.co.uk and/or nationalrail.co.uk



Hills Residential are renowned for building quality places where people love to live.

When you invest in a Hills home, you not only buy into a strong family firm that has been building homes across the South East for over 100 years, but also our complete commitment to detail, quality and workmanship in everything we do. We're renowned for distinctive, quality homes on the best sites in the most sought-after locations, whether creating large-scale developments, smaller boutique collections or a bespoke one-off property.

Buying a Hills home means you can be safe in the knowledge that your property will be beautifully designed and expertly constructed to impeccable standards. Our traditional values mean your home benefits from the highest quality materials throughout its fabrication and you'll enjoy a superior level of customer service during and after purchase.

You'll love how our home care and maintenance department is on hand to look after all our customers, and how our entire team is dedicated to making our service – and their part in it – the best it can be. Get in touch with one of our advisors today to see how we can help you find the home of your dreams.

Jonathan Hills, Managing Director



"The quality and care taken in the build is fabulous, we will be happy for many years in our new Hills home."

"We are extremely happy with the design of our home. We feel thought has gone into every little piece. The quality of the fixtures and fittings is very high. We have recommended Hills to friends, clients and others. Having purchased new builds previously, we are extremely happy to say that this has been the best experience, before and after sale."

Recent purchaser of a new Hills home.

Please note, although all the information within is as intended, Hills Building Group reserve the right to vary or amend the specification at any time without notice if for any reason specified items are unavailable to complete individual properties. Any substitution made will be to an equal or higher value if such amendments occur after contracts have been exchanged, subject of course to a suitable and safe replacement being found.

Every care has been taken in the preparation of this brochure. The details contained therein are for guidance only and should not be relied upon as exactly describing any of the particular material illustrated or written by any order under the Consumer Protection from Unfair Trading Regulations 2008. This information does not constitute a contract, part of a contract or warranty. The developers run a programme of continuous product development. Features, internal and external, may vary from time to time and may differ from those shown in the brockure. All times and distances quoted are from http://www.national.com/contracts.

No description or information given about the homes or their value, whether written or verbal or whether or not in these particulars may be relied upon as a statement of representation or fact. The selling agents do not have any authority to make any statement or representation of fact and any information given is entirely without the responsibility of the agents or the vendor company. All photographs, plans and computer generated images within this brochure are indicative and for illustration purposes only, they therefore may not represent the actual development or area, they are not intended to be taken as an exact representation. Any areas, measurements or distances are approximate only.

Any buyer must satisfy him/herself by inspection or otherwise as to the correctness of any information.



"This is an exceptional opportunity to purchase a premium family home in one of north-east Essex's most sought-after locations. These properties exceed expectations in every respect and offer residents both the peace of the countryside and a host of modern features for today's connected lifestyles. With excellent road connections and the vibrant town of Colchester on its doorstep, this is a place you'll be proud to call home"

Jonathan Hills, Managing Director

Hills Residential.

Bridge Mill House, Brook Street Business Centre, Brook Street, Colchester CO1 2UZ

Telephone: 0345 646 0776. For information visit www.hillsgroup.co.uk or for

general enquiries please email asterwood@hillsgroup.com