

Plot	House Type	Beds	House Area	Price
76	Kirkmichael & Sunroom	2	70.5m2	Coming Soon
77	Kirkmichael & Sunroom	2	70.5m2	Coming Soon
78	Cairnleith & Garage	3	92m2	Coming Soon
88	Inglewood & Garage	3	92m2	Fixed Price £309.995
89	Cairnleith & Garage & Sunroom	3	101m2	RESERVED
90	Inglewood	3	92m2	Coming Soon
91	Kinpurnie	3	95m2	Coming Soon
92	Glenbervie & Garage & Sunroom	3	101m2	Coming Soon
93	Kinpurnie	3	95m2	Coming Soon
94	Moray & Garage & Sunroom	2	85m2	Coming Soon
98	Kirkmichael & Sunroom	2	70.5m2	Fixed Price £219,995
99	Cairnleith & Garage	3	92m2	RESERVED
100	Glenbervie & Garage	3	92m2	Fixed piece £279,995
115	Cairnleith & Garage & Sunroom	3	101m2	RESERVED
116	Kinpurnie	3	95m2	Fixed Price £319,995
117	Kinpurnie	3	95m2	Fixed Price £319,995
118	Cairnleith & Garage & Sunroom	3	101m2	RESERVED
119	Moray & Garage	2	76m2	RESERVED
120	Kirkmichael & Sunroom	2	70.5m2	RESERVED
121	Glenbervie & Sunroom	3	101m2	Fixed Price £310,950

\*\*\* INCENTIVES AVAILABLE\*\*\*

LBTT TO BE PAID BY GDL + £10,000 Cash Back upon completion of sale
(T&C's Apply)

INCLUDED IN THE PRICE
TURF TO FRONT & REAR & FENCING
VOUCHER TOWARDS CARPETS & FLOOR COVERINGS
(T&Cs apply)



# PHASE 4 PITCROCKNIE VILLAGE

BY ALYTH







### PHASE 4

### Pitcrocknie Village

ach home has a generous floorplan with all the plots considerably arranged to give every home its sense of space and a large garden, further supplemented by communal greens throughout the development.

Picturesque and peaceful, yet still within easy reach of amenities, the Pitcrocknie development welcomes multi-generational living, catering to anyone seeking a refined lifestyle amongst stunning scenery. The properties feature solar PV roof panels, vaulted ceilings, double-glazed windows, and efficient gas central heating for low-cost utility bills and optimal comfort. Furthermore, each property will have a private monoblock drive. A limited number of homes within Phase 4 feature a detached or an integrated garage and sunrooms as standard, many of the remaining plots have ample space for a detached garage. In addition, each property has a fully enclosed private rear garden.

### SUMMARY - PHASE 4

- Exclusive development in Pitcrocknie Village, Alyth
- Offering a luxurious & sought-after rural lifestyle
- Within easy reach of a wealth of thriving amenities
- Detached bungalows
- With a choice of internal layouts & 2/3 bedrooms
- Sympathetically designed to complement the location
- Exceptional homes finished to very high standards
- · Designed around a Scandinavian-inspired open plan with
- vaulted ceilings
- · Generous plots, considerably & spaciously arranged
- With private gardens supplemented by shared greens
- Including, monoblock driveways & garage options
- Gas central heating & double glazing throughout
- Installed with a solar PV panelled roof
- "B" rated low utilities costs









### **THREE-BEDROOM**

### detached bungalows

he exclusive three-bedroom detached bungalows are available in three different layouts, the Glenbervie, Cairnleith, Inglewood and Kinpurnie, all promising exceptional accommodation. Inside, an L-shaped hall greets you, offering cloak storage before flowing naturally into the open-plan kitchen, living and dining room, which will feature vaulted ceilings and double-aspect glazing (including French doors to the garden) to ensure a light-filled ambience.

A standard rooflight is also available to add to the bright atmosphere. This outstanding living space, enhanced by a designated breakfast area in the Kinpurnie house type, creates a sociable environment for relaxing, entertaining, and dining. It will feature a state-of-the-art kitchen design, with the Cairnleith and Kinpurnie houses also benefitting from a separate utility room. The three bedrooms consist of a master bedroom with a deluxe en-suite shower room, a second generous double bedroom, and a third single bedroom with versatile dimensions to suit the homeowner's needs and built-in wardrobes to maximise floorspace. A highspecification, three-piece family bathroom finishes the accommodation on offer.

### SUMMARY - THREE-BEDROOM **DETACHED BUNGALOWS:**

- Choice of four different layouts
- Vestibule (on select types)
- L-shaped hall with storage
- Open-plan kitchen, living & dining room
- State-of-the-art kitchen design
- Utility room (on select types)
- Master bedroom with en suite
- Second generous double bedroom
- Versatile single bedroom
- Bedrooms with built-in wardrobes
- High-spec 3pc family bathroom
- Vaulted ceilings
- Attached single garage (Kinpurnie only)

#### **GROUND FLOOR**

Kitchen/Dining

4.9m x 3.3m (16.0 x 10.8 ft)

UTILITY

1.8m x 3.0m (5.9 x 9.8 ft)

**Lounge** 4.9m x 3.7m (16.0 x 12.5 ft)

Bathroom

1.9m x 3.0m (6.2 x 9.8 ft)

Master Bedroom

3.4m x 3.0m (11.1 x 9.8 ft)

**En-suite** 2.2m x 1.2m (7.2 x 3.9ft)

,

Bedroom 2

3.4m x 2.6m (11.1 x 8.5 ft)

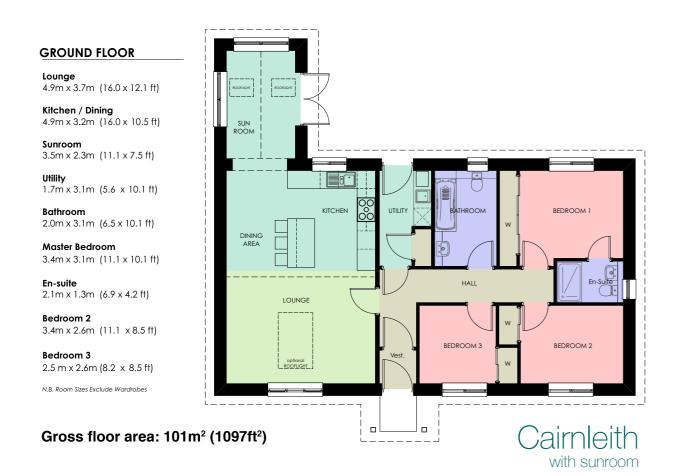
**Bedroom 3** 2.6 m x 2.6m (8.5 x 8.5 ft)

N.B. Room Sizes Exclude Wardrobes

Gross floor area: 92m² (990ft²)



Cairnleith





Glenbervie



Phase 4, Pitcrocknie Village Phase 4, Pitcrocknie Village



#### **GROUND FLOOR**

**Lounge** 4.7m x 3.8m (15.4 x 12.5 ft)

**Kitchen/Dining** 3.9m x 3.8m (12.9 x 12.5 ft)

**Utility** 1.3m x 0.7m (4.3 x 2.3 ft)

**Bathroom** 1.9m x 2.9m (6.2 x 9.5 ft)

Master Bedroom

3.2m x 3.1m (11.1 x 9.8 ft)

En-suite

2.9m x 1.2m (10.5 x 3.9 ft)

Bedroom 2

Bedroom 3

2.7m x 3.8m (8.9 x 12.5 ft)

3.3m x 2.8m (10.8 x 9.2 ft) N.B. Room Sizes Exclude Wardrobes

BEDROOM 2 BEDROOM 3

Gross floor area: 92m<sup>2</sup> (995ft<sup>2</sup>)



#### **GROUND FLOOR**

**Kitchen / Dining** 4.0m x 5.1m (13.1 x 16.7 ft)

**Lounge** 4.0m x 4.1m (13.1 x 13.4 ft)

2.4m x 1.8m (7.8 x 5.9 ft)

**Master Bedroom** 2.5m x 3.9m (8.2 x 12.7 ft)

En-suite

2.9m x 1.2m (9.5 x 3.9 ft)

Bedroom 2

3.0m x 2.7m (9.8 x 8.8 ft)

Bedroom 3

2.3m x 2.7m (7.5 x 8.8 ft)

2.9m x 5.9m (9.5 x 19.3 ft)

N.B. Room Sizes Exclude Wardrobes



Gross floor area: 84.3m<sup>2</sup> (907.4ft<sup>2</sup>) excluding garage

Inglewood

Kinpurnie

### TWO BEDROOM

### detached bungalows

he impressive two-bedroom bungalows are available in two different layouts: The Kirkmichael and The Moray. Both arrangements provide exquisite accommodation and light-filled interiors with vaulted ceilings, opening first into an entrance hall before leading into the sociable open-plan kitchen, lounge and dining area.

Similar to the three-bedroom homes, this open-plan reception room will feature dual-aspect windows, generous dimensions, and a state-of-the-art kitchen to provide the ultimate living space for everyday use. Meanwhile, two double bedrooms both feature built-in wardrobes. Finishing these bungalows is a modern three-piece family bathroom.

### SUMMARY - TWO BEDROOM **DETACHED BUNGALOWS:**

- Choice of two different layouts
- Entrance hall with cloak storage
- · Open-plan kitchen, living & dining room
- State-of-the-art kitchen design
- Master bedroom with built-in wardrobe
- · Second double bedroom with wardrobe
- High-spec 3pc family bathroom
- Vaulted ceilings



#### **GROUND FLOOR**

**Lounge** 4.5m x 3.2m (14.7 x 10.5 ft)

### Kitchen

3.1m x 3.2m (10.1 x 10.5 ft)

3.5m x 2.3m (11.1 x 7.5 ft)

#### Bathroom

2.2m x 2.2m (7.2 x 7.2 ft)

#### Bedroom 1

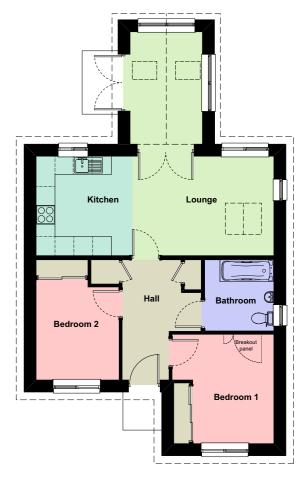
3.5m x 3.2m (11.1 x 10.5 ft)

### Bedroom 2

3.2m x 2.7m (10.5 x 8.8 ft)

N.B. Room Sizes Exclude Wardrobes

Gross floor area: 70m2 (753ft2)



Kirkmichael



#### **GROUND FLOOR**

Kitchen / Dining

4.7m x 3.5m (15.6 x 11.5 ft)

4.7m x 3.3m (15.6 x 10.9 ft)

Bathroom

2.5m x 2.0m (8.2 x 6.5 ft)

Bedroom 1

3.6m x 3.2m (11.7 x 10.5 ft)

Bedroom 2

3.5m x 3.5m (11.5 x 11.5 ft)

N.B. Room Sizes Exclude Wardrobes



#### Gross floor area: 76.5m<sup>2</sup> (823.4ft<sup>2</sup>)

### Moray

#### **GROUND FLOOR**

Kitchen / Dining

4.7m x 3.5m (15.6 x 11.5 ft)

Lounge

4.7m x 3.3m (15.6 x 10.9 ft)

Sunroom

2.3m x 3.5m (7.5 x 11.7 ft)

Bathroom

2.5m x 2.0m (8.2 x 6.5 ft)

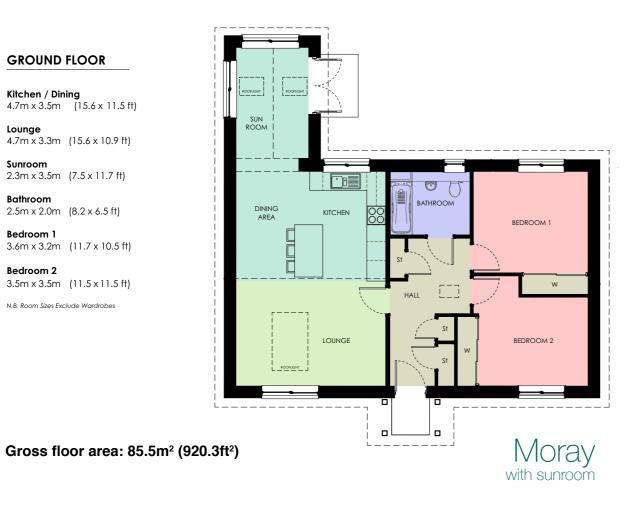
Bedroom 1

3.6m x 3.2m (11.7 x 10.5 ft)

Bedroom 2

3.5m x 3.5m (11.5 x 11.5 ft)

N.B. Room Sizes Exclude Wardrobes



#### **External features**

#### Internal features

#### Services



amed after the ancient Pitcrocknie Stone which forms a feature within the development, Pitcrocknie village occupies 140 acres, with 60 acres comprising the residential village which will when fully completed encompass 200 or more houses, a 60-bed state-of-the-art care home specialising in Dementia care, a 9 hole golf course, commercial/office units, extensive walking/buggy paths, communal gardens, woodlands, a regenerated "Back Burn" feature, and ponds.

Located on the site of the former Glenisla Golf Course, owned by Glenisla Developments Ltd, the remaining 9 holes of the Glenisla Golf Course are close to and managed by Alyth Golf Course which is open to residents of the Village with membership discounts available. Pitcrocknie Village is a multi-generational residential location with no age restrictions. It features a care home situated on the Northwest boundary of the village, and staff from the facility may be available to provide domiciliary care if required (assisted living but subject to agreement with the care provider/operator). It is surrounded by picturesque countryside, harbouring a wealth of idyllic walks and outdoor opportunities.

The area provides a highly sought-after, peaceful, yet well-connected rural lifestyle. From the development, it is a reasonably short walk to the amenities in the village of Alyth and it is also within easy driving distance to Blairgowrie, Forfar, Dundee, and Perth, where a wide range of shopping, leisure, and cultural facilities can be enjoyed. The nearby twin Burgh of Blairgowrie and Rattray is approximately six miles from the development (roughly ten minutes by car), providing excellent amenities for all your daily needs. Popular with anglers, walkers, and golf enthusiasts, Blairgowrie is also the starting point for the 60-mile circular Cateran Trail and it is the gateway to Glenshee, affording access to year-round sports facilities including skiing, mountain biking, abseiling, and paragliding. Pitcrocknie Village lies close to major road links connecting to Perth, Dundee, and further afield.



# THE LOCATION

Providing the best of two worlds

itcrocknie village is an exclusive community that offers a sought-after rural lifestyle, conveniently on the outskirts of the historic town of Alyth. Providing the best of two worlds, it is surrounded by beautiful open countryside ensuring a peaceful and highly scenic setting that offers a true sense of seclusion, whilst still being very well-connected to the town's essential amenities and services.

Neighbouring Alyth, being just half a mile away, can be easily reached whether by car, bicycle, or on foot — either way, it is a lovely journey flanked by leafy green views and vibrant farmland. In the town, there are excellent local amenities to enjoy, including a convenience store and independent retailers, a choice of cafés and eateries, a bakery, a museum, and a post office. Alyth is also home to two churches and a medical centre. Incorporating a tranquil burn and listed Georgian buildings, Alyth is a lovely place to wander and explore. Further amenities, leisure facilities, and major supermarkets are available in the nearby twin burgh of Blairgowrie and Rattray as well, which is just a 15-minute car journey away, catering to your every shopping needs. Plus, Dundee and Perth can both be reached in approximately 30 minutes by car, placing a wide range of high-street retailers and cultural facilities at your disposal - perfect for professionals who seek a quieter pace of life, yet still wish to be within commuting distance of the major cities for work purposes. In addition to the convenience of nearby amenities, Pitcrocknie Village also boasts a highly picturesque setting that is ideal for outdoor enthusiasts and families.







## **ALYTH** BLAIRGOWRIE Alyth United Football Club Alyth Golf Clu Alyth Primary **COUPAR ANGUS** Alyth Health Centre BURRELTON BALLUMBIE LIFF DUNDEE ABERNYTE **BROUGHTY FERRY** LUNCARTY BALBEGGIE **NEWPORT-ON-TAY** INCHTURE SCONE PERTH ERROL KILMANY LEUCHARS **ST MADOES**

# 16 MILES **FROM** DUNDEE **AND 19** MILES FROM **PERTH**

itcrocknie Village is situated at the picturesque historic market town of Alyth adjacent to Blairgowrie, Perthshire. As well as enjoying a beautiful rural location, it's only 30 minutes commuting distance from the major cities of Dundee and Perth which offer a wide range of amenities and tourist attractions.

The village at maturity in about 4 years time will comprise over 200 houses, mostly bungalows, a high spec 60 bed care home specialising in Dementia care and operated by a UK top 20 healthcare operator, the highly respected 9 hole Glenisla Golf Course, some business/leisure units, and all set on 140 acres of woodlands, landscaped communal areas and walking/cycling paths.

In time, Pitcrocknie will enjoy it's own village council identity, and is ideal for residents of all ages including "downsizers", families and first time buyers. The general location is highly sought after offering an abundance of tourist attractions including castles and wildlife areas, a golfing paradise with numerous first class courses within short distances (including St Andrews and Carnoustie), and all of the amenities offered by the nearby cities. The village is popular with the retired and elderly due to the peace, tranquillity and nature, but with all of the required amenities nearby. The care home and commercial/leisure units will also become important features of the village as it matures over a short timescale.



Whitehall House, 33 Yeaman Shore Dundee, DD1 4BJ, United Kingdom

01382 200099

www.thorntons-property.co.uk newhomes@thorntons-law.co.uk

The floor plans, photography, lifestyle images, CGI images, specification and dimensions included in this brochure are intended to portray a fair representation of the properties but cannot be guaranteed to be exact. Whilst every effort has been made to ensure the accuracy of these details, the developer reserves the right to implement any required alterations without prior notice. Any alterations will be of equal quality to those listed and consequently these particulars and the contents thereof do not form or constitute a representative warranty, or part of any contract.

While these Sales Particulars are believed to be correct, their accuracy is not warranted and they do not form any part of any contract. All sizes are approximate.