Woodside Park N12 Barnet



# First time buyer? We offer pockets of hope

The joy of homeownership is within your reach. At Woodside Park N12, we've built 86 energy-efficient homes for first time buyers to be sold at a 20% discount to the market price. Each one-bedroom apartment is cleverly designed to make the best use of space, and communal rooftop gardens encourage a sense of community.

To be eligible to purchase, your current home or work address and household income must meet our eligibility guidelines, detailed on page 72. Not much to ask for a discount worth tens of thousands of pounds.




CGI is indicative and for illustrative purposes only

Pocket Living
Tower House
10 Southampton Street
London

T 020 7291 3683 W pocketliving.com






# **Buy buy Generation Rent**

Say goodbye to renting and hello to owning your own home in Barnet. Rent can take up to a third of a young person's income, yet it's not a long-term investment. Buy a Pocket home at Woodside Park N12 and you'll own 100% (not just a share) of your own home. Your own private space, to keep as long as you like.

It's worth noting, too, that our buyers generally find that the monthly cost of buying is the same, or less, than the cost of renting. So buy buy Generation Rent.





# You're making this city... get something back

You're one of the many, many people who make London tick. You've chosen this great city as the place to build your career, meet friends and partners and experience a vibrant urban lifestyle. You're a 'city maker', a member of the dynamic force powering the capital's vitality and creativity.

Day by day, week by week, you contribute to our city in so many ways. Not just through your regular work, but also by supporting local shops, bars, venues and restaurants. You energise the local economy and enliven your neighbourhood.

Quite possibly, you'd like to put down roots, to own a stake in your community. Your own home. You give a lot to this city and it's time you got something back. Which is where we come in.





# What are the neighbours like? Actually, they're just like you

There's a sense of togetherness within Pocket developments, encouraged by the common experiences of our residents. They're all like-minded people, and they generally share similar interests and aspirations.

The design of our developments also fosters a reassuring sense of community spirit. At Woodside Park N12, residents can meet for a coffee or weekend drinks on the landscaped rooftop gardens, where shared allotment beds are on hand to grow fruit and veg or use the exercise space for morning sun salutations. Communal space at ground level offers another opportunity to get together.

Our efforts to create a sense of community begin before we hand over the keys, when we host a welcome event for residents so they can get to know each other.

Later, when everyone's settled in, we help them set up a Residents' Management Company to decide how the building should be run. Actually, 'building' is the wrong word. It's a community.

Many developers invest in property. We invest in communities.



Residents welcome event at Gardner Close E11



# You only get one chance to be a first time buyer. So get it right

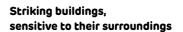
Buying a one-bedroom Pocket home at Woodside Park N12 could be an extremely smart move. Not only will you obtain a discount of 20%, you'll also own 100% of your home from the day you move in. We believe in complete ownership, not shared ownership.

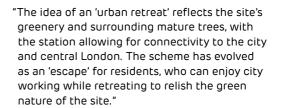
We also understand that the process of buying your first home can seem quite complex and daunting, so we've developed a step-by-step system to steer you through the various stages, from choosing your apartment to picking up the keys to your own front door. You're in good hands. Pocket Living has been helping middle income 'city makers' become homeowners in London since 2005.

Visit our website to find out more and view videos featuring Pocket homeowners, as they explain how they climbed onto the housing ladder and stepped into their first home.

Their sense of exhilaration and joy shines through.







## HTA Design, Woodside Park Architects

The appearance of the two Woodside Park N12 buildings reflects the facade of the nearby St Barnabas church residential conversion, a beautiful locally listed building. With a similar height and scale as the church, they feature red and pink brick detailing and a contemporary version of the church's vertical buttresses. The woodland setting of the development is also highlighted by rows of new trees and clusters of as many existing trees as possible.

To further exploit their unique location, the east/west aspect of the two buildings makes the most of the morning and evening sunlight, helping to create light and bright apartments. This is especially true of the 22 homes at the corners of buildings, as they benefit from a dual aspect.

The architectural style echoes the suburban nature of the site, which contains dense foliage and tree cover to form a secret garden that hides and shields the two buildings to create an 'urban retreat' from the city.

Designed by award-winning architects HTA Design, each high-quality apartment makes the best use of every square metre. Across the two five-storey buildings, there are 86 Pocket homes, each one cleverly designed to maximise the feeling of space and create a homely, efficient environment.



# The privacy of your own home. The buzz of a community

Owners of Pocket homes often develop a close bond with their fellow residents. We encourage this togetherness by creating areas where neighbours can exercise, meet and get to know each other.

At Woodside Park N12, the shared spaces include two landscaped roof terraces with bench seats, raised planting areas, pergolas and an area for exercise and wellness. At ground level, between the two buildings, a communal courtyard provides space to meet and share experiences.

Shared allotment beds add to the sense of community, along with a garden planted with shrubs, perennials, grasses, ferns and ornamental trees. Seats are in and amongst the foliage.







# Interior Overview

## Every essential, plus a blank canvas

With a focus on high-quality craftsmanship, the Pocket apartment interiors are designed to match modern city makers' lifestyles. Think of the open-plan living space as a blank canvas, a chance to impose your personality. We've seen homes painted green, blue, pink and orange, wallpaper of all styles, chandeliers, Moroccan rugs and Spanish tiling. We've noted scarlet velvet sofas, art that defies description and interiors with more plants than furniture. This is your chance to make your home yours.

As a basis, each home has integrated lighting, a built-in storage cupboard, a living, dining and kitchen space with a modern worktop, stone composite sink, an oven and hob, an extractor fan and a fridge with a freezer compartment. The bedroom has space for a double bed, a pair of bedside cabinets and a wardrobe. The sleek wet room lined with large format tiles has a walk-in shower. The windows are extra wide to let light flood in, and there's a single floor finish to unify the space throughout the apartment.

Images of a typical Pocket home at Sail Street

Overview

Residents' facilities and communal areas

 Two communal rooftop terraces (one for each block), which include hard and soft landscaping, bench seating, cafe tables, allotment planters and flexible exercise/yoga space

- Post box area in shared lobby to each block
- Residential fire alarm
- Secure internal bicycle storage

Kitchen

- Fully-fitted handled kitchen by Krieder
- Laminate worktop and upstand
- Granite composite sink with drainer
- Built-in Beko appliances
- Ceramic hob with stainless steel splashback
- Undercounter fridge with freezer compartment
- Under-oven drawer
- Extractor hood
- LED downlighters under cabinet
- Plumbing and wiring provided for dishwasher\*

Shower Room

- Stylish wet room with walk in shower and fixed glass shower scree.
- Ceramics suite by Geberit (WC pan + wash hand basin); hand shower, taps, shower mixer by Hansgrohe (chrome effect)
- Corian vanity top and upstand
- Decorative IP rated chrome effect wall light
- Classic straight electric heated towel rail
- Mirror above sink

Floor finishes

- Luxury timber effect wide plank flooring to the kitchen, living, bedroom and entrance area
- Large format porcelain floor tiles to wet room with tiled upstand

Electrical and heating

- Wiring for Sky+/Sky Q, BT telephone and BT Openreach Fibre (subscription required)
- Dimmable downlights to bedroom and living room
- Downlighting to hallway, kitchen, living room and wet room
- Digital heating control with panel radiators
- Video entry system
- Power points provided throughout
- USB ports within bedroom wall sockets

Images of a typical Pocket home at Sail Street



# **Utility Cupboard**

- Heat Interface Unit (HIU) connected from a centralised boiler to deliver heating and hot water
- Mechanical Ventilation with Heat Recovery (MVHR) unit
- Consumer unit for electrics
- Plumbing and wiring for washing machine
- Connection boxes for broadband and telephone

#### Security and peace of mind

- 10 year Premier Guarantee building warranty
- On-site CCTV
- 24 month defects warranty cover
- Designed to Secured by Design standards

#### Sustainable features

- Solar panels contribute to the power supply to communal areas
- Energy efficient integrated LED downlights
- Double or triple glazed windows\*
- Soft landscaping providing ecology benefits
- Timber kitchen furniture is sourced from responsibly managed forestry
- Corian bathroom vanity top is hygienic, renewable and repairable
- EcoSmart shower technology requires 60% less water than conventional shower products
- Biodiverse brown roof area

#### General build

- Traditional reinforced concreted frame structure
- Steel framing system (SFS) and facing concrete facade
- Double or triple glazed composite windows by Velfac\*





# An urban retreat. A sustainable lifestyle

Like all Pocket Living apartments, the homes at Woodside Park N12 are designed to be eco-friendly. Well-insulated to retain heat, they minimise day-to-day energy costs. They also maximise the power of the sun, as the floor-to-ceiling windows allow daylight to flood in.

To encourage sustainable travel, the development is car-free. Each apartment has a covered bike storage space, and there are spaces for visitors' bikes. As for public transport, Woodside Park tube station, on the Northern Line, is just a minute away, and bus routes connect residents to North Finchley and Mill Hill.

Adding to the development's green credentials, the homes are built on an under-used urban brownfield site, a move that helps to protect London's Green Belt.







# Step outside... it's leafy and lively

Country peace. City pace. The Woodside Park urban retreat is perfectly placed to enjoy both. You'll find wildlife and nightlife, rural pubs and urban coffee shops, casual eateries and smart restaurants, along with bustling venues for sport, exercise, dance and theatre.

Finchley Lawn Tennis Club welcomes all players with no joining fees. Less strenuous, but no less welcoming, the Tally Ho and the Griffin are traditional local pubs serving real ales, craft beers and generous portions of pub grub. Or try a pint of Hasty at The Bohemia brewpub. For special dining occasions, visit Sofalino for typical Italian dishes such as Vitello Milanese and Fettucine al Funghi, or head up to The Orange Tree for a tempting menu featuring British classics and Mediterranean-inspired dishes.

Back home, you may decide to decorate your walls with a favourite photo or piece of art... the local Picture Factory, with over a thousand mouldings to choose from, should have exactly the right frame.



















#### Culture thrives. Nature blossoms

As a homeowner at Woodside Park N12, you'll have many off-duty options. Learn hip-hop or the Argentine tango at the AV dance studio. Or wander through Woodbridge Nature Reserve, a haven for wildlife. Take your seat for a show or comedy spot at the Arts Depot. Or spread out a picnic with friends at the nearby wildflower meadow. Culture or country? At Woodside Park N12, both are close by.

The Arts Depot is an award-winning cultural hub with two theatres, a 'creative research lab', drama, dance and art studios and an art gallery. Catch critically acclaimed fringe premieres and Soho Theatre productions. Or venture into the Moonlight Cabaret Club, hosted by beloved cabaret artiste Chastity Belt. Cafe culture is never far away. Dip into the Holybella artisan coffee house and savour an expertly crafted drink... a Merry Berry smoothie with a Veggie Sourdough Club at lunchtime and a slice of cake to take home.





# Restaurants, Bars & Cafés

The Bohemia	01
Tally Ho	02
Holybella	03
Ai Sushi	04
Riviera	05
La Genoise Café	06
Vero Caffé	07
Oak Caffe	08
The Griffin	09
The French Market	10
Em's Coffee	11
Sofalino	12
Mala Indian Brasserie	13
Orange Tree Totteridge	14
Gokyuzu Restaurant	15

#### Culture

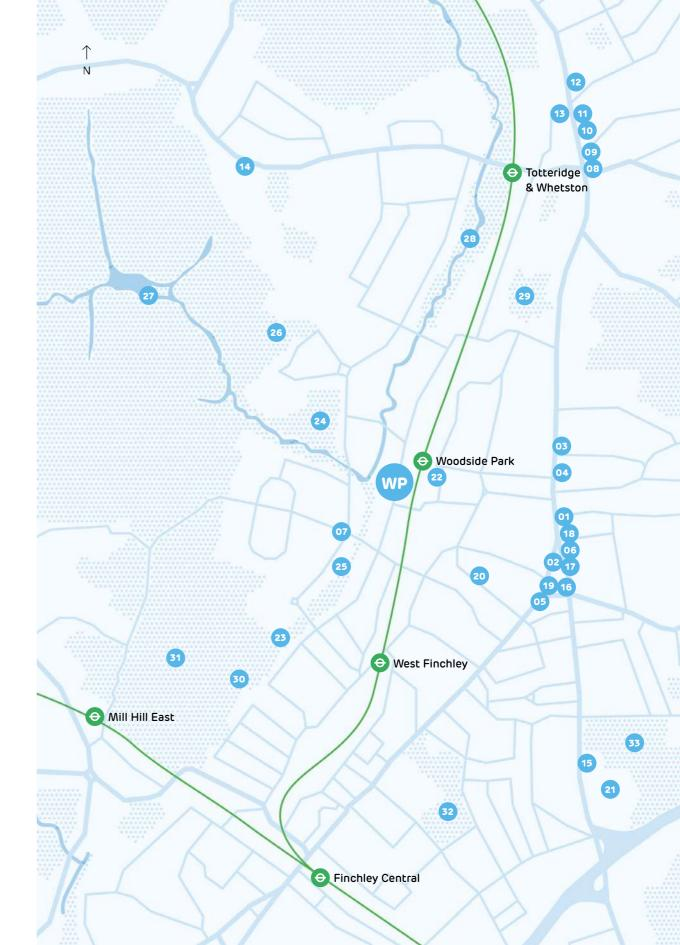
Artsdepot	16
The Green Room London	17
RSPCA Shop	18
Pure Gym	19
The Picture Factory	20
Finchley Lido Leisure Centre	21
Woodside Park United Synagogue	22
Finchley Lawn Tennis Club	23

# Parks / Greenspaces

The Woodside Park Club	24
Riverside Walk	25
Woodridge Nature Reserve	26
Darland Lake Nature Reserve	27
Whetstone Stray	28
Swan Lane Open Space	29
Dollis Valley Greenwalk	30
Finchley Golf Club	31
Victoria Park	32
Glebelands Local Nature Reserve	33

# **Attractions**

Coffee shops, pubs and assorted eateries serving dishes from around the world will tempt you to leave your comfortable Pocket home, (although drinks with your neighbours up on one of the two roof gardens may be a welcome alternative). For a dose of retail therapy, take a stroll to the local shops along North Finchley High Road – the eclectic charity shops are always good for a rummage. For greenery, head to nearby Woodside Nature Reserve or take four stops on the tube to Hampstead Heath. If you're feeling energetic, a walk of less than a mile will land you in the Heath.



**Travel Time\*** 

1 min walk

30 min bus

6 min walk

36 min bus

Kentish Town     Camden Town     Euston     King's Cross St Pancras     Tottenham Court Road     Waterloo     London Bridge	· 15 min train · 18 min train · 20 min train · 23 min train · 27 min train
Buses 383 Woodside Park (Stop L) — Barnet	
263 Ravensdale Avenue (Stop B) — Barnet Hospital —	
326 Sussex Ring (SR)  — Brent Cross	
221 Sussex Ring (SR)	6 min walk

Underground - Northern Line

Woodside Park -

Edgware

Woodgreen

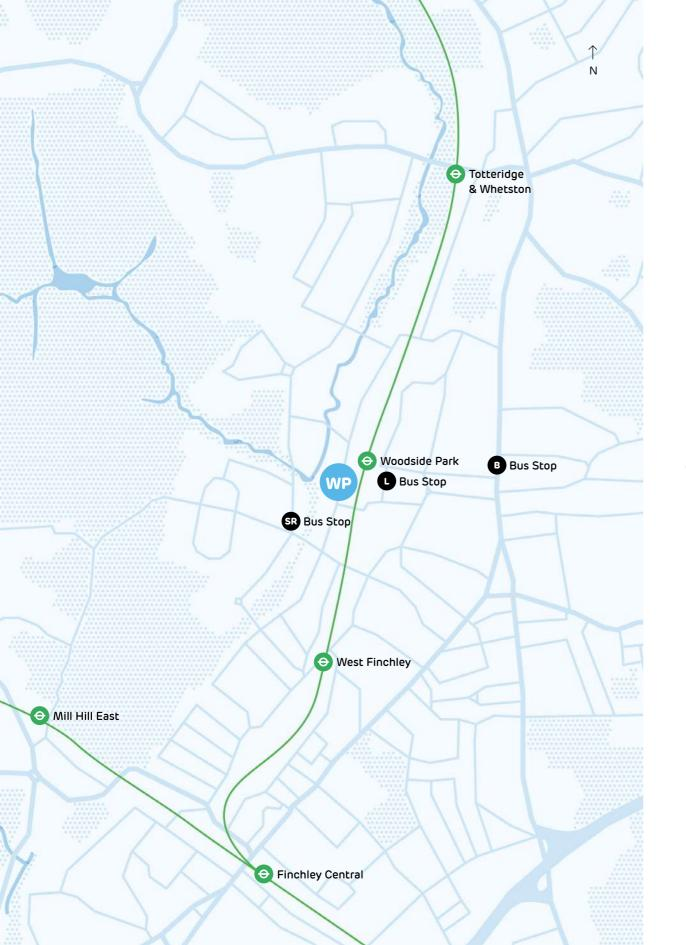
221 Sussex Ring (SR)

\*Walking distances are from the Woodside Park development. Train and bus times are the travel time from the transport link they fall under. Journey times taken from Google Maps.

Woodside Park N12 is a car-free development and homeowners will not be able to apply for a parking permit.

#### Transport Links

Woodside Park tube station, on the Northern Line, is literally on your doorstep. Take a southbound train to reach Kentish Town, with its live music venues, in just 13 minutes and Camden Town, with its clubs and bars, in 15 minutes. The journey to central London's King's Cross St Pancras takes a mere 20 minutes and the tube will take you direct to Tottenham Court Road, at the end of Oxford Street, in 23 minutes. Bus route 383, with a stop outside Woodside Park station, is just one stop to North Finchley High Road in one direction and Tally Ho Corner in the other. This bus will also take you to Barnet High Street.



# Floorplans

Site Location
Woodside Park

voodside Park I12 7EE

Site Plan	40
Floorplates Levels Ground – Floor 5	42
Floorplans	50
How to book a viewing	72
How to buy	73
Contact information	74

- Communal Walkway
- Lifts
- CCTV
- Bike Store
- Refuse
- Plant Room
- Greenery
- Seating
- Disabled Parking Spaces

\_ **\_** \_ 3m Fence

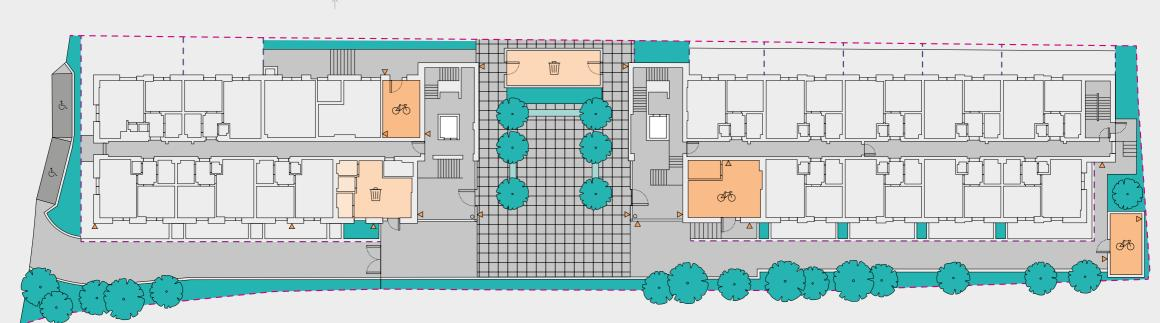
\_ \_ \_ 1.8m Fence

\_ \_ \_ 1.1m Railing

 $\leftarrow$  Railway ightarrow

Block A Block B

Northen Line



 $\leftarrow$  Railway ightarrow

Pocket Apartment

Private Terrace

Communal Walkway

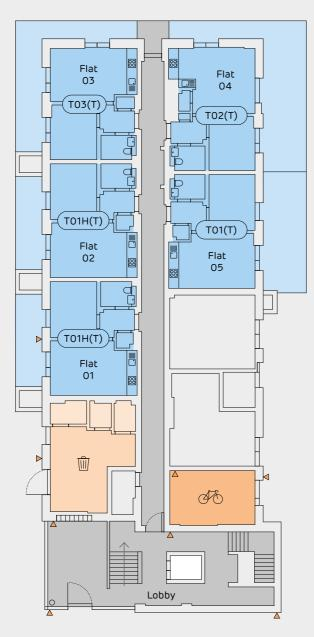
Lifts

CCTV

Bike Store

Refuse

Plant Room

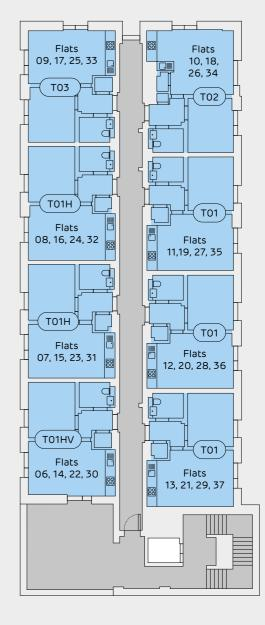




Pocket Apartment

Communal Walkway

Lifts



Lifts

CCTV

Greenery

Allotment Area

Seating & Tables

Yoga Activity Area

Solar Panels

 $\leftarrow \mathsf{Railway} \rightarrow$ 

Communal Walkway

 $\leftarrow$  Railway  $\rightarrow$ 

Pocket Apartment

Communal Walkway

Private Terrace

Lifts

CCTV

Ground floor level varies, please ask

for more details.

your Sales Consultant

Bike Store

Ø 150

Flat

09

Flat

08

T06(T)

Flat

07

T06(T)

T04V(T)

Flat

06

T06(T)

(T06H(T)

Flat 02 (T06H(T)

4 Ъ

Lobby

Flat 01

Flat 03 T06H(T)

Flat 04

(T06H(T))= 

Flat 05 T04(T)

Stairs to Upper Level

Flat

19

T05V

Flat

18

Flat

17

Flat

16

T06

T04V

Flat

15

T06

T06

Woodside Park

 $\leftarrow$  Railway ightarrow

Pocket Apartment

Communal Walkway

Lifts

CCTV

Stairs to Lower Level

Flat

10

=(то6н)

Flat

11

(T06H)

Flat

12

Flat

13

Flat

14

T04

то6н):

то6н)

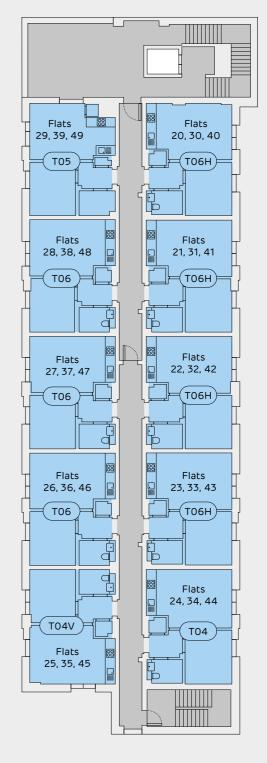
B

 $\leftarrow$  Railway ightarrow

Pocket Apartment

Communal Walkway

Lifts



Z

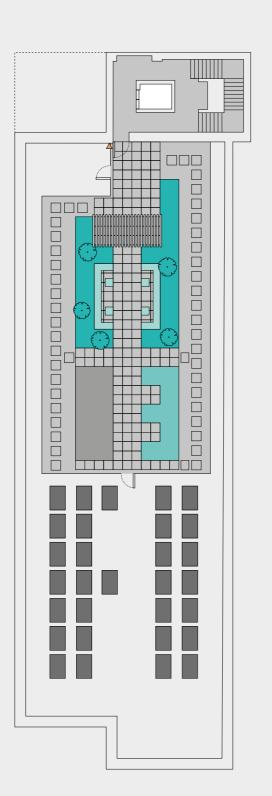
Andeide Park

16




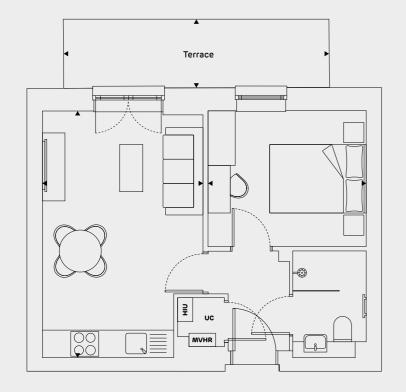


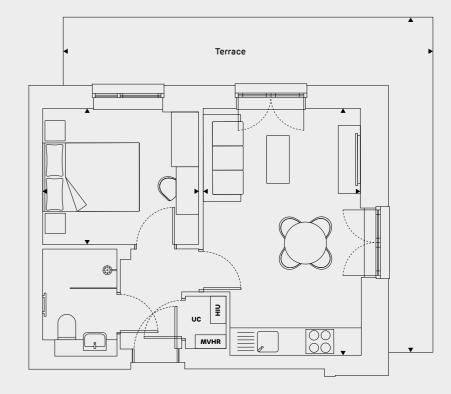
- Communal Roof Terrace
- Lifts
- CCTV
- Greenery
- Allotment Area
- Seating & Tables
- Yoga Activity Area
- Solar Panels



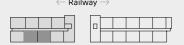








# Ground Floor

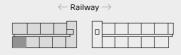


Flats 01, 02

Gross Internal Area
413 sqft — 38.39 sqm
Living/Dining/Kitchen
11'7" x 17'11" — 3.55 x 5.45 m
Bedroom
11'5" x 9'10" — 3.50 x 3.00 m
Terrace
19'3" x 4'11" — 5.88 x 1.50 m

Heat Interface Unit **HIU**Mechanical Ventilation Heat Recovery Unit **MVHR**Utility Cupboard is marked as **UC** 

## Ground Floor

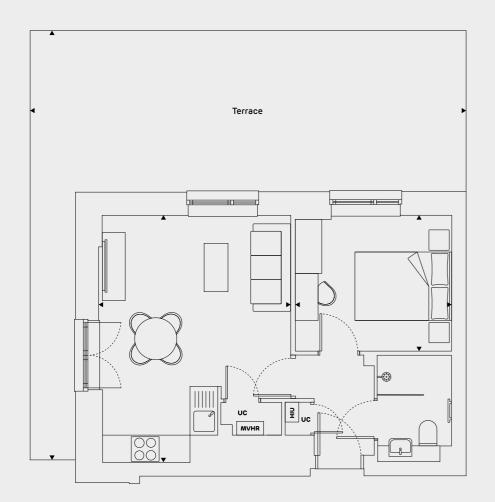


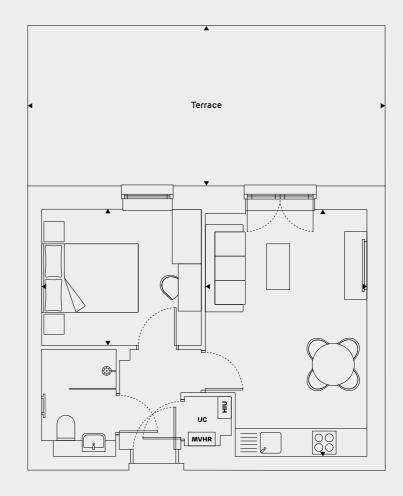
Flat 03 Gross Internal Area
408 sqft — 37.91 sqm
Living/Dining/Kitchen
11'5" x 17'10" — 3.48 x 5.45 m
Bedroom
11'3" x 9'10" — 3.43 x 3.00 m
Terrace
26'8" x 24'3" — 8.14 x 7.40 m

Flat Type T02(T)

Floorplans Block A

Flat Type TO1(T)





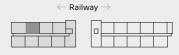
Ground Floor

Flat 04

Gross Internal Area 433 sqft — 40.26 sqm Living/Dining/Kitchen 13'11" x 17'11" — 4.24 x 5.45 m Bedroom 11'3" x 9'10" — 3.43 x 3.00 m Terrace 30'10" x 30'11" — 9.40 x 9.44 m

Heat Interface Unit **HIU** Mechanical Ventilation Heat Recovery Unit MVHR Utility Cupboard is marked as **UC** 

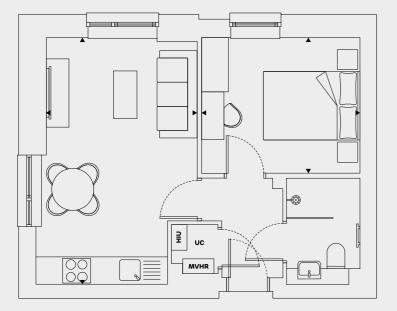
Ground Floor

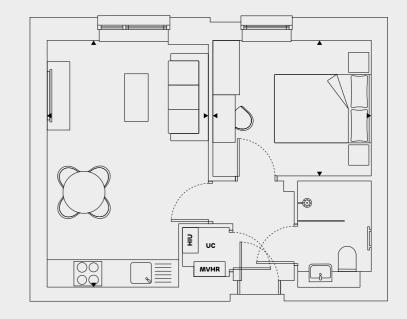


Flat 05

Gross Internal Area 413 sqft — 38.39 sqm Living/Dining/Kitchen 11'7" x 17'11" — 3.55 x 5.45 m Bedroom 11'5" x 9'10" — 3.50 x 3.00 m Terrace 24'8" x 11'5" — 7.51 x 3.48 m

Heat Interface Unit **HIU** Mechanical Ventilation Heat Recovery Unit MVHR Utility Cupboard is marked as **UC** 





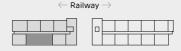


Flats 06, 14, 22, 30 Gross Internal Area 411 sqft - 38.26 sqm Living/Dining/Kitchen 11'4" x 17'10" - 3.46 x 5.40 m Bedroom 11'6" x 9'10" - 3.50 x 3.00 m

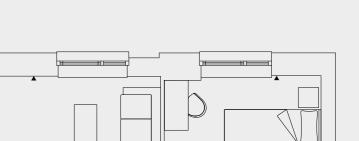
# Floors 01-04

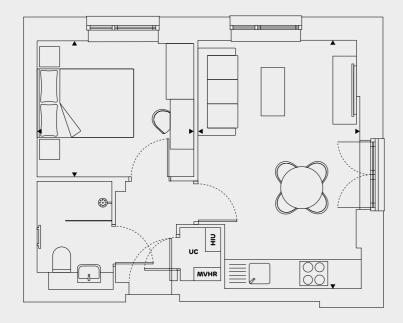
Floorplans

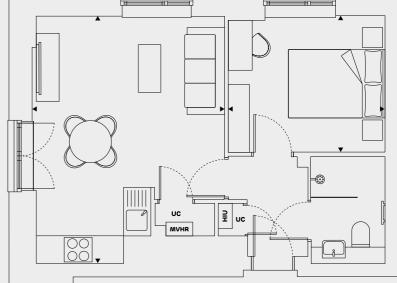
Block A



Flats 07, 08, 15, 16, 23, 24, 31, 32 Gross Internal Area
413 sqft — 38.39 sqm
Living/Dining/Kitchen
11'8" x 17'10" — 3.55 x 5.45 m
Bedroom
11'6" x 9'10" — 3.50 x 3.00 m







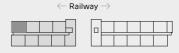
Flats 09, 17, 25, 33

Gross Internal Area 408 sqft — 37.99 sqm Living/Dining/Kitchen 11'8" x 17'10" — 3.56 x 5.45 m Bedroom 11'3" x 9'10" — 3.43 x 3.00 m

Floors 01-04

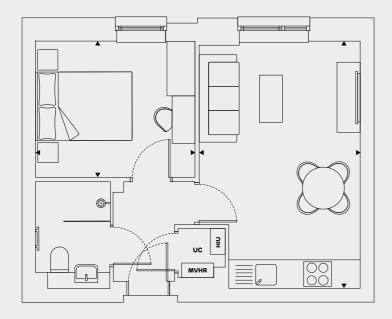
Floorplans

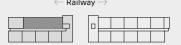
Block A



Flats 10, 18, 26, 34

Gross Internal Area 433 sqft — 40.26 sqm Living/Dining/Kitchen 13'11" x 17'10" — 4.24 x 5.45 m Bedroom 11'3" x 9'10" — 3.43 x 3.00 m



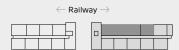


Flats 11, 12, 13, 19, 20, 21, 27, 28, 29, 35, 36, 37 Gross Internal Area
413 sqft — 38.39 sqm
Living/Dining/Kitchen
11'8" x 17'10" — 3.55 x 5.45 m
Bedroom
11'6" x 9'10" — 3.50 x 3.00 m

Heat Interface Unit **HIU**Mechanical Ventilation Heat Recovery Unit **MVHR**Utility Cupboard is marked as **UC** 

# Floorplans Block B

# Ground Floor



Gross Internal Area 413 sqft 38.40 sqm

Flat Type T06H(T)

Living/Dining/Kitchen 12'0" x 17'10" 3.65 x 5.45 m

Floor Flat Numbers:

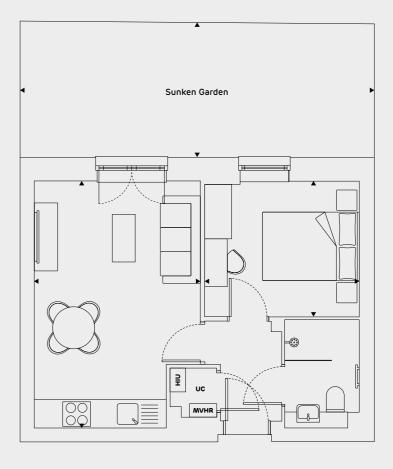
GF 01, 02, 03, 04 Bedroom 1 11'2" x 9'10" 3.40 x 3.00 m

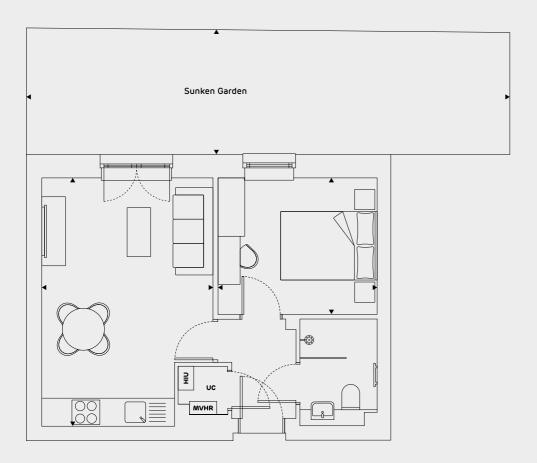
Flat 01 Terrace 23'2" x 10'0" 7.05 x 3.05 m

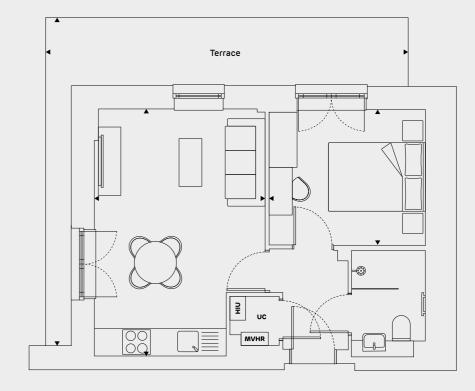
Flat 02 Terrace 24'3" x 9'8" 7.40 x 2.94 m

Flat 03 Terrace 24'3" x 9'6" 7.40 x 2.90 m

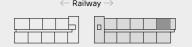
Flat 04 Terrace 24'3" x 9'3" 7.40 x 2.82 m







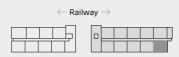
Ground Floor



Flat 05 Gross Internal Area
422 sqft — 39.23 sqm
Living/Dining/Kitchen
12'4" x 17'10" — 3.75 x 5.45 m
Bedroom
11'3" x 9'10" — 3.43 x 3.00 m
Terrace
34'2" x 9'1" — 10.43 x 2.76 m

Heat Interface Unit **HIU**Mechanical Ventilation Heat Recovery Unit **MVHR**Utility Cupboard is marked as **UC** 

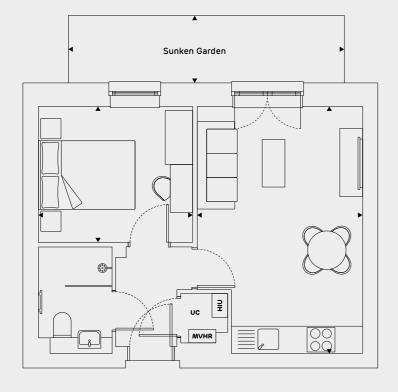
Ground Floor

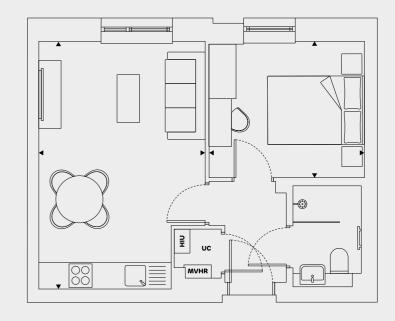


Flat 06 Gross Internal Area
420 sqft — 39.09 sqm
Living/Dining/Kitchen
12'4" x 17'10" — 3.75 x 5.45 m
Bedroom
11'3" x 9'10" — 3.43 x 3.00 m

Terrace

26'2" x 23'9" — 7.99 x 7.23 m





# Ground Floor



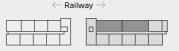
Flats 07, 08, 09 Gross Internal Area
413 sqft — 38.40 sqm
Living/Dining/Kitchen
12'0" x 17'10" — 3.65 x 5.45 m
Bedroom
11'2" x 9'10" — 3.40 x 3.00 m
Terrace
19'11" x 4'11" — 6.08 x 1.50 m

Heat Interface Unit **HIU**Mechanical Ventilation Heat Recovery Unit **MVHR**Utility Cupboard is marked as **UC** 

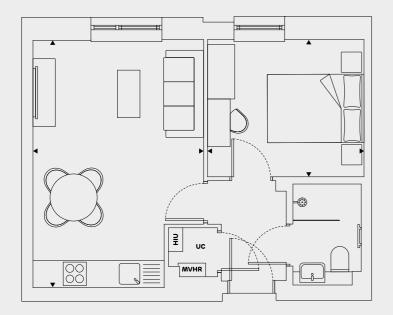
## Floors 01-04

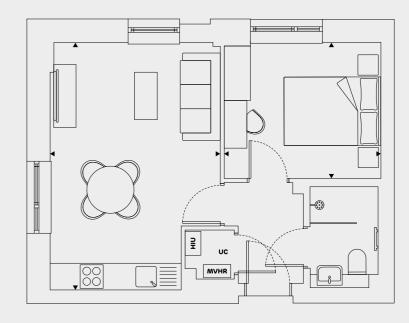
Floorplans

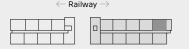
Block B



Flats 10, 11, 12, 13, 20, 21, 22, 23, 30, 31, 32, 33, 40, 41, 42, 43 Gross Internal Area 413 sqft - 38.40 sqm Living/Dining/Kitchen 12'0" x 17'10" - 3.65 x 5.45 m Bedroom 11'2" x 9'10" - 3.40 x 3.00 m

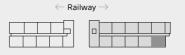






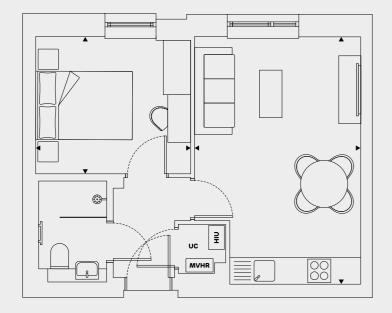
Flats 14, 24, 34, 44 Gross Internal Area
422 sqft — 39.23 sqm
Living/Dining/Kitchen
12'4" x 17'10" — 3.75 x 5.45 m
Bedroom
11'3" x 9'10" — 3.43 x 3.00 m

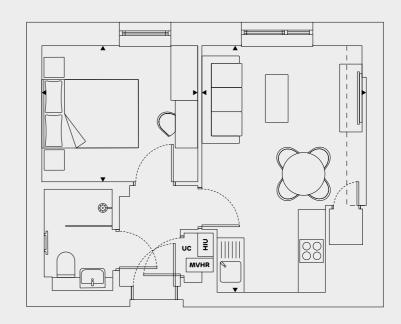
# Floors 01-04

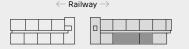


Flats 15, 25, 35, 45 Gross Internal Area 420 sqft — 39.09 sqm Living/Dining/Kitchen 12'4" x 17'10" —  $3.75 \times 5.45 \text{ m}$  Bedroom 11'3" x 9'10" —  $3.43 \times 3.00 \text{ m}$ 



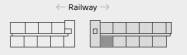




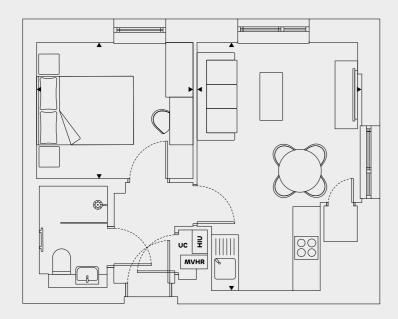


Flats 16, 17, 18, 26, 27, 28, 36, 37, 38, 46, 47, 48 Gross Internal Area
413 sqft — 38.40 sqm
Living/Dining/Kitchen
12'0" x 17'10" — 3.65 x 5.45 m
Bedroom
11'2" x 9'10" — 3.40 x 3.00 m

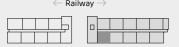
Floor 01



Flat 19 Gross Internal Area
403 sqft — 37.50 sqm
Living/Dining/Kitchen
11'10" x 17'10" — 3.62 x 5.45 m
Bedroom
11'3" x 9'10" — 3.43 x 3.00 m





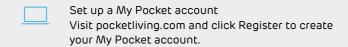


Flats 29, 39, 49 Gross Internal Area
403 sqft — 37.50 sqm
Living/Dining/Kitchen
11'10" x 17'10" — 3.62 x 5.45 m
Bedroom
11'3" x 9'10" — 3.43 x 3.00 m

Heat Interface Unit **HIU**Mechanical Ventilation Heat Recovery Unit **MVHR**Utility Cupboard is marked as **UC** 

# Hoping to get on the housing ladder? Take these steps:

#### How to book a viewing





#### Activate

Activate your account via the link in the email we'll send you. If it doesn't arrive, check your junk folder.



#### Eligibility check

To apply for a one-bedroom home at Woodside Park N12, you can live or work in any London Borough as long as you don't currently own a home and earn less than £90,000 a year.



#### Affordability check

Complete an online affordability assessment with Censeo Financial, our preferred mortgage adviser, to check you can afford a home at Woodside Park N12.



Once you've passed your affordability assessment, you'll be able to book a viewing at our show home via My Pocket. During the viewing, a member of the Pocket team will be on hand to answer your questions.

#### How to buy



If you like what you see at your viewing, visit our website, go to My Pocket and submit an Expression of Interest. You can select up to ten homes.



If we're able to offer you a Pocket home, we'll upload an offer letter into your My Pocket account. This will set out the buying process and ask you to upload various documents into your My Pocket account, pay a reservation fee, meet a mortgage adviser such as Censeo Financial and choose a solicitor. Don't worry, we'll recommend reliable people.



Once we've checked your documents, we'll put a reservation form into your My Pocket account. Sign this form and upload it into your account.



You'll now need to instruct your solicitor and we'll brief Pocket's solicitor to start work on your purchase.



With the help of your mortgage adviser, submit your full mortgage application.



Follow the process as advised by your solicitor and exchange contracts at this stage. You're now legally bound to purchase the apartment and we're legally bound to sell it to you.



When your apartment is ready and your solicitor has completed your purchase, pick up your keys, move in and celebrate being a homeowner in the borough you love.

Pocket Living Tower House 10 Southampton Street London WC2E 7HA

T 020 7291 3683 W pocketliving.com





#### Important notice:

While these particulars and plans are prepared with all due care for the convenience of intending purchasers, the information contained herein is a preliminary guide only. Neither the vendors, nor their agents or any person in their employ has any authority to make or give representation, warranty or guarantee (whether oral or written) in respect of, or in relation to, the development of any part thereof. The computer generated images are created from plan and are indicative only of how the completed buildings will appear. Elevational treatments, doors and windows may differ from that indicated on the plan or the computer generated image. The properties are sold unfurnished. Pocket Living employs a policy of continuous improvement and it reserves the right to alter or amend the specification as necessary and without prior notice. Woodside Park N12 is a marketing name only. Prices, ground rent and estimated service charges are subject to contract. Plans demonstrate the new development layout, please familiarise yourself with the local surrounding area. The kitchen, furniture layouts and dimensions on the floorplans are for guidance only. Dimensions are not intended for carpet sizes, appliance space or items of furniture. Apartment layouts shown here are for approximate measurements only. All measurements may vary within a tolerance of 5%. Please speak to your sales consultant for more details. Information accurate at time of publishing.

