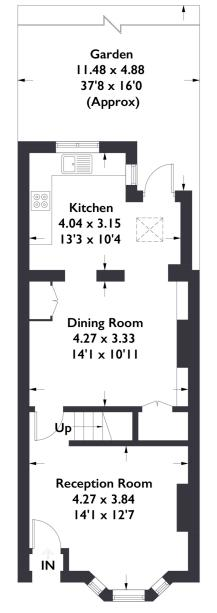


Glenfield Terrace, W13

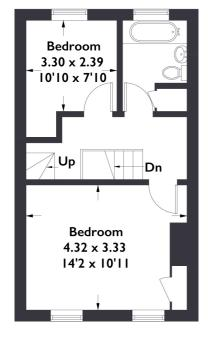
Approximate Gross Internal Area = 108.1 sq m / 1164 sq ft (Including Eaves / Reduced Headroom)

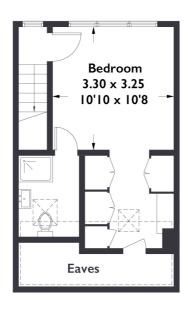












Ground Floor

First Floor

Second Floor

Measured in accordance with RICS Code of Measuring Practice. To be used for identification and guidance purposes only. Whilst every care is taken in the preparation of this plan, please check all dimensions, shapes and compass bearings before making any decisions reliant upon www.london58.com © 2023 hello@london58.com





3 BEDROOM HOUSE

Glenfield Terrace, W13 £800,000

This stunning three bedroom property is arranged over three floors and features stylish designs, an abundance of natural light and a South Facing Garden sunny south facing garden, all whilst being only a stones throw away Extended Into The Loft from convenient transport links and a short walk from both the West Ealing Station (Elizabeth Line) centre of Northfields and Ealing Broadway.

FEATURES

Freehold Three Bedrooms Built In Storage Throughout Two Bathrooms Northfields Station (Piccadilly Line)











3 BEDROOM HOUSE

Glenfield Terrace, W13 £800,000

You are welcomed into a bright reception room full of modern touches and period features.

Through to the dining room and kitchen, this contemporary space offers an attractive finish and a plethora of natural light. The property also boasts a sunny south facing garden with rear access. Under stair storage completes the ground floor. Leading up to the first floor, there are two well-proportioned bedrooms and a large family bathroom. The loft has been tastefully converted into a principal bedroom with ensuite shower-room and an abundance of storage.

Glenfield Terrace is an ideal location for easy access into Northfields, with Lammas and Walpole parks a stones throw away and offering easy access to Ealing Broadway. With the added bonus of being within close proximity of Oaklands Primary School, Ofsted Outstanding Fielding Primary School and Elthorne Park High School. The Elizabeth line at West Ealing station is only a ten minute walk away and Northfield station offers the Piccadilly line for easy access also into central London.





