



- ◆ SEMI DETACHED HOUSE
- **♦** THREE DOUBLE BEDROOMS
- ◆ SCOPE TO DEVELOP (STPP)
- ♦ SECURE DOUBLE GARAGE
- ◆ OFF ROAD PARKING
- ◆ CLOSE TO TOWN CENTRE
- **♦** GAS FIRED HEATING
- SOLE AGENTS

A semi-detached, three bedroom, family home situated within the heart of the Victorian quarter and boasting off road parking as well as a double garage and offering scope for extension (STPP).

## **Property Description**

Grove Road sits within the heart of Wimborne's Victorian quarter, close to Wimborne town centre, with its wealth of shopping and entertainment. The accommodation comprises two reception rooms, kitchen, utility and a shower room to the ground floor. There are three bedrooms and a family bathroom on the first floor and loft room above. The home is positioned on a sympathetic plot and, in our opinion, there is scope for development (STPP). The home benefits from gas fired heating and is double glazed throughout.















## Gardens and Grounds

The front garden is paved and there is a dropped curb which allows off road parking for one vehicle. A garden gate denotes access to the side elevation and in turn the back garden, which widens as you move towards the rear boundary. There is a detached double garage to the rear, which is accessed from Crescent Road and also provides further off road parking.

## Location

Wimborne is a vibrant and thriving market town in East Dorset with a comprehensive mix of shopping facilities, restaurants, and attractions to appeal to everyone. Easily accessed by car from all directions via the A31, A35 and B3081 Wimborne has great public transport links to Bournemouth, Poole and surrounding areas including a comprehensive network of bus routes. Wimborne is immersed in a varied history, preserved and on-show in the c.705 AD Minster Church of Cuthburga with its chained library which is one of only four world-wide. The beautiful twin towers of the Minster provide an elegant backdrop to the town's historic architecture and alongside The Priest's House Museum & Gardens, Wimborne Model Town and the 1930's Art Deco Tivoli theatre, combine to make Wimborne a popular tourist attraction. Wimborne is well served by an excellent range of services for residents including doctors, a local hospital, a pyramid of sought-after schools and strong health and social care. Leisure facilities are well catered for and the town is within easy access to the county's areas of outstanding natural beauty offering miles of bridleways, footpaths and coastal routes to explore.



Size: 1253 sq ft (116.4 sq m)

Heating: Gas fired (Vented) serviced annually

Glazing: Double glazed

Parking: Parking for 1 vehicle & detached double garage

Garden: West facing

Main Services: Electric, water, gas, telephone, drains

Local Authority: Dorset Council

Council Tax Band: C



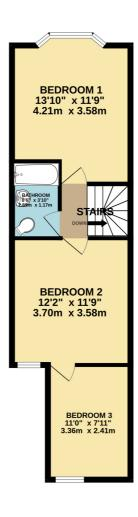


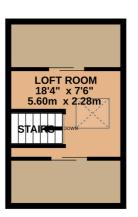


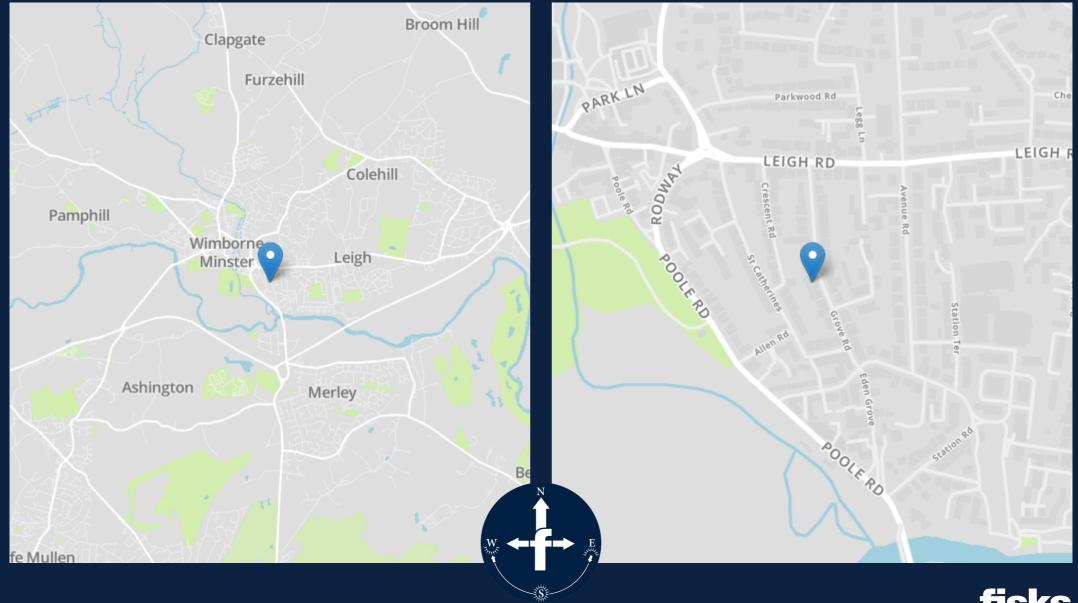














Important notice: Fisks Estate Agents, their clients and any joint agents give notice that 1: They are not authorised to make or give any representations or warranties in relation to the property either here or elsewhere, either on their own behalf or on behalf of their client or otherwise. They assume no responsibility for any statement that m ay be made in these particulars. These particulars do not form part of any offer or contract and must not be relied upon as statements or representations of fact. 2: Any areas, measurements or distances are approximate. The text, photographs and plans are for guidance only and are not necessarily comprehensive. It should not be assumed that the property has all necessary planning, building regulation or other consents and Fisks Estate Agents have not tested any services, equipment or facilities. Purchasers must satisfy them selves by inspection or otherwise.

## fisks

**ESTATE AGENTS CHARTERED SURVEYORS** 12 East Street, Wimborne, Dorset, BH21 1DS www.fisksestateagents.co.uk

01202 880000