

TWO BEDROOM APARTMENT

- REQUIRES REFURBISHMENT
- ♦ LEVEL WALKING DISTANCE TO TOWN CENTRE

A two bedroom retirement apartment requiring modernisation, in the centre of Wimborne within short walking distance to shops, bus routes, theatres and restaurants.

Property Description

A central two bedroom retirement apartment, in need of modernisation, located in the centre of Wimborne with all amenities and shops close by. The flat has access to a communal laundry room.

NB: Please note that this apartment block has no house manager or guest room.

Lease Conditions: 100 years from 1 January 1987.

Half Yearly Ground Rent Paid in Advance: £163.50 = full year total: £327.00.

Gardens and Grounds

Not applicable to this property.

Location

Wimborne is a vibrant and thriving market town in East Dorset with a comprehensive mix of shopping facilities, restaurants, and attractions to appeal to everyone. Easily accessed by car from all directions via the A31, A35 and B3081 Wimborne has great public transport links to Bournemouth, Poole and surrounding areas including a comprehensive network of bus routes. Wimborne is immersed in a varied history, preserved and on-show in the c.705 AD Minster Church of Cuthburga with its chained library which is one of only four world-wide. The beautiful twin towers of the Minster provide an elegant backdrop to the town's historic architecture. The Priest's House Museum and Gardens, Wimborne Model Town dating back over 50 years and its 1930's Art Deco Tivoli theatre all combine to make Wimborne a popular tourist attraction. The Town takes great pride in its appearance and often wins awards for its floral displays. Wimborne is well served by an excellent range of services for residents including doctors, local hospital, a pyramid of sought-after schools and strong health and social care. Leisure facilities are well catered for and the town is within easy access to the county's areas of outstanding natural beauty offering miles of bridleways, footpaths and coastal routes to explore. Wimborne is a popular consideration with prospective buyers looking to relocate to the East Dorset area.

Size:455 sq ft (42.3 sq m) Heating: Electric Glazing: Double glazed Parking: N/A Garden: N/A Local Authority: Dorset Council Council Tax Band: B



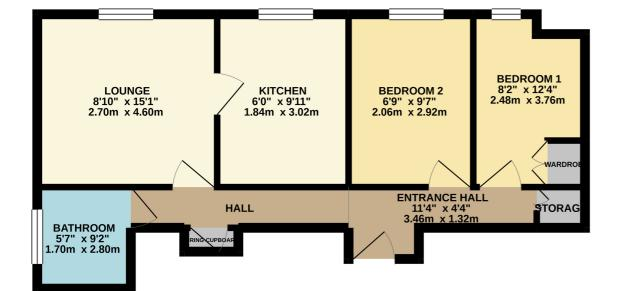








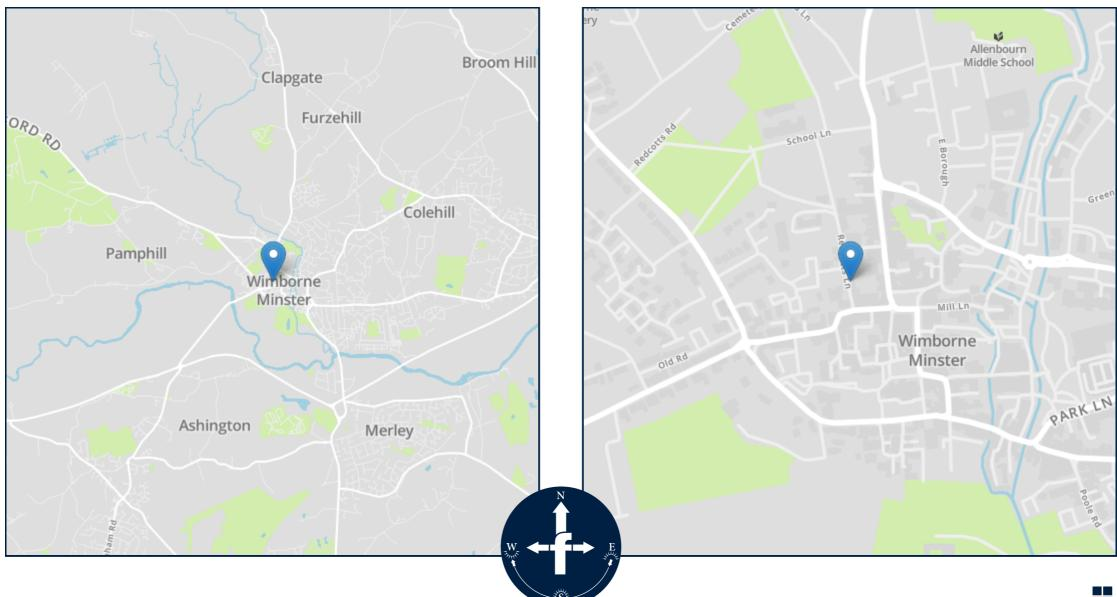


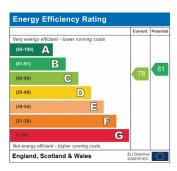


GROUND FLOOR 455 sq.ft. (42.3 sq.m.) approx.

TOTAL FLOOR AREA : 455 sq.ft. (42.3 sq.m.) approx.

Whils revery attempt has been made to ensure the accuracy of the floorplan contained here, measurements of doors, wholes, comes and any other liens are approximate and no respirability is taken for any errer, omission or mis-stetement. This plan is for illustrative purposes only and should be used as such by any prospective purchaser. The services, systems and applications: shown have not been tested and no guarantee as to their operability or efficiency; can be given. Adde with Merpore ©5021







Important notice: Fisks Estate Agents, their clients and any joint agents give notice that 1: They are not authorised to make or give any representations or warranties in relation to the property either here or elsewhere, either on their own behalf or on behalf of their client or otherwise. They assume no responsibility for any statement that m ay be made in these particulars. These particulars do not form part of any offer or contract and must not be relied upon as statements or representations of fact. 2: Any areas, measurements or distances are approximate. The text, photographs and plans are for guidance only and are not necessarily comprehensive. It should not be assumed that the property has all necessary planning, building regulation or other consents and Fisks Estate Agents have not tested any services, equipment or facilities. Purchasers must satisfy them selves by inspection or otherwise.



12 East Street, Wimborne, Dorset, BH21 1DS www.fisksestateagents.co.uk 01202 880000