

- **◆** TERRACED HOUSE
- ◆ TWO DOUBLE BEDROOMS
- ◆ GENEROUS OFF ROAD PARKING
- ◆ SCOPE TO EXTEND (STPP)

A versatile, two bedroom, mid-terraced house close to Wimborne Town Centre boasting generous off road parking as well as a practical loft room, scope to extend and benefiting from gas fired heating and double glazing.

Property Description

The property sits centrally to this popular row of terraced houses which boast being a short level walk from the town centre. This particular property comprises of a living room and modern fitted kitchen to the ground floor, two first floor double bedrooms with family bathroom, and a further loft room which has a variety of possible uses. The home benefits from having gas fired heating as well as being double glazed and there is, in our opinion, scope to be able to extend the property to the rear (STPP).

Gardens and Grounds

The front garden is laid to lawn with mature hedged borders and the rear garden is primarily laid with dressed gravel, creating a courtyard style environment. There is a paved patio spanning the rear elevation as well as a wood-built garden shed. Beyond the rear garden is access to off road parking, for approximately two vehicles.

Location

Wimborne is a vibrant and thriving market town in East Dorset with a comprehensive mix of shopping facilities, restaurants, and attractions to appeal to everyone. Easily accessed by car from all directions via the A31, A35 and B3081 Wimborne has great public transport links to Bournemouth, Poole and surrounding areas including a comprehensive network of bus routes. Wimborne is immersed in a varied history, preserved and on-show in the c.705 AD Minster Church of Cuthburga with its chained library which is one of only four world-wide. The beautiful twin towers of the Minster provide an elegant backdrop to the town's historic architecture and alongside The Priest's House Museum & Gardens, Wimborne Model Town and the 1930's Art Deco Tivoli theatre, combine to make Wimborne a popular tourist attraction. Wimborne is well served by an excellent range of services for residents including doctors, a local hospital, a pyramid of sought-after schools and strong health and social care. Leisure facilities are well catered for and the town is within easy access to the county's areas of outstanding natural beauty offering miles of bridleways, footpaths and coastal routes to explore.

Size: 739 sq ft (68.7 sq m)

Heating: Gas fired (combi) (serviced regularly)

Glazing: Double glazed

Parking: N/A

Garden: North facing

Mains Services: Electric, water, gas, drains,

telephone

Local Authority: Dorset Council

Council Tax Band:C



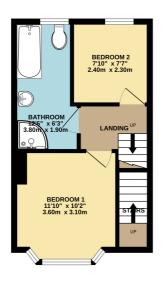


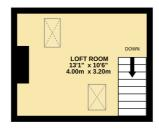


 GROUND FLOOR
 1ST FLOOR
 2ND FLOOR

 310 sq.ft. (28.8 sq.m.) approx.
 296 sq.ft. (27.5 sq.m.) approx.
 134 sq.ft. (12.4 sq.m.) approx.







TOTAL FLOOR AREA: 739 sq.ft. (68.7 sq.m.) approx.

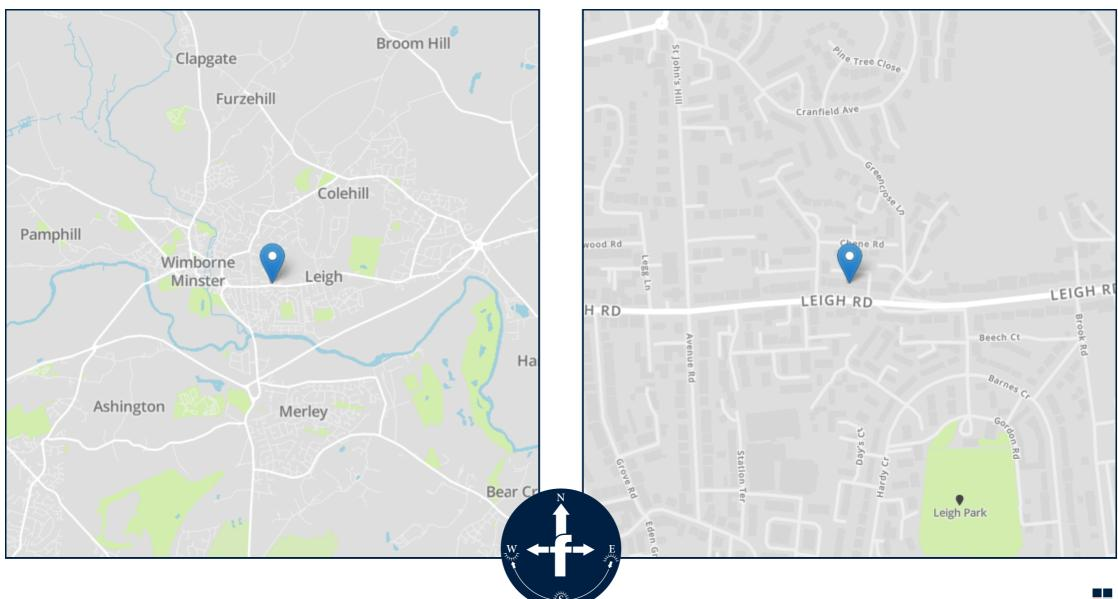
Measurements are approximate. Not to scale. Illustrative purposes only

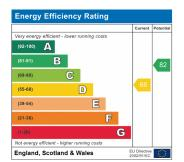
Made with Metropix \$2023













Important notice: Fisks Estate Agents, their clients and any joint agents give notice that 1: They are not authorised to make or give any representations or warranties in relation to the property either here or elsewhere, either on their own behalf or on behalf of their client or otherwise. They assume no responsibility for any statement that m ay be made in these particulars. These particulars do not form part of any offer or contract and must not be relied upon as statements or representations of fact. 2: Any areas, measurements or distances are approximate. The text, photographs and plans are for guidance only and are not necessarily comprehensive. It should not be assumed that the property has all necessary planning, building regulation or other consents and Fisks Estate Agents have not tested any services, equipment or facilities. Purchasers must satisfy them selves by inspection or otherwise.



12 East Street, Wimborne, Dorset, BH21 1DS www.fisksestateagents.co.uk

01202 880000