



an Unrivalled development

A small development of 9 beautiful spacious private 3 bedroom houses one with the option of a lift, set within the market town of Shefford, Bedfordshire.



A carefully designed

Collection of only 9 private 3 bedroom houses in a convenient location close to and within strolling distance of the high street.

Broomfield Court is a stunning and unique development of just 9 Private luxurious 3 bedroom houses, within strolling distance of the ancient and majestic High Street of Shefford and within easy reach of the shops, cafes and restaurants.

All of the properties have private gardens and allocated parking.

Every attention to detail has been made with you in mind, leaving a collection of perfectly designed contemporary dwellings.

The interior designed residences comprise of lovely open living and thoughtful in layout whilst designed to capture the classic features of this development, these include very efficient and energy saving air source heat pumps and underfloor heating on the ground floor and radiators on the first floor.

The kitchens are modern and contemporary again with underfloor heating and Quartz work tops, integrated Neff appliances and a Quooker hot water tap and all have double glazed windows making these an energy efficient home.

There are several styles and layouts and they have been designed to be completely insulated to minimize the running costs to offer modern day living with classic features designed to crate a feeling of security, peace, elegance and grandeur, which sets this development apart from many others.

SPECIFICATION:

- Private Houses
- Air Source Heat pumps
- Bespoke Kitchens and Bathrooms
- Underfloor heating
- Energy Efficient and insulated
- Gardens
- Allocated parking
- EV Car Charging

Discover a new lifestyle

within this Welcoming Historical market town of Shefford.

History

Shefford is a lively small market town with many advantages for those who live here. It is situated in Bedfordshire, approximately 50 miles North of London, midway between the A1 and the M1 trunk roads. Shefford has two rail lines within easy reach and an excellent bus service to Hitchin and Bedford.

The lower, middle and upper schools are all within walking distance of the town centre, making it an ideal area for growing families.

It has a variety of shops. It has its own industrial estate and starter units. The town also caters for many culinary tastes with pub food, several restaurants and takeaways. There are many organisations catering for all age groups and interests.

The High Street has many interesting buildings and The Porch in North Bridge Street dates back to 15/16th century

Typical of many ancient towns and villages in England, Shefford has developed slowly by process of evolution rather then revolution. The earliest mention recorded is in the 13th century although it is known, through

archeological discoveries, that the Romans were here at about the 1st century A.D. and that one of the two sites discovered yielded pottery of a later Anglo-Saxon period, possibly about the 6th century.

At this time, it can be assumed that the immediate area was mainly swampland and, running east to west as it did, afforded few crossing places for travellers or shepherds moving between higher land to the north and south. It was probably around the time of the Danes' invasion of this country in the 9th century that the shepherds found this point the easiest to cross the river with their flocks and the name Sheep Ford was born.

In 1225 a Charter was granted to hold a market at the settlement by the sheep ford thus establishing this tiny hamlet of less than one hundred population as a market town. Eighty seven years later, in 1312, another Royal Charter was granted to Shefford – the right to hold an annual fair. This was held at Michaelmas and although at least two more fairs were established in the town at later dates, only this one, held as a street fair on the 11th October each year, remains today.

Most towns and villages owe their history to some wealthy family close by and although the D'Albini family at Cainhoe and the Beauchamps at Chicksands may have had some local influence, both lines died out in the thirteenth century and records of the town became very scant for the next hundred years or so.

The oldest structure remaining today can be found in part of the church tower. this is the remains of a chapel built in the 14th century and perhaps one of the most celebrated residents who lived in Shefford is Robert Bloomfield the poet who attained national fame. Bloomfield was born near Bury St Edmunds in 1766 and came to live here in 1799. A plaque marks the house in Northbridge Street in which he lived until his death in 1823

What's On

Shefford has its own street fair in October and a weekly street market every Friday.

Keep in touch with what is happening in Shefford by reading our regular newsletter – Newsline.



We pride ourselves

on Unrivalled attention to detailing

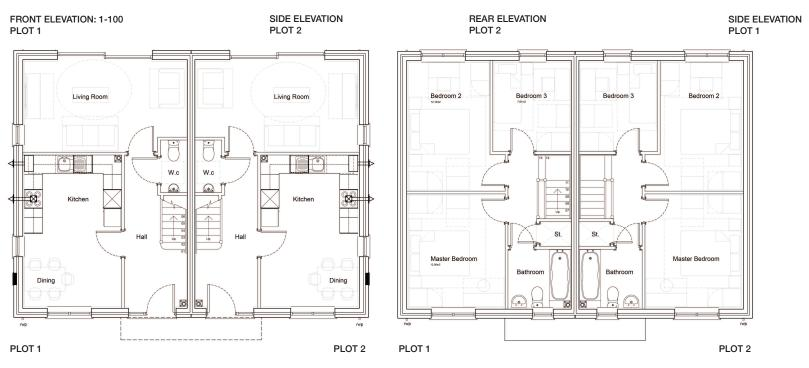
KITCHEN SPECIFICATION:

- Quartz worktops with matching up stand
- Neff electric fan oven, stainless steel
- $\bullet \quad \textit{Neff induction hob and extractor hood} \\$
- Neff combination microwave oven
- Indesit intergrated fridge and freezer
- Indesit intergrated dishwasher
- Stainless steel sink
- Quooker hot water tap
- Fitted matt designer handle less kitchen units
- Soft closure to draws and cupboards
- LED efficient ceiling down lighting
- Under unit LED lighting









GROUND FLOOR PLAN





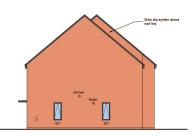


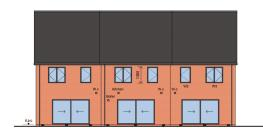
SPECIFICATION

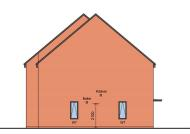
Living	9'10" x 17'8"	3.01m x 5.38m
Dining / Kitchen	16'6" x 10'7"	5.03m x 3.29m
Master Bedroom 1	12'4" x 10'6"	3.76m x 3.20m
Bedroom 2	14'0" x 8'10"	4.27m x 2.70m
Bedroom 3/Study	9'8" x 8'5"	2.96m x 2.56m
Bathroom	6'11" x 6'6"	2.11m x 1.95m
Hall	16'6"x 6'9"	5.03m x 2.04m
TOTAL GEA	1130 sq.ft.	105 m ²

PLOT 1 & 2

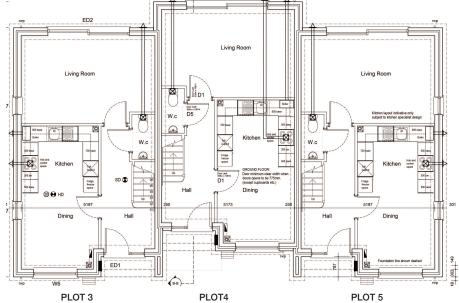








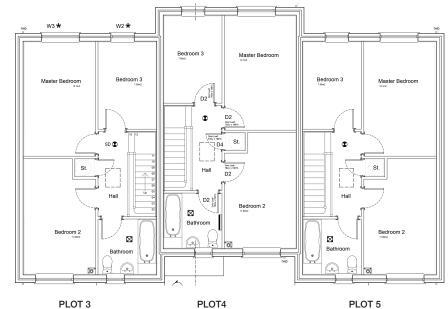
FRONT ELEVATION: 1-100
PLOT 3 PLOT 4 PLOT 5 PLOTS 4&5



GROUND FLOOR PLAN PLOTS 3 / 4 / 5







SPECIFICATION

FIRST FLOOR PLAN

PLOTS 3/4/5

Living	6'9" x 11'0"	5.11m x 3.35m
Dining / Kitchen	9'8" x 18'0"	2.94m x 5.50m
Master Bedroom 1	9'0" x 14'5"	2.75m x 4.45m
Bedroom 2	9'0" x 14'7"	2.75m x 4.45m
Bedroom 3/Study	7'4" x 11'0"	2.24m x 3.35m
Bathroom	7'4" x 6'11"	2.24m x 2.10m
Hall	6'9"x 16'0"	2.05m x 4.87m
W.C.	8'0" x 5'5"	2.45m x 1.65m
TOTAL GEA	1151 sa.ft.	107 m ²









FRONT ELEVATION: 1-100 PLOT 6 PLOT 7

SIDE ELEVATION PLOT 7

REAR ELEVATION PLOT 7

PLOT 6

SIDE ELEVATION PLOT 6



PLOT 6 PLOT 7



PLOT 6

PLOT 6 & 7

GROUND FLOOR PLAN

FIRST FLOOR PLAN



SPECIFICATION

31 ECHTICATION		
Living	11'2" x 16'3"	3.47m x 4.96m
Dining / Kitchen	14'9" x 9'4"	4.49m x 2.85m
Master Bedroom 1	16'4" x 9'1"	4.99m x 2.77m
Bedroom 2	14'11" x 8'10"	4.55m x 2.70m
Bedroom 3/Study	12'5" x 6'10"	3.79m x 2.08m
Bathroom	6'10" x 7'0"	2.08m x 2.15m
Hall	19'8"x 6'2"	5.94m x 1.88m
W.C.	6'1" x 4'9"	1.85m x 1.45m
TOTAL GEA	1216 sq.ft.	113 m ²









FRONT ELEVATION: 1-100 PLOT 8 PLOT 9 SIDE ELEVATION PLOT 9

REAR ELEVATION PLOT 9

PLOT 8

SIDE ELEVATION PLOT 8

PLOT 8





SPECIFICATION

Living 11'2" x 16'3" 3.40m x 4.96m Dining / Kitchen 14'9" x 9'4" 4.49m x 2.85m Master Bedroom 1 16'4" x 9'1" 4.99m x 2.77m Bedroom 2 14'11" x 8'10" 4.55m x 2.69m Bedroom 3/Study 12'5" x 6'10" 3.79m x 2.08m Bathroom 7'0" x 7'0" 2.15 m x 2.15 m Hall 19'5"x 6'2" 5.94m x 1.88m W.C. 6'1" x 5'5" 1.85m x 1.65m 113 m² TOTAL GEA 1216 sq.ft.

GROUND FLOOR PLAN

GROUND FLOOR PLAN

FIRST FLOOR PLAN

FIRST FLOOR PLAN

PLOT 9



PLOT 9
WHEELCHAIR ADAPTABLE DWELLING
THIS PLOT CAN ACCOMODATE A LIFT TO THE
FIRST FLOOR AND A SHOWER ROOM ON THE
GROUND FLOOR.

SPECIFICATION

31 ECHTICATION		
Living	11'4" x 19'6"	3.47m x 5.95m
Dining / Kitchen	14'0" x 12'2"	4.27m x 3.70m
Master Bedroom 1	16'3" x 9'10"	4.95m x 3.00m
Bedroom 2	15'0" x 11'8"	4.57m x 3.56m
Bedroom 3/Study	10'2" x 9'3"	3.10m x 2.82m
Bathroom	8'12" x 9'2"	2.72m x 2.80m
Hall	19'5"x 7'0"	5.94m x 2.15m
W.C.	8'0" x 5'5"	2.45m x 1.65m
TOTAL GEA	1442 sq.ft.	134 m ²

BROOMFIELD COURT

IVEL ROAD | SHEFFORD | BEDFORDSHIRE



T: 01462 813 235

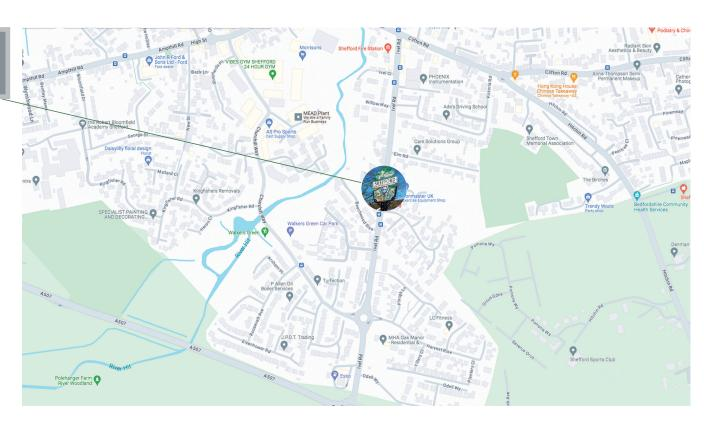
E: shefford@satchells.co.uk

W: www.satchells.co.uk









TERMS

Full details of prices, rental, rates and estate charges, available from the agents.

The Agents for themselves and for the vendors or lessors of the property whose agents they give notice that: (1) these particulars are given without responsibility of The Agents or the vendors or lessors as a general outline only for the guidance of prospective purchasers or tenants, and do not constitute the whole or any part of an offer or contract; (2) The Agents cannot guarantee the accuracy of any description, dimension, references to condition, necessary permissions for use and occupation and other details contained therin and any prospective purchasers or tenants should not rely on them as statements or representations or fact, but must satisfy themselves by inspection or otherwise as to the accuracy of each of them; (3) no employee of The Agents has any authority to make or give any representation or enter into any contract whatsoever in relation to the property; (4) VAT may be payable on the purchase price and/or rent, all figures are exclusive of VAT, intending purchases or lessees must satisfy themselves as the applicable VAT position, if necessary by taking appropriate professional advice; (5) The Agents will not be liable, in negligence or otherwise for any loss arising from the use of these particulars.