
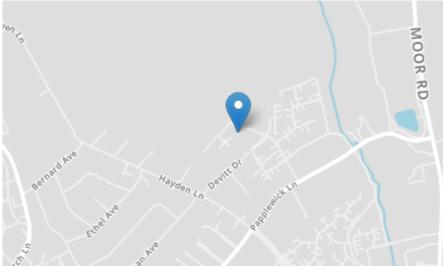
# Offers Over £300,000



Chadburn Road, Linby, Nottingham, NG15 8JT

Offers Over £300,000

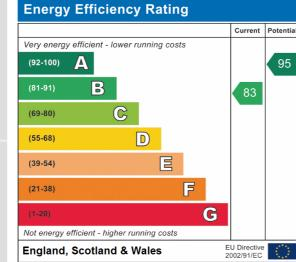




want to view? Call us on 0115 938 5577 Our lines are open 8am - 8pm 7 Days a week or email mail@watsons-residential.co.uk

Ref - 26019517

Important note to buyers: As the selling agents for the property described in this brochure we have taken all reasonable steps to ensure our property particulars are fair, accurate, reliable and reproduced in good faith however they do not form part of any offer or contract and do not constitute representations of fact. If you become aware that any information provided to you is inaccurate please contact our office as soon as possible so we can make the necessary amendments. All measurements are provided as a general guide and floor plans are for illustration purposes only. Appliances, equipment and services in the property have not been tested by us and we recommend a prospective buyers instruct their own service reports or surveys prior to exchanging contracts.







- Detached Family Home
- 3 Bedrooms
- En Suite to Primary Bedroom
- Downstairs WC & Utility Room
- Off Road Parking
- South Facing Rear Garden
- Popular Residential Location
- NHBC Warranty

40 Main Street, Kimberley, NG16 2LY www.watsons-residential.co.uk

The Propert rightmove





Our Seller says....

0115 938 5577 8am-8pm - 7days

# Chadburn Road, Linby, Nottingham, NG15 8JT

Offers Over £300,000





\*\*\* NEARLY NEW \*\*\* Sitting in the village of Linby, this three bedroom detached home is an excellent example of the recently built Belway development which is so desired. Although quiet, the area is well served by public transport with bus & tram nearby, whilst an array of shops & amenities are also not far. Built in 2021, the property still benefits from almost 8 years builders warranty for peace of mind and, in brief, the accommodation comprises: entrance hall, downstairs WC, lounge, open plan dining kitchen separate utility. Upstairs, the landing gives access to the 3 bedrooms (en suite to primary) and family bathroom. There is a long driveway to the side of the property to provide good off street parking and a lawned south facing garden is great space for families to enjoy the summer sun. Viewing is HIGHLY RECOMMENDED call our sales team to arrange.

# **Ground Floor**

### **Entrance Hall**

Composite entrance door to the front, radiator, stairs to the first floor, tiled flooring and doors to the lounge and dining kitchen.

### WC

WC, pedestal sink unit, radiator and extractor fan.

### Lounge

5.2m x 2.94m (17' 1" x 9' 8") UPVC double glazed windows to the front & side, 2 radiators.

### **Dining Kitchen**

5.15m x 2.76m (16' 11" x 9' 1") A range of matching wall & base units, work surfaces incorporating an inset stainless steel sink & drainer unit. Integrated appliances to include electric oven & gas hob with extractor over and dishwasher. Integrated boiler, tiled flooring, radiator, uPVC double glazed windows to the rear & side, French doors to the rear garden and door to the utility.

# **Utility Room**

2.14m x 1.52m (7' 0" x 5' 0") A range of matching wall & base units, plumbing for washing machine, tiled flooring, radiator, extractor fan and under stairs storage.

# **First Floor**

# Landing

UPVC double glazed window to the rear and doors to all bedrooms and bathroom.

# **Bedroom 1**

3.2m x 3.02m (10' 6" x 9' 11") UPVC double glazed windows to the front & side, radiator and door to the en suite.

JTILITY ROO

GROUND FLOOR

ioms and any other items are approximate and no responsibility is taken for any error ement. This plan is for illustrative purposes only and should be used as such by any The sentices systems and appliances chown have not been tested and no quarant ns and app

#### En Suite

3 piece suite in white comprising WC, pedestal sink unit and shower cubicle with mains fed shower over. Ceiling spotlights, tiled flooring, radiator and extractor fan.

### **Bedroom 2**

2.92m x 2.77m (3.1m max) (9'7" x 9'1") UPVC double glazed window to the front, access to the attic, built in storage cupboard/wardrobe and radiator.

### **Bedroom 3**

2.71m x 2.07m (8' 11" x 6' 9") UPVC double glazed window to the side and radiator.

### **Bathroom**

2.19m x 1.68m (7' 2" x 5' 6") 3 piece suite in white comprising WC, pedestal sink unit and bath with electric shower over. Extractor fan, ceiling spotlights and obscured uPVC double glazed window to the side.

### Outside

Running alongside the property a tarmacadam driveway provides ample off road parking. The South facing, low maintenance rear garden comprises a paved patio, turfed lawn and external tap. The garden is enclosed by timber fencing to the perimeter with gated access to the side.

