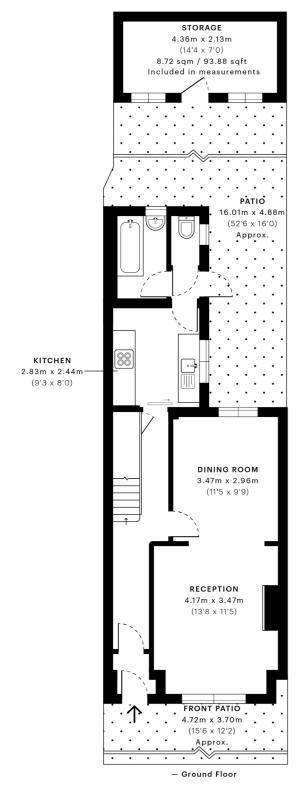
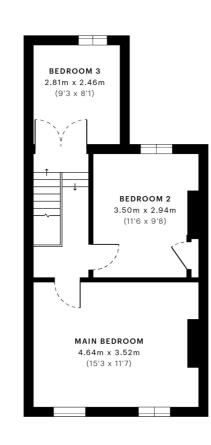
CAPTURE DATE 06/12/2022 LASER SCAN POINTS 150,194,147

GROSS INTERNAL AREA 98.69 sqm / 1062.29 sqft

 \longrightarrow z





First Floor















SPEC ID 56388b77a9671c90de5cc4b68




















Millbrook Road, Edmonton, London N9 7HU

ASKING PRICE £420,000 Freehold

- Three Bedroom Terraced House
- Current Rental £1,600pcm
- Fitted Kitchen
- Own Rear Garden
- Easy Access to Edmonton Green Transport Links
- Buy To Let Opportunity
- Can be sold with vacant possession
- Downstairs Bathroom
- Easy Access to A10, A406 & M25



Main Entrance Approx. 12' 2" x 15' 6" (3.71m x 4.72m)

Wall enclose front garden with path leading to front door, UPVC double glazed front door and porch.

Hallway

Part glazed front door, carpet, one radiator, stairs to the first floor and doors to the dining room and kitchen.

Reception 11' 5" x 13' 8" (3.48m x 4.17m)

UPVC double glazed window to front, carpet, power points and an opening to the dining room.

Dining Room 9' 9" x 11' 5" (2.97m x 3.48m)

UPVC double glazed door to rear, one radiator, carpet, power points and door to the hallway.

Kitchen 8' 0" x 9' 3" (2.44m x 2.82m)

Fitted wall and base units with work top surfaces, stainless steel sink, one bowl, drainer unit and mixer taps. Built in gas hob, electric oven and electric extractor fan. Plumbing for washing machine, tiled splash backs, tiled flooring, UPVC double glazed window to side, power points, door to the rear hallway and sliding door to the hallway.

Master Bedroom 11' 7" x 15' 3" (3.53m x 4.65m)

UPVC double glazed window to front, one radiator, carpet and power points.

Bedroom Two 9' 8" x 11' 6" (2.95m x 3.51m)

UPVC double glazed window to rear, one radiator, carpet, built in fitted wardrobe and power points.

Bedroom Three 8' 1" x 9' 3" (2.46m x 2.82m)

UPVC double glazed window to front, one radiator, carpet and power points.

Bathroom

Two piece suite comprising of vanity wash hand basin, panel bath plus shower attachments and mixer taps. Extractor fan, fully tiled walls, tiled flooring and frosted UPVC double glazed window to rear.

Separate W.C

Low flush W.C, 1/2 tiled walls, tiled flooring and frosted UPVC double glazed window to side.

Garden Approx. 16' 0" x 52' 6" (4.88m x 16.00m)

Outside tap & light, fully paved, patio area, flower beds & shrubs and a brick storage shed.

