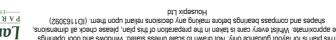


This plan is for layout guidance only. Not drawn to scale unless stated. Windows and door openings are approximate. Whilst every care is taken in the preparation of this plan, please check all dimensions, shapes and compass bearings before making any decisions reliant upon them. (ID1163092) Housepix Ltd Langerer Langerer Langerer Poter 1990

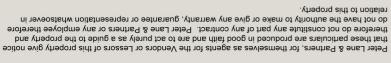




Huntingdon Office: 01480 414800

www.peterlane.co.uk Web office open all day every day

Tel : 01480 414800	Tel : 01480 406400	Tel : 01480 860400	19T 1280 1127099
nobgnitnuH	stoeN.12	Kimbolton	15 Thayer St, London
50 High Street	32 Market Square	24 High Street	esuoH lenseC
แอกริแบบการ	51020130		



















































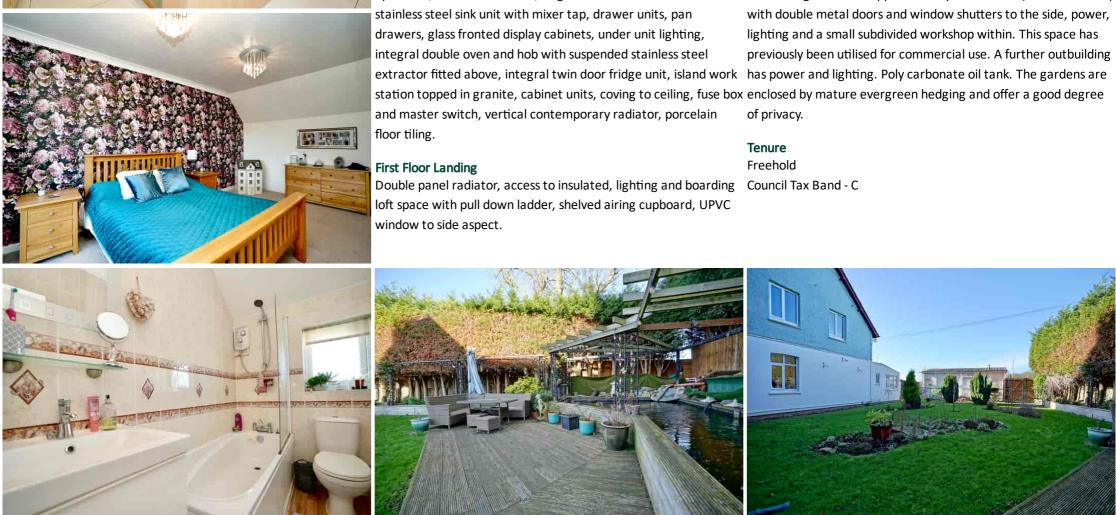


# Great North Road, Buckden PE19 5XP

- Individual extended family home
- Beautifully presented accommodation
- Range of outbuildings
- Two generous reception rooms

- Three double bedrooms
- Refitted Kitchen and sanitary ware ٠
- Stunning field views
- Semi rural location





### **UPVC Double Doors Accessing**

### **Reception Hall/Garden Room**

14' 0" x 11' 2" (4.27m x 3.40m)

Of brick based UPVC double glazed construction with triple poly carbonate roofing, double panel radiator, dado rail, porcelain floor tiling with natural stone contour border tiles.

### Cloakroom

Fitted in a two piece white suite comprising low level WC, vanity wash hand basin with tiling, UPVC window to garden aspect, coving to ceiling, porcelain floor tiling.

### **Living Room**

18' 1" x 10' 10" (5.51m x 3.30m)

Double panel radiator, picture window to Garden Room, stairs to Bedroom 3 first floor with wrought iron balustrade, coving to ceiling, engineered wood flooring.

# Utility Room (formerly Kitchen)

9' 4" x 8' 6" (2.84m x 2.59m)

Central chimney feature, internal window to Garden Room, fitted Fixed display shelving, coving to ceiling. in a range of base and wall mounted units with work surfaces,

appliance spaces, sink unit, part vaulted ceiling line, ceramic tiled flooring.

# Sitting Room

18' 5" x 11' 2" (5.61m x 3.40m)

UPVC window to garden aspect, vertical contemporary radiator, central feature fireplace with cast inset tiled hearth with moulded timber surround, TV point, telephone point, coving to ceiling, engineered wood flooring, glazed internal double Oak doors access

# Kitchen/Breakfast Room

18' 4" x 15' 1" (5.59m x 4.60m)

A light double aspect room with UPVC window to garden and glazed door to side aspect, fitted in a range of base and wall mounted cabinets with complementing granite work surfaces and accessing the **Outbuildings** and parking area. The largest up-stands, re-tiled surrounds, single drainer one and a half bowl

# **Principal Bedroom**

17' 5" x 14' 5" (5.31m x 4.39m) TV point, telephone point, part vaulted ceiling, vertical contemporary radiator, sliding double glazed patio doors to the balcony enclosed by glass balustrade with decked seating area.

# Walk In Wardrobe/Dressing Room

7' 2" x 6' 8" (2.18m x 2.03m) Fixed display shelving, hanging and storage space.

# Bedroom 2

16' 1" x 8' 2" (4.90m x 2.49m) UPVC window to side aspect, double panel radiator, coving to ceiling.

11' 2" x 10' 3" (3.40m x 3.12m) UPVC window to rear aspect, double panel radiator, inner door to

### Dressing Room/Walk In Wardrobe 6' 11" x 5' 6" (2.11m x 1.68m)

# Family Bathroom

8' 2" x 4' 8" (2.49m x 1.42m)

Fitted in a three piece white suite comprising low level WC, panel bath with folding screen and mixer tap with independent shower unit fitted over, vanity wash hand basin with drawer units and mono bloc mixer tap, wall light points, chrome heated towel rail, full ceramic tiling, coving to ceiling, vinyl floor covering.

# Outside

The gardens are private and secure with gated access to the driveway and parking provision for a number of vehicles. The garden is primarily lawned with paved seating areas and stocked with ornamental trees and specimen shrubs. There is a substantial Koi pond and timber edged beds and a timber decked terrace. To the westerly boundary is a hard-landscaped courtyard outbuilding measures approximately 7' 2" x 5' 0" (2.18m x 1.52m)

