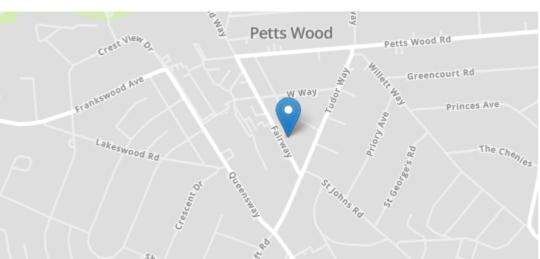
#### Petts Wood Office

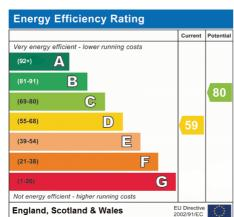
1, Fairway, Petts Wood, BR5 1EF

201689 606666

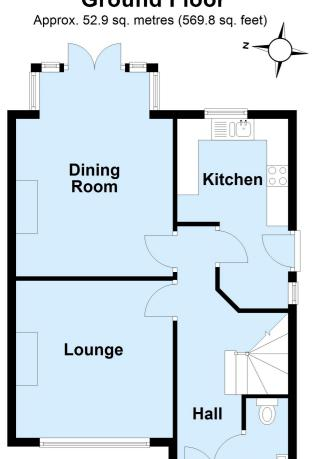






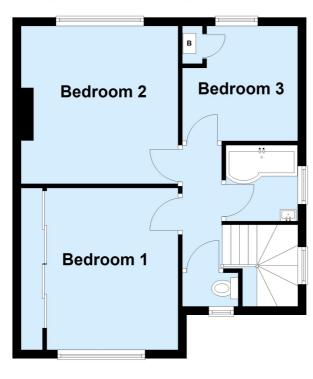


# **Ground Floor**



# First Floor

Approx. 46.6 sq. metres (501.6 sq. feet)



Total area: approx. 99.5 sq. metres (1071.4 sq. feet)

Disclaimer: All Measurements are approximate. No equipment, circuits or fittings have been tested. These particulars are made withou part of the Agents or Vendor their accuracy is not guaranteed nor do they form part of any contract and no warranty is given.

Referral Fees: The businesses trading as Proctors recommend London and Country Mortgages (L&C) for fee free mortgage advice and MAP Limited Chartered Surveyors. It is your decision whether you choose to deal with them and, in making that decision, you should know that we receive referral fees from these companies. For Lettings we employ Rent4sure Limited Referencing Company and can receive rebates against their charges if tenants or landlords take out various products. For further details, please visit our website â€" www.proctors.london



#### Petts Wood Office

1, Fairway, Petts Wood, BR5 1EF

01689 606666

pettswood@proctors.london











Viewing by appointment with our Petts Wood Office - 01689 606666

# 27 Fairway, Petts Wood, Orpington, Kent, BR5 1EE Offers Over £750,000 Freehold

- 1930s Semi Detached
- Three Generous Bedrooms
- Ground Floor Cloakroom
- Perfect for Station

- Extension Plans Approved
- Extended Hall & Dining
- Family Sized Garden
- Nearby Reputable Schools







# 27 Fairway, Petts Wood, Orpington, Kent, BR5 1EE

This 1930s semi-detached house features planning permission approval for a single-storey side and rear extension to future proof its ground floor living accommodation. Situated just a few minutes' walk from Petts Wood mainline station, good transport links, Crofton schools (for Ofsted outstanding infants and juniors), St James R.C. School, pre-schools, an array of independent shops and stores, delis for organic produce, and the all important al fresco latte. The accommodation briefly comprises three generous bedrooms, a living room to front aspect, an extended dining room, kitchen, extended entrance hall providing a cloakroom and upstairs family shower room. There is a private driveway for two cars and a well-tended rear garden laid to lawn, ideal for the growing family. Benefits to note include a recently installed combination boiler for gas central heating, double glazed character windows, natural wood flooring in the hall, extension plans approved (Reference 23/00625/FULL6 for a 4th bedroom, shower room and utility room), plus a central location. Exclusive to PROCTORS.

#### Location

Fairway is situated just off Station Square in the town centre











# **Ground Floor**

#### **Extended Entrance Hall**

Part glazed entrance door, door to cloakroom, natural wood flooring, open to inner hall.

## Cloakroom

Double glazed window to front, W.C., hand wash basin on vanity unit, radiator, travertine floor, extractor fan.

## **Inner Hall Area**

Original leaded light window to side with secondary glazing, radiator, under stairs cupboard, natural wood flooring.

#### Lounge

3.65m x 3.65m (12' 0" x 12' 0") (Into alcove) Double glazed casement window to front, radiator. Fireplace surround.

# **Dining Room**

4.84m x 3.65m (16' 0" x 12' 0") (Into alcove) Double glazed French doors and windows to garden, radiator, alcove shelves, fireplace surround with electric pebble effect fire.





## Kitchen

4.55m x 2.61m (15' 0" x 8' 7") Double glazed window to rear, double glazed door to side, wall and base cabinets, built-in electric oven, induction hob set in worktop, stainless steel extractor chimney, space for washing machine, dishwasher and fridge, built-in wine cooler, one and a half bowl sink unit, part tiled walls, ceramic tiled floor.

# **First Floor**

## Landing

#### **Bedroom One**

3.66m x 3.63m (12' 0" x 11' 11") (Into alcove and wardrobe) Double glazed casement window to front, radiator, wall to wall wardrobes with sliding mirror doors.

#### **Bedroom Two**

3.66m x 3.63m (12' 0" x 11' 11") (Into alcove) Double glazed casement window to rear, radiator.

#### **Bedroom Three**

2.67m x 2.64m (8' 9" x 8' 8") Double glazed Local Authority : Bromley casement window to rear, radiator, built-in cupboard housing recently fitted combination boiler.





#### **Bathroom**

1.80m x 1.70m (6' 0" x 5' 7") Double glazed window to side, white suite comprising bath with electric shower, hand wash basin on vanity unit, ceramic tiled floor and walls, chrome heated towel rail

#### Separate W.C.

Double glazed window to front, W.C., radiator, ceramic tiled floor.

# **Outside**

# Rear Garden

Indian stone patio area, mainly laid to lawn, established borders with mixed evergreens and trees, side access, double vehicular gates, storage area, outside tap, exterior cupboard.

#### **Frontage**

Driveway with parking for two cars, lawned area and privacy evergreen hedge.

# **Additional Information**

## **Council Tax**

Council Tax Band : F

Matching people with properties since 1946 www.proctors.london