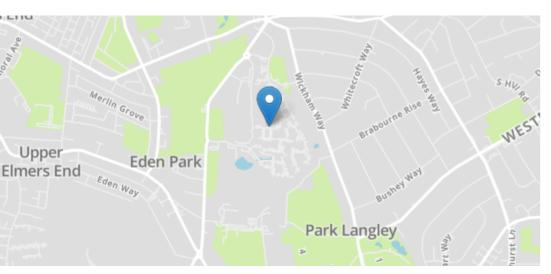
# Park Langley Office

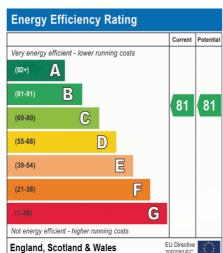
104 Wickham Road, Beckenham, BR3 6QH

**2** 020 8658 5588

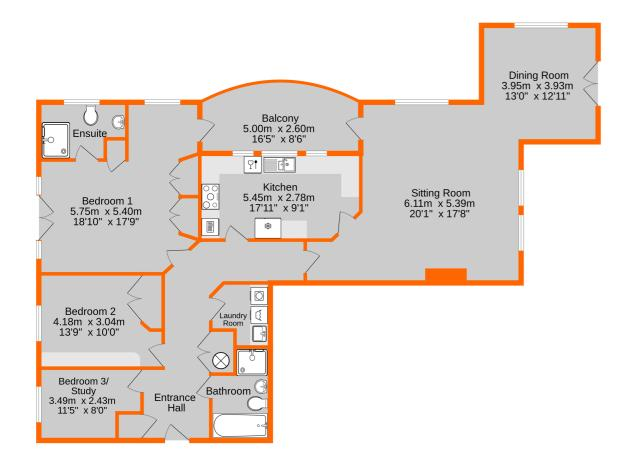
parklangley@proctors.london







**First Floor Flat** 144.6 sq.m. (1557 sq.ft.) approx.



ents or Vendor, their accuracy is not guaranteed nor do they form part of any contract and no warranty is given Referral Fees: The businesses trading as Proctors recommend London and Country Mortgages (L&C) for fee free mortgage advice and may also reco

nd Chartered Surveyors. It is your decision whether you choose to deal with them and, in making that decision, you should know that we receive referral fees from these ompanies. For Lettings we employ a Referencing Company and can receive rebates against their charges if tenants or landlords take out various products.

www.proctors.london



# Park Langley Office

- 104 Wickham Road, Beckenham, BR3 6QH
- **2** 020 8658 5588
- parklangley@proctors.london











Viewing by appointment with our Park Langley Office - 020 8658 5588

4 Osbourne House, 10 St Martins Lane, Langley Park, Beckenham BR3 3XS £950,000 Leasehold

- Exceptional location in gated development
- Balcony with optimum aspect for sunshine
- Modern fitted kitchen installed in 2021
- Re-appointed en suite and family bathroom

www.proctors.london

- Stunning refurbished spacious apartment
- Large sitting room open plan to dining room
- Three bedrooms plus useful laundry room
- Lift from underground car park (2 spaces)





# 4 Osbourne House, 10 St Martins Lane, Langley Park, Beckenham BR3 3XS

Exceptional location in exclusive gated development with park-like grounds and 24 hour security, fabulous first floor THREE BEDROOM apartment with wonderful living space benefiting from a host of upgrades and recent improvements. Bright and spacious rooms arranged off impressive hall with tiled floor extending into cupboards. SUNNY BALCONY with westerly aspect \* Large sitting room open plan to dining room, creating wonderful reception space \* Kitchen re-appointed in 2021 with integrated appliances and hot tap \* Separate laundry room \* Large main bedroom with dressing area and en suite \* Radiators and boiler updated in 2017 \* Fireplace with living flame gas fire installed in 2018 \* Feature floor tiling \* Composite decking to balcony in 2023 \* Double glazed windows with plantation shutters \* LIFT service from car park with two allocated spaces plus secure storage cupboard by gated entrance beneath building.

The gated entrance to Langley Park is off South Eden Park Road with 24 hour security for the benefit of all residents. The development has beautiful park-like grounds including the area to the rear of Osbourne House and there is a pedestrian gate from Bucknall Way giving direct access to Park Langley Tennis Club, whilst other local sports facilities include Langley Park Golf Club on Barnfield Wood Road and David Lloyd Leisure Club on Stanhope Grove. There is also a pedestrian gate, accessed via St Martins Lane, that shortens the walk to Eden Park station. Local shops are available on Wickham Road, by the Park Langley roundabout along with a Tesco Express and Majestic Wines.









### Entrance Hall

6.78m max x 4.79m max (22'3 x 15'9) L-shaped with attractive ceramic floor tiling extending into large coat cupboard and double linen cupboard with pressurised hot water cylinder and water softener, radiator, alarm control panel and video

# Sitting Room

6.11 m x 5.39 m (20'1 x 17'8) plus deep recess by door from hall (7.3m/34ft max) includes upgraded fireplace with living flame gas fire, two radiators, tiled floor, double glazed windows to rear facing parkland plus further double glazed window to side all with plantation shutters and door to balcony

### SUNNY BALCONY

5.00m x 2.6m max (16'5 x 8'6) composite decking, outside light and water tap, external power points, enjoys westerly aspect benefiting from the afternoon sunshine

### Open Plan Dining Room

3.95m x 3.93m (13'0 x 12'11) tiled floor to match sitting room, radiator, fitted units with base cupboards and bookshelves, double glazed windows to side and doors with Juliet balcony to rear all having plantation shutters

# Re-Appointed Kitchen

5.45m x 2.78m (17'11 x 9'1) extensive base cupboards and drawers including deep pan drawers plus easy access corner unit, pull-out bin, Neff integrated dishwasher and wine cooler beneath quartz work surfaces, 1½ bowl Blanco sink with boiling water mixer tap, tiling above work surfaces, eye level cupboards including cupboard concealing Worcester wall mounted gas boiler, Neff built-in electric oven and combination microwave, space for American fridge/freezer. upright radiator, tiled floor to match hall, double glazed windows to side overlooking balcony

2.03m max x 2m max (6'8 x 6'7) single drainer stainless steel sink set into L-shaped work surface with cupboard beneath plus space for washing machine and tumble dryer, wall tiling, eye level cupboards, radiator, tiled floor to match hall

### Bedroom 1

5.75m max x 5.4m max (18'10 x 17'9) includes en suite and pair of large built-in double wardrobes, matching wardrobe beside door to shower room, two radiators, dressing area with door to BALCONY, double glazed window to side plus double glazed windows beside doors with Juliet balcony to front all with with plantation shutters

# En Suite Shower Room

2.97m max x 1.76m max (9'9 x 5'9) includes large tiled shower cubicle with sliding door, low level wc and pedestal wash basin, tiled walls, recess with glazed shelves and downlight, chrome heated towel rail, shaver point, tiled floor, downlights, extractor, double glazed window to side

### Bedroom 2

4.18m max x 3.04m (13'9 x 10'0) includes large built-in double wardrobe and fitted units to one wall with cupboards, drawers, shelves and desk, radiator, double glazed window to front with plantation shutters

# Bedroom 3/Study

3.49m max x 2.43m max (11'5 x 8'0) includes fitted open unit with base drawers and hanging having shelf above, radiator, double glazed window to front with plantation shutters

3.05m max x 2.01m (10'0 x 6'7) includes tiled shower cubicle with folding door, pedestal wash basin, low level wc, large white bath with mixer tap and shower attachment, attractive wall tiling, shaver point, chrome heated towel rail, tiled floor, downlights and extractor





### Parking

beneath the building, double width parking bay for two cars, about 4.9m x 4.8m (16ft x 15'9) beside door accessing communal stairway and lift to upper floors

### Storage Cupboard

1.35m x 1.08m (4'5 x 3'7) locked door (numbered), accessed via door beside gated entrance to car park opposite bin store

# Additional Information

125 years from 1 January 2001

Increased in 2022 to £718.96 per annum, next review in 2041 - to be confirmed

Service Charge for the Langley Park Development including gate security, paid to FirstPort - £1,078.68 for half year 1 June to 30 November 2024 (£2,157.36 per annum)

Block Service Charge with Residents having obtained a Right to Manage, paid to Southern Counties Management Ltd currently £351.71 per month (£4,220.52 per annum)

### Council Tax

London Borough of Bromley band G

details of lease, maintenance etc. should be checked prior to exchange of contracts

Matching people with properties since 1946 www.proctors.london