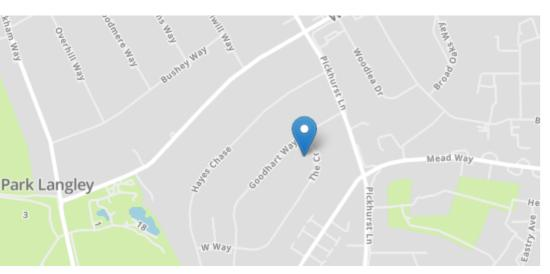
West Wickham Office

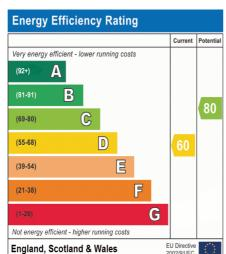
10 318 Pickhurst Lane, West Wickham, BR4 OHT

2 020 8460 7252

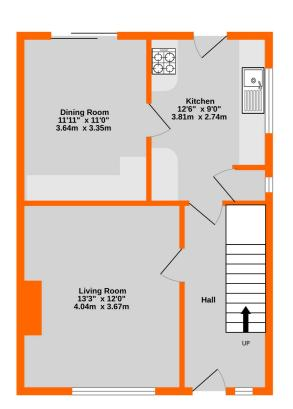
westwickham@proctors.london

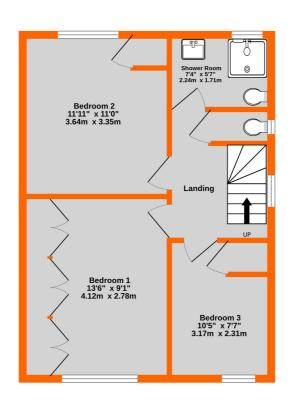






GROUND FLOOR 1ST FLOOR





TOTAL FLOOR AREA: 994sq.ft. (92.3 sq.m.) approx

Whilst every attempt has been made to ensure the accuracy of the floorplan contained here, measurement of doors, windows, rooms and any other items are approximate and no responsibility is taken for any error omission or mis-statement. This plan is for illustrative purposes only and should be used as such by any prospective purchaser. The services, systems and appliances shown have not been tested and no guarante as to their operability or efficiency can be given.

Disclaimer: All measurements are approximate. No equipment, circuits or fittings have been tested. These particulars are made without responsibility on the part of the Agents or Vendor, their accuracy is not guaranteed nor do they form part of any contract and no warranty is given.

Referral Fees: The businesses trading as Proctors recommend London and Country Mortgages (L&C) for fee free mortgage advice and may also recommend firms of Solicitors and Chartered Surveyors. It is your decision whether you choose to deal with them and, in making that decision, you should know that we receive referral fees from these companies. For Lettings we employ a Referencing Company and can receive rebates against their charges if tenants or landlords take out various products.



West Wickham Office

- 318 Pickhurst Lane, West Wickham, BR4 OHT
- **1** 020 8460 7252
- westwickham@proctors.london











Viewing by appointment with our West Wickham Office - 020 8460 7252

29 The Crescent, West Wickham, Kent BR4 0HB £655,000 Freehold

- Three Bedroom Semi Detached.
- Convenient Good Local Schools.
- Off Street Parking 2 Cars.
- Extension Potential S.T P.P.

- Two Reception Rooms.
- Updated Shower Room.
- Family Friendly 118' x 25' Rear Garden.
- Shared Driveway & Garage.

George Proctor & Partners trading as Proctors www.proctors.london

westwickham@proctors.london





29 The Crescent, West Wickham, Kent BR4 0HB

Three bedroom semi detached house in this popular residential road, close to Pickhurst and Langley Park Schools. This family home is about 0.9 of a mile from West Wickham Station and 1.3 miles from Bromley South Station and High Street. To the ground floor there is a living room, kitchen and separate dining room with sliding door out to the good sized garden with patio and expansive lawn area and separate garage. To the first floor there are three bedrooms, two of which are doubles, an updated shower room and separate w.c. The rear garden is approximately 118' long and is mainly laid to lawn with a crazy paved patio. There is a garage to the side of the house, approached via a shared driveway and off street parking for two cars.

Location

The Crescent is a popular road off Goodhart Way. Local schools include the sought after Pickhurst Infant and Juniors and Langley Park Secondary schools. There are shops at the junction of Westmoreland Road and Pickhurst Lane. West Wickham Station and Leisure Centre (currently being refurbished) are about 0.9 of a mile away. West Wickham High Street with various shops, restaurants and coffee shops is about 1.3 miles away. Bus services pass along Pickhurst Lane and Westmoreland Road. Bromley High Street with a range of amenities including The Glades Shopping Centre and Bromley South Station is about 1.3 miles away.



















Enclosed Porch

Ground Floor

Double glazed door to:

Hallway

4.29m x 1.97m (14' 1" x 6' 6") Double radiator, oak flooring, understairs cupboard

Living Room

4.04m x 3.67m (13' 3" x 12' 0") Oak flooring, brick fireplace, double glazed front window, double

Kitchen

3.81m x 2.74m (12' 6" x 9' 0") White fitted wall and base units and drawers, granite effect work surface, built in fridge/freezer (not working), tall pull out larder unit, double glazed side window, white ceramic sink and drainer with a chrome mixer tap, Bosch stainless steel four ring gas hob and Bosch stainless steel electric double oven. Plumbing/space for washing machine. Double glazed rear door to garden. Tiled floor.Cupboard housing the Pro Exclusive combination boiler. Tiled floor

Dining Room

3.61m x 3.58m (11' 10" x 11' 9") Further white base units and drawers, granite effect laminate worksurfaces, radiator, tiled floor, double glazed patio doors to rear

First Floor

Landing

Oak flooring, double glazed side window, access to

Bedroom 1

4.12m x 2.78m (13' 6" x 9' 1") Double glazed front window, radiator, three double wardrobes

Bedroom 2

3.64m x 3.35m (11' 11" x 11' 0") Double glazed rear window, radiator, wardrobe cupboard

Bedroom 3

3.17m x 2.31m (10' 5" x 7' 7") Double glazed front window, wardrobe cupboard, dado rail, double

Separate W.C.

1.38m x 0.77m (4' 6" x 2' 6") Double glazed side window, white low level w.c.

Shower Room

2.24m x 1.71m (7' 4" x 5' 7") Double glazed window to rear, white suite of pedestal wash basin, low level w.c. and double fitted shower with a chrome shower head and separate hand shower, white shower tray, sliding door and screens, tiled walls and floor,





Outside

Rear Garden

36m x 7.9m (118' 1" x 25' 11") Crazy paved terrace, laid mainly to lawn, outside tap, side access gate, mature shrubs and trees

Front Garden

Crazy paving with off street parking for two cars

Garage

Side pedestrian door, up and over door via shared

Additional Information

Council Tax

London Borough of Bromley - Band E. For the current rate visit: bromley.gov.uk/council-tax/council-tax-

Mains - Gas, Electric, Water and Sewerage

Broadband and Mobile

For coverage at this property, please visit: checker.ofcom.org.uk/en-gb/broadband-coverage checker.ofcom.org.uk/en-gb/mobile-coverage

www.proctors.london Matching people with properties since 1946