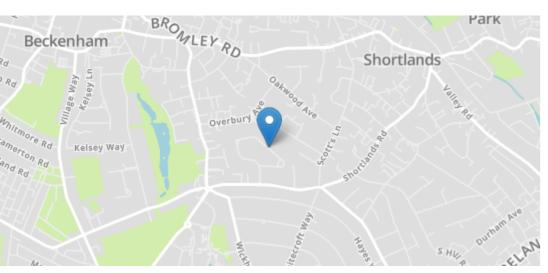
#### Park Langley Office

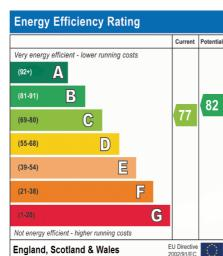
104 Wickham Road, Beckenham, BR3 6QH

**2** 020 8658 5588

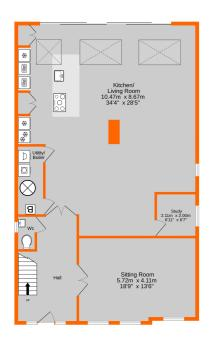
parklangley@proctors.london

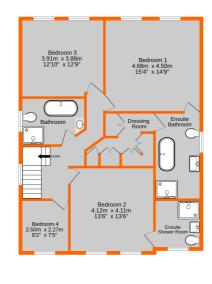






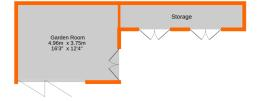
Ground Floor 124.1 sq.m. (1336 sq.ft.) approx





Outbuildings 26.4 sq.m. (284 sq.ft.) approx

Outbuildings Sq.M Not Included In Total Approx. Floor Area TOTAL FLOOR AREA: 221.7 sq.m. (2386 sq.ft.) approx.



gents or Vendor, their accuracy is not guaranteed nor do they form part of any contract and no warranty is given.

Referral Fees: The businesses trading as Proctors recommend London and Country Mortgages (L&C) for fee free mortgage advice and may also recommend firms of Solicitors nd Chartered Surveyors. It is your decision whether you choose to deal with them and, in making that decision, you should know that we receive referral fees from these ompanies. For Lettings we employ a Referencing Company and can receive rebates against their charges if tenants or landlords take out various products.



### Park Langley Office

- 104 Wickham Road, Beckenham, BR3 6QH
- **2** 020 8658 5588
- parklangley@proctors.london











Viewing by appointment with our Park Langley Office - 020 8658 5588

# 65 Kenwood Drive, Beckenham BR3 6QZ

# £1,665,000 Freehold

- Redeveloped with high specification fittings
- Stunning family home with superb accommodation 

  Quiet and convenient with little passing traffic
  - Four bedrooms, three bathrooms and cloakroom

Vicinity of Clare House, Unicorn and Langley Schools@

- Magnificent open plan kitchen/dining/living room Lovely landscaped garden with office/games room

Fabulous main pedroom suite with dressing room www.proctors.london George Proctor & Partners trading as Proctors

020 8658 5588parklangley@proctors.london





# 65 Kenwood Drive, Beckenham BR3 6QZ

Exquisite detached home, fully redeveloped by the current owners and offered to the market 'Chain Free' with high end specification. Considerable thought has gone into creating a family friendly home, for example the sitting room has sound proofing for cinema surround sound and the magnificent multi purpose living space enjoys panoramic views over the garden from the sitting area, bespoke Italian fitted kitchen with island unit and generous dining area. All these areas and the separate study have underfloor heating, also extending to the delightful entrance hall, whilst a double sided multi-fuel burning stove acts as a focal feature and secondary heating source for thermal hot water store in the utility/boiler room. The striking contemporary appearance is enhanced by quality Cortizo tilt and turn aluminium windows with wide pane sliding doors to the garden and there is ample driveway parking with the protection of electric gate, entryphone and CCTV security system. The generous accommodation continues upstairs with four bedrooms arranged off the landing plus wonderful family bathroom. Superb main bedroom suite is an inviting retreat with elegant and spacious en suite bathroom plus dressing room. The second bedroom has another newly appointed (second) en suite and the cavernous loft space gives additional storage with further potential. The design and fittings are all tailored for a family's comfortable enjoyment and this theme continues to the landscaped garden with Games Room/Office to far end creating a feature back drop either as a calm space to enjoy in the sunshine or when entertaining friends.

#### Location

Kenwood Drive is a very popular no-through road off Hayes Lane about a mile from Shortlands station. The Langley Park Schools (Secondary and Primary) are about a mile away with Unicorn Primary a little closer. Beckenham High Street is about a mile and a quarter away providing a good range of shops, restaurants and other amenities. From Beckenham Junction there are trains to Victoria and the City as well as trams to Croydon and Wimbledon. Popular local shops and gates to Kelsey Park are located on Wickham Road, by the Park Langley roundabout.













#### Impressive Hall

 $5.16m \times 2.89m (16'11 \times 9'6'')$  includes cupboard beneath stairs, video entryphone for pedestrian gate, tiled floor with underfloor heating, double glazed panels beside front door

#### Cloakrooi

white low level wc and wash basin with mixer tap, wall tiling, tiled floor with underfloor heating, double glazed window to side  $\,$ 

#### tting Room

5.72m x 4.11m (18'9 x 13'6) wood strip flooring, ceiling speakers, three double glazed windows to front with plantation shutters - N.B. this room has been sound insulated for use of home cinema

#### Stunning Kitchen/Living Room

10.47m max x 8.67m max (34'4 x 28'5) tiled floor with underfloor heating throughout offering generous DINING SPACE for large table, tilt and turn full height window/narrow door to side access, fitted bespoke Binova KITCHEN having extensive island unit with cupboards and large drawers plus integrated Siemens dishwasher plus inset Blanco sink with shower spray mixer tap and Siemens touch control Induction hob with downdraft extractor, excellent full height storage with cupboards including larder cupboard, large integrated fridge, freezer, wine cooler, Siemens microwave/combination oven, coffee maker, steam oven and two warming drawers, double sided multi fuel burning stove linked to thermal store for hot water, generous SITTING AREA with ample space for large sofas, three skylight panels to rear plus large paned double glazed sliding doors to terrace and garden

### Utility/Boiler Room

3.34m x 1.42m (10'11 x 4'8) space for washing machine and tumble dryer with shelves above, tiled floor, Worcester wall mounted gas boiler and Cordivari thermal store hot water cylinder served by gas boiler and multi fuel fire with facility to add solar panels

#### Study

2.11m x 2m (6'11 x 6'7) tiled floor with underfloor heating, double glazed window to side





#### First Floor

#### Landin

3.18m x 2.4m max (10'5 x 7'10) includes stairs plus additional area leading to Bedrooms 1 and 3, wood strip flooring, double glazed window to side

#### Bedroom

 $4.68\,\mathrm{m}\,\mathrm{x}\,4.5\,\mathrm{m}\,(15^{1}4\,\mathrm{x}\,14^{1}9)$  wood strip flooring, radiator, pair of double glazed windows to rear with plantation shutters

#### En Suite Bathroom

4.31m x 2.05m (14'2 x 6'9) high specification with large walk in shower having glazed screen, freestanding bath with mixer tap, low level wc and wash basin with mixer tap having drawer unit beneath, wall tiling, shaver point, tiled floor, upright radiator, double glazed window to side

#### Dressing Room

 $3.23 m \; \text{max} \; x \; 2.6 m \; \text{max} \; (10 \mbox{'7} \; x \; 8 \mbox{'6}) \; \text{wood strip flooring, upright radiator, hatch with fold down ladder to loft}$ 

#### edroom 2

4.12m x 4.11m (13'6 x 13'6) wood strip flooring, radiator, pair of double glazed windows to front with plantation shutters

#### En Suite Shower Roon

2.22m x 2.06m (7'3 x 6'9) tiled walk in shower with glazed screen, wash basin with mixer tap having drawers beneath, low level wc, wall tiling, upright radiator, tiled floor, double glazed window to front with plantation shutters

#### Bedroom 3

 $3.91 \text{m} \times 3.88 \text{m}$  (12'10 x 12'9) wood strip flooring, radiator, double glazed windows to rear with plantation shutters

#### Bedroom 4

 $2.5 \, \text{m} \times 2.27 \, \text{m}$  (8'2 x 7'5) wood strip flooring, radiator, double glazed window to front with plantation shutters





#### Family Bathroom

 $2.89\,\mathrm{m}\,x\,2.32\,\mathrm{m}$  (9'6 x 7'7) freestanding bath with mixer tap, walk in shower with glazed screen, low level wc and wash basin set on suspended surface with drawer beneath, wall tiling, concealed LED lighting, heated towel rail, tiled floor, double glazed window to side

## Second Floor

#### Storage/Loft Room

about 8.5m x 5.7m measured to main purlins (27'11 x 18'8), accessed via hatch with fold down ladder from dressing room, main area has raised boarded floor over insulation, double glazed Valux window to rear

#### Outside

#### Front Garden

pillared front boundary wall with electrically operated sliding gate and pedestrian gate to gravelled driveway parking

#### Rear Garden

about 21.7m x 11.7m (71ft x 38'6) landscaped full width terrace with side access having gate to front garden, steps to main lawn, GARDEN ROOM  $4.96 \, \text{m} \times 3.75 \, \text{m}$  (16'3" x 12'4") to far end with plastered walls, light and power, double glazed doors facing garden and to further tiled terrace with two sets of doors to STORAGE  $6.5 \, \text{m} \, \text{max} \times 1.2 \, \text{m}$  (21'4 x 4'0) plus open log store

#### Additional Information

#### Council Tax

London Borough of Bromley - Band G Please visit: bromley.gov.uk/council-tax/council-tax-guide

#### Utilities

MAINS - Gas, Electricity, Water and Sewerage

#### Broadband and Mobile

To check coverage please visit checker.ofcom.org.uk/en-gb/broadband-coverage checker.ofcom.org.uk/en-gb/mobile-coverage