



- **♦** DETACHED BUNGALOW
- CORNER PLOT POSITION
- **♦** TWO DOUBLE BEDROOMS
- ◆ SCOPE TO EXTEND (STPP)
- ◆ SECLUDED REAR GARDEN
- ◆ OFF ROAD PARKING
- **♦** DETACHED SINGLE GARAGE
- DOUBLE GLAZED AND GAS FIRED HEATING

A generous, two bedroom, detached bungalow positioned within a corner plot, boasting a detached single garage and scope to extend (STPP).

Property Description

Merley Ways is a circular road comprising of a selection of detached houses and bungalows, with this particular property being situated in the south west corner of the development. The bungalow has a slightly elevated position from the kerb, giving it a degree of privacy. The accommodation currently offers a generous entrance hallway, which is central to the home, and there are two double bedrooms, living room, bathroom and kitchen. The hallway lends itself to the addition of a staircase to develop the loft space and, in our opinion, the home lends itself to extension (STPP). Furthermore, the home benefits from gas fired heating as well as double glazing throughout.
















Gardens and Grounds

The gardens have been meticulously cared for and are primarily laid to kept lawns with a variety of mature shrub beds and borders. There is a block paved driveway suited to two vehicles and this provides access to the detached single garage. The rear garden has been laid to artificial lawn and has a courtyard feel about it, offering privacy and seclusion.

Location

Wimborne is a vibrant and thriving market town in East Dorset with a comprehensive mix of shopping facilities, restaurants, and attractions to appeal to everyone. Easily accessed by car from all directions via the A31, A35 and B3081 Wimborne has great public transport links to Bournemouth, Poole and surrounding areas including a comprehensive network of bus routes. Wimborne is immersed in a varied history, preserved and on-show in the c.705 AD Minster Church of Cuthburga with its chained library which is one of only four world-wide. The beautiful twin towers of the Minster provide an elegant backdrop to the town's historic architecture and alongside The Priest's House Museum & Gardens, Wimborne Model Town dating back more than 50 years and the 1930's Art Deco Tivoli theatre, combine to make Wimborne a popular tourist attraction. Wimborne is well served by an excellent range of services for residents including doctors, a local hospital, a pyramid of sought-after schools and strong health and social care. Leisure facilities are well catered for and the town is within easy access to the county's areas of outstanding natural beauty offering miles of bridleways, footpaths and coastal routes to explore.



Size: 958 sq ft (89 sq m)

Heating: Gas fired (Boiler 2 years old)

Glazing Double glazed

Parking: Detached single garage

Garden: South West

Main Services: Electric, water, gas, telephone, drains

Local Authority: BCP Council

Council Tax Band: D

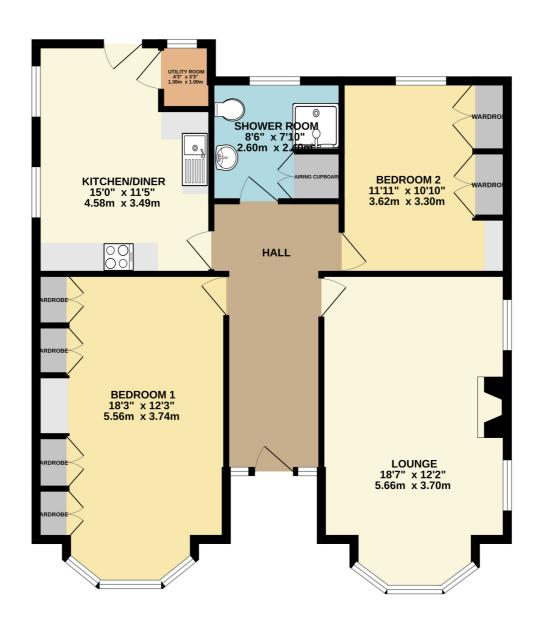


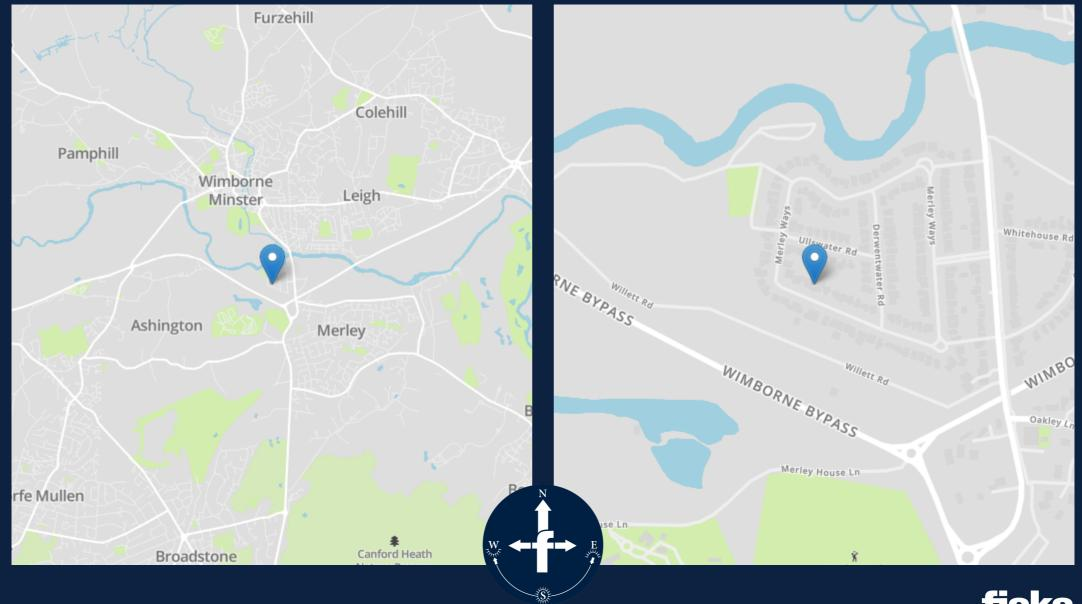


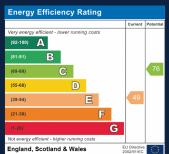














Important notice: Fisks Estate Agents, their clients and any joint agents give notice that 1: They are not authorised to make or give any representations or warranties in relation to the property either here or elsewhere, either on their own behalf or on behalf of their client or otherwise. They assume no responsibility for any statement that m ay be made in these particulars. These particulars do not form part of any offer or contract and must not be relied upon as statements or representations of fact. 2: Any areas, measurements or distances are approximate. The text, photographs and plans are for guidance only and are not necessarily comprehensive. It should not be assumed that the property has all necessary planning, building regulation or other consents and Fisks Estate Agents have not tested any services, equipment or facilities. Purchasers must satisfy them selves by inspection or otherwise.

fisks

ESTATE AGENTS CHARTERED SURVEYORS 12 East Street, Wimborne, Dorset, BH21 1DS www.fisksestateagents.co.uk

01202 880000