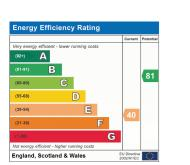




£160,000

- Detached Bungalow
- No Forward Chain
- Over 55's Development
- Two Bedrooms
- 24 Hour Call Service And Communal Lounge
- Residence And Visitors Parking
- Convenient Access To The Town Centre And Train Station
- Lease: 125 Years From 1987
- Service Charge: PA £2972.70 Ground Rent: £264.72
- Part PB And Part Conversion Of Listed Building





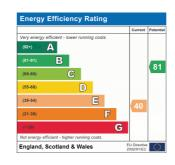




Brampton Road, Huntingdon PE29 3TR

£160,000

- Detached Bungalow
- No Forward Chain
- Over 55's Development
- Two Bedrooms
- 24 Hour Call Service And Communal Lounge
- Residence And Visitors Parking
- Convenient Access To The Town Centre And Train Station
- Lease: 125 Years From 1987
- Service Charge: PA £2972.70 Ground Rent: £264.72
- Part PB And Part Conversion Of Listed Building









Huntingdon 01480 414800

Timber Glazed Door To

Entrance Hall

Access to loft space, high level storage cupboard, emergency pull cord, storage heater, shelved storage cupboard housing consumer unit and electric meter, airing cupboard with water tank and shelving.

Living Room

12' 10" x 11' 7" (3.91m x 3.53m)

A dual aspect room with double glazed windows to front and side elevations, coving to ceiling, two ceiling fan lights, two wall light points, storage heater.

Kitchen

11' 7" x 6' 9" (3.53m x 2.06m)

Double glazed window to side aspect, UPVC double glazed door to rear, fitted in a range of base and wall mounted units with complementing work surface and tiling, drawer units, one and a half bowl single drainer sink unit with mixer tap, electric hob with cooker hood over, emergency pull cord.

Bedroom 1

12' 3" x 10' 5" (3.73m x 3.17m)

Double glazed window to front aspect, wall light point, emergency pull cord, wall mounted electric heater.

Bedroom 2

13' 8" x 6' 5" (4.17m x 1.96m)

Double glazed window to side aspect, wall light points, storage heater, emergency pull cord.

Family Shower Room

8' 7" x 5' 10" (2.62m x 1.78m)

Double glazed window to rear aspect, fitted in a three piece suite comprising low level WC, wash hand basin, shower cubicle, heated towel rail, emergency pull cord, electric heater.

Outside

The property is set in well kept communal grounds and gardens with visitors parking and residence parking subject to availability.

Tenure

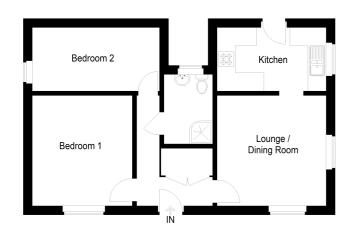
Leasehold

Ground Rent - £264.72 per annum

Maintenance Charge - £2,972.20 per annum

Council Tax Band - C

Approximate Gross Internal Area 53.3 sq m / 574 sq ft



This plan is for layout guidance only. Not drawn to scale unless stated. Windows and door openings are approximate. Whilst every care is taken in the preparation of this plan, please check all dimensions shapes and compass bearings before making any decisions reliant upon them. (ID1061192)



HuntingdonKimbolton60 High Street24 High StreetHuntingdonKimbolton01480 41480001480 860400

St Neots
32 Market Square
St.Neots
01480 406400

Mayfair Office Cashel House 15 Thayer St, London 0870 1127099

Peter Lane & Partners, for themselves as agents for the Vendors or Lessors of this property give notice that these particulars are produced in good faith and are to act purely as a guide to the property and therefore do not constitute any part of any contract. Peter Lane & Partners or any employee therefore do not have the authority to make or give any warranties, guarantees or representation whatsnever in relation to this property.

Timber Glazed Door To

Entrance Hall

Access to loft space, high level storage cupboard, emergency pull cord, storage heater, shelved storage cupboard housing consumer unit and electric meter, airing cupboard with water tank and shelving.

Living Room

12' 10" x 11' 7" (3.91m x 3.53m)

A dual aspect room with double glazed windows to front and side elevations, coving to ceiling, two ceiling fan lights, two wall light points, storage heater.

Kitchen

11'7" x 6'9" (3.53m x 2.06m)

Double glazed window to side aspect, UPVC double glazed door to rear, fitted in a range of base and wall mounted units with complementing work surface and tiling, drawer units, one and a half bowl single drainer sink unit with mixer tap, electric hob with cooker hood over, emergency pull cord.

Bedroom 1

01480 414800

12'3" x 10'5" (3.73m x 3.17m)

Double glazed window to front aspect, wall light point, emergency pull cord, wall mounted electric heater.

Bedroom 2

13'8" x 6'5" (4.17m x 1.96m)

Double glazed window to side aspect, wall light points, storage heater, emergency pull cord.

Family Shower Room

8' 7" x 5' 10" (2.62m x 1.78m)

Double glazed window to rear aspect, fitted in a three piece suite comprising low level WC, wash hand basin, shower cubicle, heated towel rail, emergency pull cord, electric heater.

Outside

The property is set in well kept communal grounds and gardens with visitors parking and residence parking subject to availability.

Tenure

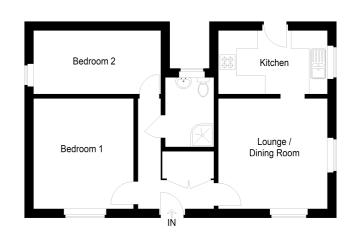
Leasehold

Ground Rent - £264.72 per annum

Maintenance Charge - £2,972.20 per annum

Council Tax Band - C

Approximate Gross Internal Area 53.3 sq m / 574 sq ft



This plan is for layout guidance only. Not drawn to scale unless stated. Windows and door openings are approximate. Whilst every care is taken in the preparation of this plan, please check all dimensions, shapes and compass bearings before making any decisions reliant upon them. (ID1061192)



HuntingdonKimboltonSt Neots60 High Street24 High Street32 Market SquareHuntingdonKimboltonSt.Neots

01480 860400

Mayfair Office Cashel House 15 Thayer St, London 0870 1127099

Peter Lane & Partners, for themselves as agents for the Vendors or Lessors of this property give notice that these particulars are produced in good faith and are to act purely as a guide to the property and therefore do not constitute any part of any contract. Peter Lane & Partners or any employee therefore do not have the authority to make or give any warranties, guarantees or representation whatsoever in relation to this property.

01480 406400