

A superb grade II listed barn conversion occupying a wonderful plot in the sought after hamlet of Langley.

Set behind gates, Haybarn is presented in stunning condition throughout and offers a seamless blend of modern contemporary living along with exposed wooden beams, vaulted ceilings, and period features adding to the property's unique character. The ground floor features wonderful open plan living with fabulous vaulted ceiling, fitted kitchen with central island and spacious living area. The ground floor also houses three of the barns bedrooms, one with its own en-suite as well as a separate shower room. The first floor enjoys a mezzanine space overlooking the ground floor and is currently being used as an office space and door to the principle suite which is arranged over two floors and enjoys its own dressing area with fitted wardrobes and en-suite.

Knebworth station is a short drive away serving London's Kings Cross/St Pancras in as little as 24 minutes by fast train. Other close rail links are Hitchin Station, Stevenage


Station, Welwyn North Station and Welwyn Garden City Station. Stanstead and Luton airports can be reached in under an hour. Both the A1 and M25 are a short drive away.

Excellent schooling is available nearby with Codicote Primary School, St Ippolyts Primary School, Knebworth Primary School, Hitchin Girls School and Hitchin Boys School, all rated Outstanding by OFSTED. These schools, along with the independent schools of Kingshott and Sherrardswood, are all within a 5 mile radius of Farrier Heights.

- Grade II listed
- Four bedrooms
- Three bathrooms
- Open plan living
- Set behind gates
- Wonderful rear garden
- Parking
- 5.9 miles, 12 mins drive to Hitchin mainline train station (as per Google Maps)
- 5.7 miles, 11 mins drive to Hitchin town centre (as per Google Maps)















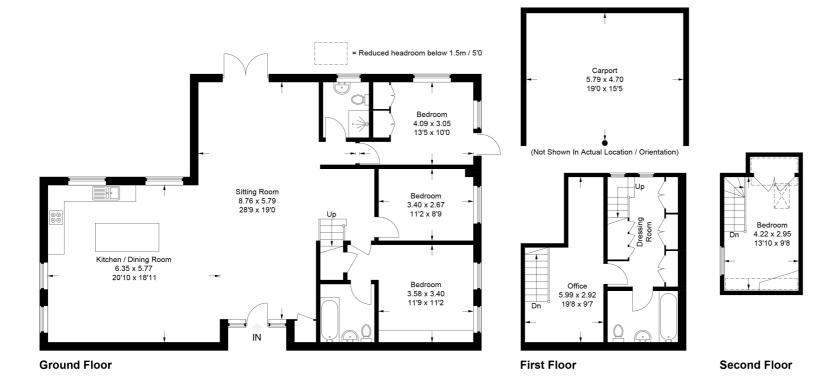


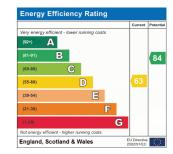






Approximate Gross Internal Area (Excluding Carport) Ground Floor = 127.8 sq m / 1,376 sq ft First Floor = 30.3 sq m / 326 sq ft Second Floor = 12.9 sq m / 139 sq ft Total = 171.0 sq m / 1,841 sq ft





This plan is for layout guidance only. Not drawn to scale unless stated. Windows and door openings are approximate. Whilst every care is taken in the preparation of this plan, please check all dimensions, shapes and compass bearings before making any decisions reliant upon them.

© CJ Property Marketing Ltd Produced for Country Properties

All measurements are approximate and quoted in metric with imperial equivalents and for general guidance only and whilst every attempt has been made to ensure accuracy, they must not be relied on. The fixtures, fittings and appliances referred to have not been tested and therefore no guarantee can be given and that they are in working order. Internal photographs are reproduced for general information and it must not be inferred that any item shown is included with the property. For a free

## Viewing by appointment only

Country Properties | 6, Brand Street | SG5 1HX
T: 01462 452951 | E: hitchin@country-properties.co.uk
www.country-properties.co.uk



## country properties