

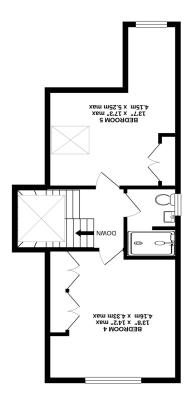
15 Downing Street, Farnham, Surrey, GU9 7PB Tel: 01252 718018 Email: sales@keatsfearn.co.uk

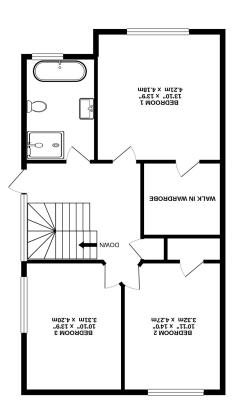
Web: www.keatsfearn.co.uk

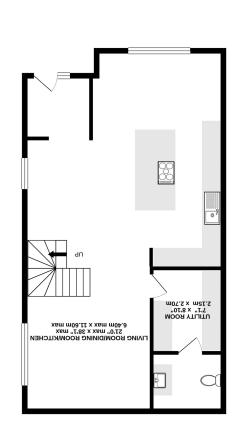
ATOTL FLOOR AREK: 2043 sd; if (189.8 sq.m.) approx.


Whilst every attempt has been on on other limits and other limits and other limits and any other terms are approximate and no responsibility that haken for any error, ormised never and any other terms are approximate and no responsibility that haken for any error, rooms and any other terms are approximate and no responsibility by any ormise on mis-statement. The services, systems and approximate and maken on the end as such by any roopport or mis-statement. The services, systems and any other terms are approximately or efficiency, can be given.

as to their operations are approximately or efficiency control and are approximately approximately approximately and are approximately approximatel













Description

A stunning and unique detached house nestled in a delightful sylvan setting. The property was built in 2018 and offers generous, well presented accommodation over three floors. The popular village of Rowledge is close by and offers local shops, post office, doctors' surgery, public house, and a highly regarded primary school. The nearby Alice Holt Forest offers 2000 acres to walk, ride and explore.

Upon entering the house you are greeted by an impressive, open plan, ground floor layout which offers living, dining and kitchen areas. The fabulous, fitted kitchen was installed by Farnham Furnishers and offers a comprehensive range of cupboards and drawers, a large island unit, integrated appliances and attractive Quartz Stone worktops. A utility room and cloakroom/w.c. round off the ground floor accommodation.

A bespoke oak staircase leads to the first and second floors, which offer 5 double bedrooms a bathroom and shower room. The master bedroom benefits from a generous walk-in wardrobe, while the contemporary bathroom and shower room are delightfully appointed with quality suites, including a feature freestanding bath.

To the front of the house there is off road parking for three cars and side access to the rear garden. Adjacent to the back of the property is a level lawned area and steps leading to a timber deck. The garden then rises into an attractive wooded area with a timber shed.

Features: * Spacious family home * Sought after location * Five double bedrooms * 2 Bath/shower rooms * Farnham Furnishers kitchen * Utility room and cloakroom w.c. * 11.60m living/dining/kitchen * Balance of 10 year New Build Guarantee * Viewing advised

Directions

Sat Nav - GU10 4TU

Local Authority

Waverley Band G







