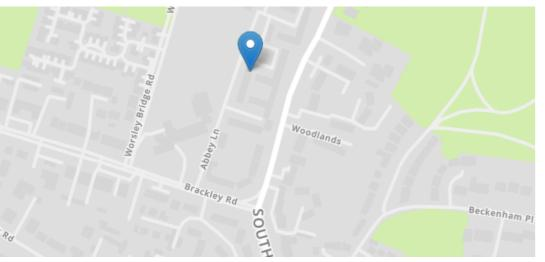
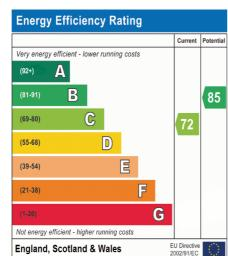
## Beckenham Office

- 102-104 High Street, Beckenham, BR3 1EB
- **200 8650 2000**
- beckenham@proctors.london

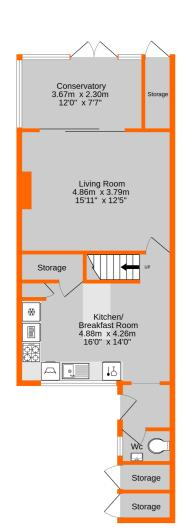


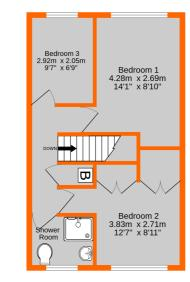




Ground Floor 57.5 sq.m. (619 sq.ft.) approx

1st Floor 39.2 sq.m. (422 sq.ft.) approx.





TOTAL FLOOR AREA: 96.7 sq.m. (1041 sq.ft.) approx.
Measurements are approximate. Not to scale. Illustrative purposes only
Made with Metropix ©2024

Disdaimer: All measurements are approximate. No equipment, circuits or fittings have been tested. These particulars are made without responsibility on the part of the Agents or Vendor, their accuracy is not guaranteed nor do they form part of any contract and no warranty is given.

Referral Fees: The businesses trading as Proctors recommend London and Country Mortgages (L&C) for fee free mortgage advice and may also recommend firms of Solicitors and Chartered Surveyors. It is your decision whether you choose to deal with them and, in making that decision, you should know that we receive referral fees from these companies. For Lettings we employ a Referencing Company and can receive rebates against their charges if tenants or landlords take out various products.



## Beckenham Office

- 102-104 High Street, Beckenham, BR3 1EB
- **20** 020 8650 2000
- beckenham@proctors.london











Viewing by appointment with our Beckenham Office - 020 8650 2000

# 14 Abbey Lane, Beckenham, Kent BR3 1SB

# £550,000 Freehold

- Three bedroom house
- Conservatory
- Re-fitted kitchen/breakfast room
- Cloakroom

- Private garden
- Overlooks playing fields
- Re-modelled shower room
- Gas central heating and double glazing

102-104 High Street, Beckenham, BR3 1EB

**20** 020 8650 2000

beckenham@proctors.london





# 14 Abbey Lane, Beckenham, Kent BR3 1SB

Located opposite playing fields, this well presented chain free three bedroom modern terraced house occupies a quiet position along a no through road. Having been modernised over the years this well presented home has a remodelled cloakroom and the bathroom has been altered to a modern white shower room. The hall leads to a re-fitted kitchen/breakfast room. The full width living room opens onto a conservatory which in turn opens onto the private garden. Benefits include, sealed unit double glazed replacement uPVC windows, fitted carpets, laminated flooring and gas fired radiator heating

# Location

Abbey Lane is located approximately half-a-mile from both New Beckenham station (London Bridge/Waterloo/Charing Cross/Cannon Street and DLR connection at Lewisham) and Beckenham Junction (Victoria/Blackfriars) with tramlink to Croydon/Wimbledon. The High Street with its shopping, bars, restaurants, cinema and spa leisure cener is also within that distance, with an entrance to the beautiful Beckenham Place Park and lake en route. The area is well served by schools for all ages with Worsley Bridge Primary at the junction of Abbey Lane and Worsley Bridge Road









# **Ground Floor**

#### **Entrance**

glazed door to

## **Entrance Hall**

#### Cloakroom

window to front, toilet, washbasin inset to tiled surface with cupboards below, tiled floor

# Kitchen/Breakfast Room

4.88m x 4.26m (16' 0" x 14' 0") range of cupboards, drawers and wall cupboards, ample worktops, inset stainless steel, single bowl, single drainer, sink unit with mixer tap, coved cornice, plumbing and space for dishwasher and washing machine, inset 4 ring gas hob, extractor hood over, separate double oven, integrated fridge/freezer, door to under stairs cupboard ideal for storage, downlighters, tiled floor, window to front, staircase to first floor

# **Living Room**

4.86m x 3.79m (15' 11" x 12' 5") coved cornice, feature fireplace (not real) marble back and hearth, glazed triple sliding doors onto

# Conservatory

3.67m x 2.30m (12'0" x 7'7") uPVC framed sealed unit double glazed windows and double doors onto garden, tiled floor

# **First Floor**

# Landing

trap to loft, over stairs storage area, deep shelved airing cupboard houses wall mounted replaced Worcester combination gas boiler

# Bedroom 1

4.28m x 2.69m (14' 1" x 8' 10") window to front, coved cornice, range of wardrobes along one wall

# Bedroom 2

3.83m x 2.71m (12'7" x 8'11") window to rear, coved cornice





# Bedroom 3

2.92m x 2.05m (9' 7" x 6' 9") window to rear, coved cornice

# **Shower Room**

former bathroom, re-modelled white suite, glazed shower, fully tiled, vanity unit, washbasin with mixer tap inset with cupboard below, toilet, window to front, downlights, tiled floor, chrome ladder style radiator

# Outside

# To the Front

area of front garden, paved, brick and fenced to boundaries, open aspect over sports fields to front, two built-in storage cupboards housing gas and electric meters

# Parking

off street parking to the front

# **Rear Garden**

paved, rear pedestrian gate, semi detached brick shed

## **Council Tax**

Band D

www.proctors.london