







Balfour Road, ILFORD

Guide Price £850,000 - £875,000. Payne & Co are pleased to offer for sale, this delightful double fronted terraced property located in the heart of the sought-after Commonwealth Estate. This home possesses an impressive six bedrooms, making it an ideal choice for larger families or investors looking for a sizeable property. There are three bathrooms within the home, catering to the needs of a busy household. The property also features three reception rooms, providing ample space for relaxation and entertainment. The extended kitchen diner is perfectly positioned to serve the needs of the entire household. Its significant number of rooms and prime location make it a standout choice. This property is a must see for those who value space, location, and the potential for making this house a dream home. The property is conveniently located to local schools, Valentines Park, Balfour Road Mosque, and Ilford Station with its Elizabeth line. Don't miss out on this excellent opportunity, book a viewing today.

Guide Price £850,000

- DOUBLE FRONTED HOUSE
- SIX BEDROOMS
- OFF STREET PARKING
- FREEHOLD
- COUNCIL TAX BAND E
- EPC D









GROUND FLOOR

ENTRANCE

Via storm porch to hallway.

HALLWAY

Access to cellar, stairs to first floor.

RECEPTION ONE

Double glazed bay window to front, feature fireplace.



RECEPTION TWO

Two double glazed windows to front, radiator.



RECEPTION THREE

Double doors to reception one.



KITCHEN DINER

Double glazed window to rear, tiled floor, range of base and eye level units incorporating, sink and drainer, plumbing for washing machine, gas cooker point, space for American style fridge freezer, sliding patio doors to rear garden.





GROUND FLOOR SHOWER/WC

Low flush WC, pedestal wash basin, walk-in shower.



FIRST FLOOR

LANDING

Stairs to second floor.

BEDROOM ONE

Two double glazed windows to front, radiator.



BEDROOM TWO

Double glazed bay window to front, radiator.

BEDROOM THREE


Double glazed window to rear, radiator.

BEDROOM FOUR

Double glazed window to rear, radiator.

FIRST FLOOR BATHROOM/WC

Double glazed window to rear, low flush WC, pedestal wash basin, panelled bath.



SECOND FLOOR

BEDROOM FIVE

Double glazed window to rear, skylight window.



BEDROOM SIX

Skylight window.



SECOND FLOOR SHOWER/WC

Frosted double glazed window to rear, low flush WC, pedestal wash basin, walk-in corner shower unit.



EXTERIOR

FRONT GARDEN

Providing off street parking.

REAR GARDEN

Approximately 40', brick built shed.

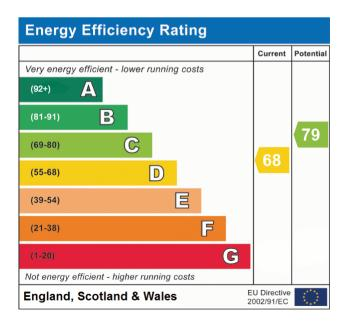




AGENTS NOTE

As part of the service we offer, we may recommend ancillary services to you which we believe may help you with your property transaction. We wish to make you aware, that should you decide to use these services, we will receive a referral fee. For full and detailed information please visit 'terms and conditions' on our website.

EPC



What's Next?

If you would like to view or make an offer please contact Payne & Co on 020 8518 3000

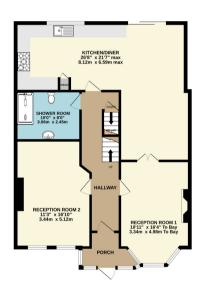
Disclaimer

Consumer Protection from Unfair Trading Regulations 2008 and the Business Protection from Misleading Marketing Regulations 2008:

Every effort has been made to ensure that consumers and or businesses are treated fairly and provided with accurate material information as required by law. It must be noted however that the agent has not tested any apparatus, equipment, fixture, fittings or services and does not verify they are in working order, fit for their purpose, or within the ownership of the seller or landlord, therefore the buyer or tenant must assume the information given is incorrect. Neither has the agent checked the legal documentation to verify the legal status of the property. A buyer or tenant must assume information is incorrect until it has been verified by their own solicitors or other advisers. Nothing concerning the type of construction, condition of the structure or its surroundings is to be implied from any image of the property.

080080 R.008 987 sq.h. (91.7 sq.m.) approx.









2ND FLOOR 473 Sq.ft. (43.5 Sq.m.) approx.



TOTAL FLOOR AREA: 2259 sq.ft. (209.9 sq.m.) approx.

