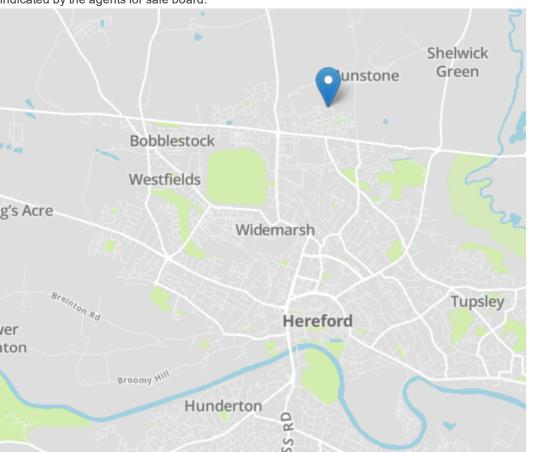






DIRECTIONS

From central Hereford proceed along Edgar Street and at the roundabout bear left into Newtown Road. At the mini roundabout take the second exit onto Holmer Road and at the next roundabout, by The Starting Gate, take the third exit onto Roman Road and continue to the traffic lights. At the traffic lights turn left into Green Wilding Road. Follow the road round to the left hand side and continue until you arrive into Moorcroft lane. Property will be found on the right hand side, as indicated by the agents for sale board.



GENERAL INFORMATION

Tenure Freehold Services All Mains Services Outgoings Viewing By appointment through the Agents: Hereford Office 8 King Street Hereford, HR4 9BW T: 01432 343477 E: hereford@shandw.co.uk

Ledbury Office 14 The Homend Ledbury, HR8 1BT T: 01531 631177 E: ledbury@shandw.co.uk

www.stookehillandwalshe.co.uk

Offers

As part of the Estate Agency Act 1979, we have a legal obligation to financially qualify every offer before it is conveyed to the vendors.

N.B. Appliances listed in these details have not been tested by the Agents. Any prospective purchasers should satisfy themselves that they are, in fact, in working order.

Opening Hours

MON - THUR 9.00 am - 5.30 pm FRI 9.00 am - 5.00 pm SAT (Remotely) 9.00 am - 12:30 pm

MISREPRESENTATION ACT 1967 Stooke, Hill + Walshe for themselves and the Vendor of this property whose agents they are,

give notice that: (1) These particulars do not constitute nor

constitute any part of, an offer or a contract. (2) All statements

contained in these particulars as to this property are made without responsibility on the part of Stooke, Hill + Walshe or the vendor. (3) None of the statements contained in these particulars as to the

property is to be relied on as a statement or representation of the fact. (4) Any intending purchaser must satisfy himself by inspection of otherwise as to the correctness of each of the statements in these

particulars. (5) The vendor does not make or give, and neither

Stooke, Hill + Walshe nor any person in their employment has the authority to make or give, any representation of warranty, whatever

in relation to this property.

21 Moorcroft Lane Hereford HR1 1FA

£240,000





• End Of Terrace • Spacious accommodation • Countryside views • Off road parking • Fantastic First Time Buying Opportunity

Hereford 01432 343477



Ledbury 01531 631177



Ground Floor Entrance Hall

4.80m x 2.10m including stairway (15' 9" x 6'11" including stairway)

with door to large under stairs storage cupboard, radiator, power points, central heating thermostat.

Door to:

Downstairs W/C

2.50m x 1.10m (8' 2" x 3' 7") low flush W.C., wash hand basin with tiled splash back, part tiled surround, radiator and laminate flooring. Door from Entrance Hall to:

Kitchen

2.40m x 3.20m (7' 10" x 10' 6")

with a range of matching high gloss wall and base units with laminate working surface over, 4 ring Bosch integrated gas hob with extractor canopy above and splash back, Bosch integrated oven, space and plumbing for both dishwasher and washing machine, 1.5 bowl stainless steel sink unit with drainer and mixer tap, uPVC double glazed window

front, space for fridge/freezer, inset ceiling downlighters and laminate flooring.

Lounge

3.80m x 4.70m (12' 6" x 15' 5") uPVC double glazed double doors onto the rear garden, uPVC window overlooking the rear garden, radiators, telephone point, power points and T.V. aerial point.

First Floor

Landing

2.10m x 2.00m (6' 11" x 6' 7") With Loft access hatch

Bedroom One

3.10m x 4.60m (10' 2" x 15' 1") With built-in cupboard housing the Potterton gas fired central heating boiler, two uPVC double glazed windows overlooking the front of the property, radiator, central heating thermostat and power points.

Bedroom Two

2.80m x 4.70m (9' 2" x 15' 5") Two uPVC double glazed windows to rear, T.V. aerial point, radiator and power points.

Bathroom

2.40m x 2.00m (7' 10" x 6' 7") paneled bath with shower above, part tiled surround, low flush W.C., wash hand basin, wall mounted mirrored unit, ladder style radiator, laminate flooring.

Outside

With an outlook over the countryside and beyond. Patio area providing ideal outdoor seating leading to lawned area, enclosed by fencing.

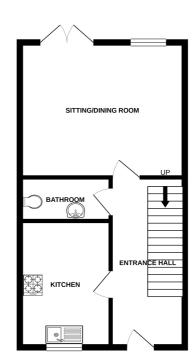
Side access leads to the front of the property.

Parking

To the front, the property benefits from one allocated parking space and two communal parking spaces (shared between 3 properties).

Like the property?

Just call into the office or give us a call on 01432 343477, and we will be delighted to arrange an appointment for you to view the property and answer any questions you have.

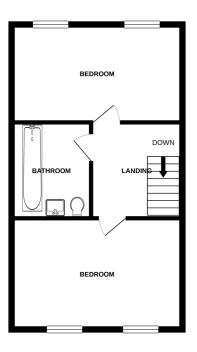


GROUND FLOOF





1ST FLOOR







At a glance... And there's more...

Want to know more? Call us on Hereford 01432 343477