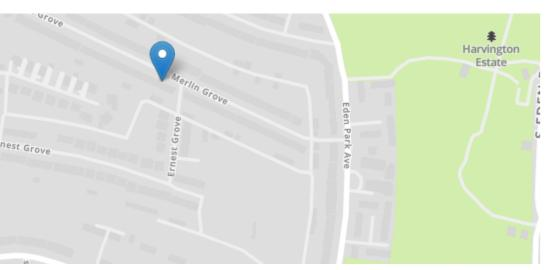
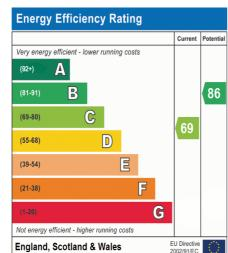
# Beckenham Office

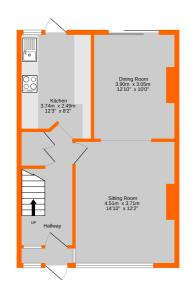
- 102-104 High Street, Beckenham, BR3 1EB
- **200 8650 2000**
- o beckenham@proctors.london

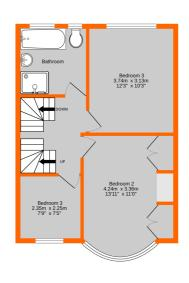






round Floor





nd Floor



TOTAL FLOOR AREA: 123.8 sq.m. (1333 sq.ft.) approx Measurements are approximate. Not to scale. Illustrative purposes only Made with Metropix ©2024



Disdaimer: All measurements are approximate. No equipment, circuits or fittings have been tested. These particulars are made without responsibility on the part of the Agents or Vendor, their accuracy is not guaranteed nor do they form part of any contract and no warranty is given.

Referral Face: The businesses trading as Proctors recommend London and Country Mortgages (18C) for fee free mortgage advice and may also recommend from of Solicity.

Referral Fees: The businesses trading as Proctors recommend London and Country Mortgages (L&C) for fee free mortgage advice and may also recommend firms of Solicitors and Chartered Surveyors. It is your decision whether you choose to deal with them and, in making that decision, you should know that we receive referral fees from these companies. For Lettings we employ a Referencing Company and can receive rebates against their charges if tenants or landlords take out various products.



# Beckenham Office

- 102-104 High Street, Beckenham, BR3 1EB
- **20** 020 8650 2000
- o beckenham@proctors.london











Viewing by appointment with our Beckenham Office - 020 8650 2000

# 72 Merlin Grove, Beckenham, Kent BR3 3HU Offers in Excess of £700,000 Freehold

- 1930s extended house
- Four bedrooms
- Two bath/shower rooms
- Fitted kitchen

- Gas central heating and double glazing
- Brick built garden room
- Off street parking
- Desired, quiet location

102-104 High Street, Beckenham, BR3 1EB

**20** 020 8650 2000

6 beckenham@proctors.london





# **PROCTORS**

# 72 Merlin Grove, Beckenham, Kent BR3 3HU

This spacious and extended family home, offering light and airy accommodation neutrally decorated throughout, occupies a quiet popular address close to parks, schools, local shops and station. Originally three bedrooms a loft conversion provides a fantastic fourth large bedroom with Juliet balcony and en-suite shower room. Besides the remaining three bedrooms is a re-modelled bathroom with separate shower to the first floor, to the ground floor is a through living room with distinct sitting, dining areas with open fireplace and glazed doors onto the garden. The kitchen is fitted and functional and there was a downstairs toilet under the stairs which could very easily be re-instated. Modern comforts include sealed unit double glazed replacement windows and gas central heating, the home retains character including original doors and stripped wooden floors together with off street parking for two cars to front, a blank canvas graveled south west facing rear garden with a fantastic purpose built brick detached garden room to the bottom providing endless possibilities with a timber deck to front

# Location

Merlin Grove is a popular tree lined residential road well located for Langley Park schools just 0.7 of a mile away. Eden Park Station with trains to Charing Cross with DLR connection at Lewisham for Canary Wharf is 0.5 of a mile away. The vibrant Beckenham High Street with its shops, restaurants and bars is a mile away and passes Harvington playing field and woodland en-route. David Lloyd Health Club and swimming pool is 0.4 of a mile away.











# **Ground Floor**

# **Enclosed Entrance Porch**

original entrance door with leaded light glazed panel and window to side to

stripped wooden floor, stairs to first floor, under stairs storage cupboard houses meters and fuse box

# **Under Stairs Former Cloakroom**

wall mounted wash basin, could easily be reinstated

# **Through Living Room**

8.43m (27' 8") overall length - stripped wooden floors, great light and bright entertaining space, good for family day to day living

SITTING ROOM - 4.51m x 3.71m (14'10" x 12'2") - bay windows to front, gas real flame open fire with wooden surround, marble hearth

DINING ROOM - 3.90m x 3.05m (12'10" x 10'0") glazed sliding doors onto garden

# Kitchen

3.74m x 2.49m (12'3" x 8'2") fitted base cupboards and drawers, solid wood block worktops, under counter porcelain butler sink with mixer tap, inset 4 ring ceramic hob, oven under, plumbing and space for dishwasher, fridge/freezer space, window and glazed door to outside, partly tiled walls and risers,





# First Floor

# Landing

staircase to top floor

4.24m x 3.63m (13'11" x 11'11") bay to front, fitted double wardrobes to both chimney breasts recesses with storage cupboards over

# Bedroom 3

3.74m x 3.13m (12'3" x 10'3") window to rear, fireplace recess, downlighters

# Bedroom 4

2.35m x 2.25m (7'9" x 7'5") window to front

# Bathroom

white suite of double shower, panelled bath with mixer tap and hand spray, vanity unit with marble top and inset wash basin and mixer tap, storage and pelmet lights over mirror, partly tiled walls, tiled floor, two windows to rear, chrome heated towel rail

# **Top Floor**

# Landing

doorto

# Bedroom 1

6.08m x 5.19m (19'11" x 17'0") fabulous spacious loft conversion providing a main bedroom, dual aspect with four velux to front, glazed double doors with matching side window to a french balcony, downlighters, access to eves storage, door to





# **En-Suite Shower Room**

spacious walk-in fully tiled double shower with rain head shower and separate hand spray, glazed screen to front, wall mounted wash basin with mixer tap, toilet, window to rear, extractor fan, downlighters, wall mounted tubular chrome ladder style radiator/towel rail

# Outside

# To the Front

paved off street parking for two cars, bordered by shrub beds

# Rear Garden

70' virtually south facing, paved terrace, remainder gravelled with shrubs and trees, outside tap, to the bottom of the garden is a

BRICK BUILT GARDEN ROOM - 16'0" x 15'7" (4.88m x 4.75m) - range of storage cupboards, carpeted, downlighters, glazed double doors and windows to front, outside POWER POINT, side access and gate to rear residents only access, decked terrace with sleeper steps

# **Council Tax**

Band E