



Hall Drive

Harefield, Greater London, UB9 6LA



£495,000 Freehold

With a good size rear garden, a semi detached bungalow located in one of Harefield's most sought after roads. The property has been refurbished and modernised and the accommodation comprises of an entrance hall, lounge, kitchen, three bedrooms and a bathroom. Further features include gas central heating, double glazing, off street parking and a detached garage. This lovely property is situated within a short level walk of the village centre and is offered to the market with NO UPPER CHAIN. An internal inspection is highly recommended.

Entrance Hall

Modern UPVC front door with opaque double glazed glass insets. Access to loft space. Airing cupboard with lagged cylinder and slatted shelving. Cupboard housing gas and electric meters. Radiator.

Lounge

16' 7" max x 12' 2" max (5.05m x 3.71m) Feature tiled fireplace. Radiator. Double glazed window over looking rear aspect. Door to:

Kitchen

13' 7" x 7' 8" (4.14m x 2.34m) Well fitted with modern wall and base units. Work surfaces with splash backs. Sink unit with mixer tap. "Bosch" four ring electric hob and oven under. Built in fridge/ freezer. Fitted washing machine. Wall mounted central heating boiler. Radiator. Double glazed window over looking side aspect. Door with opaque glass inset to:

Conservatory

8' 5" x 4' 3" (2.57m x 1.30m) Majority tiled with opaque double glazed windows over looking rear aspect. UPVC casement door with double glazed opaque glass insets leading to rear garden.

Bedroom1

13' 7" x 9' 11" (4.14m x 3.02m) Radiator. Double glazed window over looking front aspect.

Bedroom 2

10' 1" max x 9' 11" max (3.07m x 3.02m) "L" shaped. Radiator. Double glazed window over looking front aspect.

Bedroom 3

10' 0" x 7' 1" (3.05m x 2.16m) Radiator. Double glazed window over looking side aspect.

Bathroom

Partly tiled with a modern white suite incorporating bath with mixer tap and wall mounted shower unit, w.c and wash hand basin with mixer tap and cupboard unit under. Heated towel rail. Tiled floor. Opaque double glazed window over looking side aspect.

Outside

Detached Garage

16' 5" x 7' 3" (5.00m x 2.21m) With up and over door. Two windows over looking side aspect. Pedestrian rear door. with clear glass inset.

Front Garden


Area laid to lawn with dwarf brick boundary wall. Driveway providing off street parking. Wall light point. Pedestrian pathway leading to front door.

Rear Garden

Circa 90' in length, mainly laid to lawn with wooden fence boundaries. Paved patio area. Wooden garden shed.
Outside tap point. Pedestrian side access.









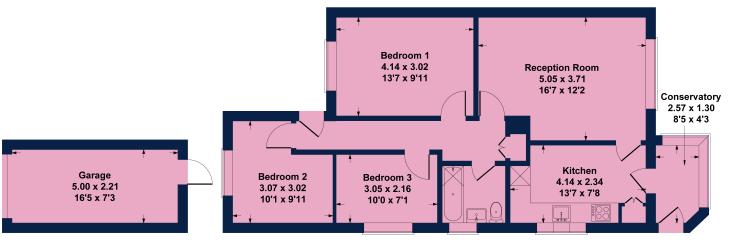




5 Hall Drive

Approximate Gross Internal Area
Ground Floor = 71.1 sq m / 766 sq ft
Garage = 10.8 sq m / 117 sq ft
Total = 81.9 sq m / 883 sq ft





Garage (Not Shown in Actual Location/Orientation)

Ground Floor

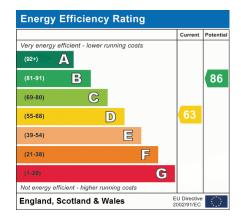
Not to Scale. Produced by The Plan Portal 2024 For Illustrative Purposes Only.





Important Notice: Rodgers Estate Agents give notice that their solicitors and any joint agents give notice that:

- 1. They are not authorised to make or give any representations or warranties in relation to the property either here or elsewhere, either on their own behalf or on behalf of their client or otherwise. They assume no responsibility for any statement that may be made in these particulars. These particulars do not form any part of any offer or contract and must not be relied upon as statements or representation of fact.
- 2. Any areas, measurements or distances are approximate. The text, photographs and plans are for guidance only and are not necessarily comprehensive. It should not be assumed that the property has all necessary planning, building regulation or other consents and Rodgers Estate Agents have not tested any appliances, equipment or facilities. Purchasers must satisfy themselves by inspection or otherwise.



30 Market Place Chalfont St Peter Buckinghamshire SL9 9DU

csp@rodgersestates.com

5 Park Lane Harefield Middlesex UB9 6BJ

harefield@rodgersestates.com